





http://dx.doi.org/10.11646/phytotaxa.273.4.3

# *Brasilianthus* (Melastomataceae), a new monotypic genus endemic to ironstone outcrops in the Brazilian Amazon

FRANK ALMEDA<sup>1</sup>, FABIÁN A. MICHELANGELI<sup>2</sup> & PEDRO L. VIANA<sup>3</sup>

<sup>1</sup>Institute for Biodiversity Science and Sustainability, Department of Botany, California Academy of Sciences, 55 Music Concourse Drive, San Francisco, CA 94118, USA. E-mail: falmeda@calacademy.org <sup>2</sup>Institute of Systematic Botany, The New York Botanical Garden, Bronx, New York 10458, USA. E-mail: fabian@nybg.org <sup>3</sup>Museu Paraense Emílio Goeldi. Avenida Magalhães Barata, 376, São Braz, Belém – PA, 66040-170, Brazil.

E-mail: pedroviana@museu-goeldi.br

# Abstract

A new monotypic genus, *Brasilianthus carajensis*, is described from Carajás Mineral Province where it is restricted to *campo rupestre* vegetation on ironstone outcrops (*canga*) that form island-like lenses nestled in the Amazon rainforest of southeastern Pará, Brazil. Among neotropical capsular-fruited Melastomataceae, *Brasilianthus* is distinguished by a unique combination of characters: annual habit; haplostemonous, 4-merous flowers; tubulose-subcylindric hypanthia with erect, narrowly obovate deciduous calyx lobes that are widest distally and well-spaced basally; short cupulate-campanulate anthers with a wide truncate apical pore; biaristate ventral staminal appendages; 4-locular ovary with an apex crowned by four persistent ± deltoid appendages; absence of placental intrusions in mature capsules; and subcochleate seeds with a costate testa. These morphological characters are congruent with DNA sequence data that show *Brasilianthus* nested within the *Marcetia* alliance of the tribe Melastomeae where it is sister to *Nepsera aquatica*. These two genera are in turn sister to *Ernestia pullei* and *Appendicularia thymifolia*. A comprehensive description of *Brasilianthus* is presented together with diagnostic illustrations, images of plants in the wild, a distribution map, SEM images of seeds, a geospatial conservation assessment based on IUCN criteria, and comparisons with generic relatives in the *Marcetia* alliance.

Key words: haplostemony, Marcetia alliance, phylogeny, Serra dos Carajás, canga

## Resumo

Um novo gênero monotípico, *Brasilianthus carajensis*, é descrito da Província Mineral de Carajás, onde é restrito à vegetação de campo rupestre sobre afloramentos ferruginosos (canga), que formam ilhas rupestres na floresta amazônica no sudeste do estado do Pará, Brasil. Entre as espécies de Melastomataceae neotropicais com frutos capsulares, *Brasilianthus* distinguese por uma combinação única de caracteres: hábito anual; flores tetrâmeras haplostêmones; hipanto tubuloso e subcilíndrico com lobos do cálice eretos, decíduos, estreitamente obovais, com a parte distal mais larga e base claramente espassada; anteras curtas, cupulado-campanuladas com um amplo poro apical truncado; apêndices ventrais estaminais biaristados; ovário tetralocular, com um ápice coroado por quatro apêndices ± deltóides persistentes; ausência de intrusões da placenta em cápsulas maduras; e sementes subcocleadas com testa costada. Estas características morfológicas são congruentes com os dados de sequência de DNA que mostram *Brasilianthus* inseridos na aliança *Marcetia* da tribo Melastomeae, onde é grupo irmão de *Nepsera aquatica*. Estes dois gêneros são, por sua vez, grupo irmão de *Ernestia pullei e Appendicularia thymifolia*. Uma descrição completa de *Brasilianthus* é apresentada, assim como ilustrações diagnósticas, imagens das plantas no habitat, micrografia eletrônica de varredura de sementes, uma avaliação do estado de conservação com base em critérios da IUCN, e comparações com gêneros relacionados na aliança *Marcetia*.

Palavras chave: haplostêmone, aliança Marcetia, filogenia, Serra dos Carajás, canga

## Introduction

Melastomataceae, one of the 10 largest and most diverse families of flowering plants, is pantropical with over 65% of described species restricted to the western hemisphere. The melastomes constitute one of the five largest families of

angiosperms in Brazil. With 1,367 species, 894 (65.4 %) of which are endemic, Brazil is a stand-out for melastome diversity and endemism in the neotropics (BFG 2015). Many new species and even new genera of Melastomataceae continue to be described from this biodiversity-rich nation (Goldenberg & Amorim 2006; BFG 2015; Goldenberg *et al.* 2015). The factors that have contributed to Brazil's high biodiversity are many. Extremes of topography and climate have interacted to produce varied landscapes and a complex mosaic of vegetation zones and habitats. Brazil's size, orogenic history, climatic fluctuations, and long history as part of an island continent have also figured prominently in promoting this diversity. For plants, at least, edaphic factors (abiotic influences relating to the physical or chemical composition of the soil) have also been a driving force in the adaptive differentiation of species and in the structure and composition of plant communities (Rajakaruna 2004; Nunes *et al.* 2015).

Globally, metal-rich environments typically harbor floras characterized by high percentages of geographically restricted species (Silveira *et al.* 2015). Plants that grow on ironstone outcrops, in particular, are subjected to a number of stressful environmental factors. These outcrops are compact, hard substrates with shallow and patchy soils that are nutrient poor and highly acidic, and have a low water content. High UV exposure, daily thermal variations, and high levels of heavy metals present additional stress factors for plants of ironstone outcrops (Jacobi *et al.* 2007; Porto & Silva 1989; Giulietti *et al.* 1997; Vincent & Meguro 2008). These stress factors appear to have been important in the origin and limited distribution of the species proposed here.

The unusual capsular-fruited species of Melastomataceae described here was first collected over 45 years ago. It was recollected in the Serra dos Carajás in Pará, Brazil, in the course of an environmental impact study of this mountain range (Golder Associates Brasil 2010) and more recently during the ongoing Rupestral flora project focused on the cangas of the Serra dos Carajás by Museu Paraense Emílio Goeldi and the Instituto Tecnológico Vale. The more complete recent collections confirm the distinctiveness of this species based on a unique combination of morphological characters that include an annual habit; haplostemonous, 4-merous flowers; erect, obovate calyx lobes that are widest distally and constricted basally; short cupulate-campanulate anthers with a wide truncate apical pore; biaristate ventral staminal appendages; and subcochleate seeds with a costate testa. In addition to morphological features, we used DNA sequence data to evaluate the taxonomic status and phylogenetic placement of this enigmatic species. These data clearly dictate placement of this species in the informal grouping that has recently been referred to as the *Marcetia* Candolle (1828: 124) alliance of the tribe Melastomeae (Michelangeli et al. 2013; Rocha et al. 2016). However, it cannot be assigned to any of the 12 currently recognized genera in that grouping (Rocha et al. 2016). Given its distinctive assemblage of diagnostic characters and phylogenetic position within the Marcetia alliance we here propose a new monotypic genus, Brasilianthus carajensis, that is known only from the Carajás Mineral Province in the southern portion of Pará state, Brazil, where it is restricted to *campo rupestre* vegetation on ironstone outcrops (referred to locally as *canga*) that form island-like lenses nestled within the Amazon rainforest.

## **Materials and Methods**

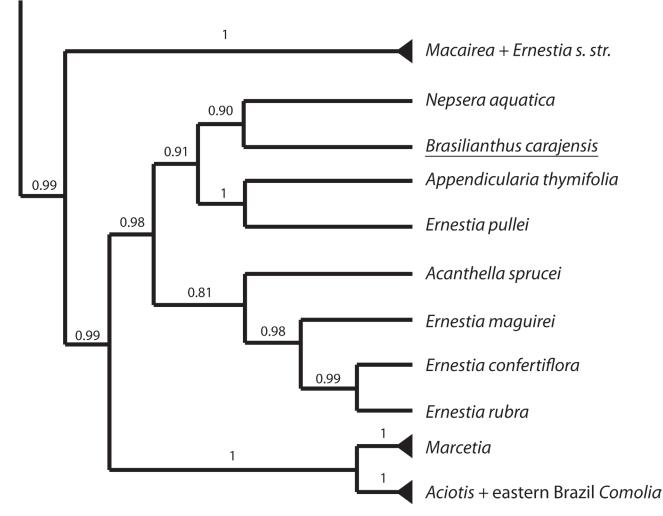
In order to ascertain the phylogenetic position of *Brasilianthus*, DNA was extracted from one silica-preserved collection and two herbarium specimens using the Quiagen DNAEasy kit (Valencia, CA), following manufacturer protocols, with the modifications outlined by Martin *et al.* (2008) to provide higher quality DNA for amplification and sequencing in the Melastomataceae. Initially, in order to confirm the phylogenetic position within the *Marcetia* alliance, portions of the *rbcL*, *ndhF* and *rpl16* plastid loci were sequenced for all three accessions using the same primers and protocols outlined by Goldenberg *et al.* (2015). Since all three accessions yielded identical sequences for each of the three loci, one of them was included in the same concatenated matrix from Goldenberg *et al.* (2015) and analyzed under the same conditions outlined in that study. Because the level of variation and number of taxa available in Genbank for these three regions is not enough to ascertain the position of *Brasilianthus* within the *Marcetia* alliance, the nrITS region was amplified following protocols and primers outlined in Michelangeli *et al.* (2013) and Rocha *et al.* (2016). Two of the three accessions were successfully amplified and both yielded identical sequences. One of these nrITS sequences was included in the same concatenated matrix of the Rocha *et al.* (2016) analysis of the *Marcetia* clade. Phylogenetic analyses were run under maximum parsimony and Bayesian inference with identical conditions to those outlined in the Rocha *et al.* (2016) study. Voucher information and GenBank accession data included in this study are listed in Appendix I.

For scanning electron microscope (SEM) studies, seed samples were selected at random from good fruiting specimens and attached to aluminum specimen stubs using electroconductive tape. Seed samples were sputter-coated at

CAS with a mixture of gold-palladium and observed with a Zeiss/LEO 1450VP SEM (LEO, Cambridge, UK: Carl Zeiss SMT, Peabody, Massachusetts, USA), or sputter-coated with palladium at NY and studied with a JEOL-JSM 5410LV SEM (JEOL, Tokyo, Japan). For general macromorphological features and testa and individual cell characteristics of the seeds we adopted the terminology used by Ocampo & Almeda (2013) and references cited therein. Selected images were processed in Adobe Photoshop CS4 version 11.0 (Adobe Systems, San Jose, California, USA) to remove blemishes, background markings, and to enhance image quality. The conservation assessment was accomplished using guidelines for IUCN Red List Categories and Criteria (IUCN 2001, 2016). Based on georeferenced data from available collections, the online resource GeoCAT (Bachman *et al.* 2011) was used to calculate extent of occurrence (EOO) and area of occupancy (AOO) based on a user-defined cell of 2 km.

# Results

Both maximum parsimony (not shown) and Bayesian inference analyses clearly show *Brasilianthus* nested within the *Marcetia* clade as sister to *Nepsera aquatica* Aublet (1775: 430) Naudin (1850: 28), and these two species sister to *Ernestia pullei* Gleason (1935: 203) and *Appendicularia thymifolia* Candolle (1828: 114). This small clade is in turn sister to *Acanthella sprucei* Hooker f. in Hooker (1867: 748) and three species currently placed in *Ernestia* [*E. confertiflora* Wurdack (1971: 115), *E. maguirei* Wurdack in Maguire, Wurdack & Collaborators (1964: 136), and *E. rubra* Pulle (1909: 281)] (Figure 1).



other members of the Marcetia alliance

**FIGURE 1.** Detail of Bayesian inference phylogenetic analysis based on nuclear (nrITS, nrETS) and plastid (accD-psal, trnS-trnG, atpHatpF) sequence data of the *Marcetia* alliance showing the position of *Brasilianthus carajensis*. Only the *Nepsera* clade is shown in detail. For the remaining phylogeny see Rocha *et al.* (2016). Numbers above the branches represent posterior probabilities.

## **Taxonomic treatment**

## Brasilianthus carajensis, Almeda & Michelangeli, gen. et sp. nov. (Figures 2–3, 4 A–C)

- Distinguished by its annual habit; haplostemonous, 4-merous flowers; tubulose-subcylindric hypanthium with erect, narrowly obovate calyx lobes; short cupulate-campanulate anthers with a wide apical pore; biaristate ventral staminal appendages; ovary apex crowned with four persistent erect ± deltoid appendages; 4-locular ovary; absence of placental intrusions; and subcochleate seeds with a prominently costate testa.
- Type: Brazil. Pará: Canaã dos Carajás, FLONA de Carajás, Serra dos Carajás, Serra do Tarzan, 6°19'31"S, 50°06'01"W, 702 m, 1 May 2015, P.L. Viana, A. Gil, N.F.O. Mota, A.L. Ilkiu-Borges & C.S. Nunes 5720 (holotype: MG!; isotypes: BHCB!, CAS!, K!, NY!, RB!).

Delicate, wiry annual herbs 4–38 cm tall, mostly sparingly and openly branched distally. Cauline internodes commonly red like the petioles, hypanthia, and some older leaf blades, quadrangular and carinate to narrowly and obscurely winged at least distally, sparsely hirtellous with smooth spreading gland-tipped trichomes 0.2-0.3 mm long. Nodes with a distinct but inconspicuous interpetiolar line, glabrous or with a few gland-tipped trichomes like those on the internodes. Leaves opposite, isomorphic in size and shape in each pair. Basal leaves early deciduous and typically not present on flowering or fruiting plants. Cauline leaves membranaceous to somewhat fleshy when fresh; petioles 1-2.5mm long, sparingly beset with spreading gland-tipped trichomes 0.1–0.2 mm long; blades green on both surfaces, widely spreading,  $4-20 \times 0.5-3.2$  mm, linear-oblong to narrowly oblanceolate, 1–3-nerved, apex obtuse to bluntly rounded, base acute to attenuate, mostly glabrous on both surfaces but sometimes beset with a few scattered glandtipped trichomes abaxially and small inconspicuous glandular trichomes mostly less than 0.5 mm long adaxially; the margins bluntly and distantly crenate to crenulate. Inflorescence a modified dichasium with widely spaced flowers that superficially appear solitary and terminal but also appearing lateral with the growth of axillary buds, the ultimate flowering branches elongating and becoming  $\pm$  monochasial or superficially appearing somewhat pseudospiciform in fruit; pedicel 1 mm long at anthesis, the subtending leaves somewhat reduced in size but otherwise like the principal leaves. Flowers 4-merous and haplostemonous. Hypanthium (at anthesis)  $3-4 \times 1-1.5$  mm, tubulose-subcylindric to narrowly obovoid, 8-ribbed, mostly glabrous and appearing alveolate when fresh but drying smooth and thinly papery. Calvx lobes 4, erect, 1.75–2.8 mm long, 0.5–0.75 mm wide distally at the widest point, narrowly obovate, glabrous on both surfaces, crenulate distally, commonly red at the constricted base, green and  $\pm$  foliaceous distally, deciduous (sometimes tardily so) on mature hypanthia, spaced 0.5 mm apart on the torus at the distal end of the hypanthium at anthesis; calyx tube obsolete. Petals  $1.9-2.9 \times 0.9-2(-2.5)$  mm, obovate, lilac sometimes fading to a pale lilac or almost white, widely spreading at anthesis, glabrous throughout, entire and eciliate. Stamens 4 (these antesepalous), isomorphic; filaments 1.75-2 mm long,  $\pm$  compressed, glabrous, lavender or lilac, declined to one side of the flower opposing the style; anthers  $0.5 \times 0.5$  mm, purple, cupulate-campanulate, the wide  $\pm$  truncate apical pore 0.5 mm across; connective not conspicuously thickened dorsally but prolonged 0.75 mm into an ivory-colored pedoconnective below the thecae, the pedoconnective geniculate with the filament insertion and modified at its juncture with the filament into an erect or incurved biaristate ventral appendage 1-1.5 mm long that is ivory-colored along the dilated base but lavender on the subulate distal lobes; staminodia absent. Ovary (at anthesis) superior, narrowly obovoid. Style 2–2.5 mm long, declined to one side of the flower opposing the stamens, lavender to mauve, stigma capitate and white when fresh but appearing capitellate when dry. Pedicels lengthening to 1.75–2 mm on fruiting hypanthia, glabrous. Mature hypanthia narrowly tubulose-subcylindric to narrowly campanulate,  $5-6 \times 2$  mm, thin, papery, rupturing irregularly and flaking away with age. Mature loculicidal capsules  $5-6 \times 1.5-2$  mm, 4-locular, prominent placental intrusions lacking (the seeds stacked in two vertical columns per locule), glabrous throughout and crowned with four persistent (but sometimes inconspicuous) erect  $\pm$  deltoid appendages 0.5–0.75 mm long and 0.5–0.75 mm wide at the base that are apically acute to bluntly rounded. Seeds subcochleate and prominently costate on the chalazal side, beige to pale brown, 0.49–0.79 mm long and 0.43–0.54 mm high; lateral symmetrical plane elliptic, the highest point toward the chalazal side; antiraphal symmetrical plane elliptic. Raphal zone circular to widely obovate, ca. 50% of the length of the seed. Multicellular sculpture a pattern of longitudinal ridges on both the lateral and antiraphal sides. Cells arranged in an aligned pattern. Individual cells elongated, anticlinal boundaries raised and straight; periclinal walls flat and lacking microrelief. Cells in the areas between the ridges differing in having boundaries with a few clavate appendages or sometimes the boundaries not evident.

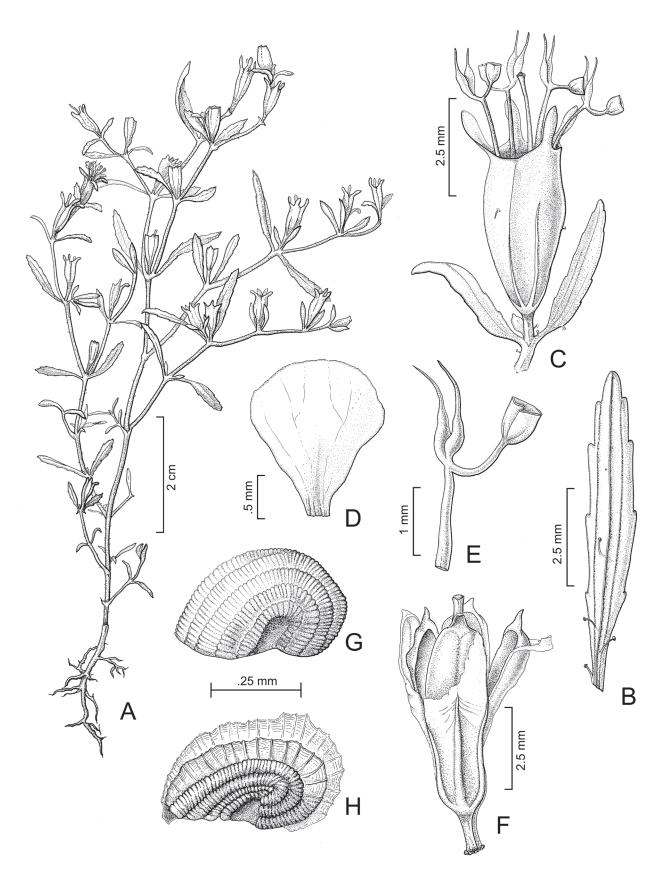




FIGURE 2. *Brasilianthus carajensis*. A. Habit. B. Cauline leaf (abaxial surface). C. Flower (at anthesis) with subtending leaves. D. Petal. E. Stamen (profile view). F. Dehisced loculicidal capsule showing crown of four deltoid appendages and irregularly rupturing hypanthium. G–H. Seeds. (A–E, G–H drawn from *Silva et al. 1760*, US; F drawn from *Sperling et al. 5619*, US).



**FIGURE 3.** Images of *Brasilianthus carajensis*. **A.** *Brasilianthus carajensis* on canga substrate. **B.** Habit of mature unpigmented plant. **C.** Habit of mature pigmented plant. **D.** Flowers with pale, nearly white, petals. **E.** Flower (at anthesis) with typical lilac/lavender petals. **F.** Habit showing foliar posture and shape. **G.** Profile view of flower (at anthesis) showing posture of stamens, appendages, style, and stigma. **H.** Mature hypanthium showing alveolate surface (when fresh) and erect calyx lobes with constricted base. **I.** Flower (profile view) with subtending leaves. All photographs by P.L.Viana.

**Phenology:**—Collected in flower and fruit from December through May. This is largely coincident with the rainy season in this part of the eastern Amazon which extends from December to April (Piló *et al.* 2015).

**Distribution and habitat:**—A majority of the 44 collections of *Brasilianthus* are from the easternmost region of the Serra dos Carajás (Figure 5). This serra of pre-Cretaceous age is enclosed by the Araguaia and Itacaiúnas rivers. It is located about 540 km south of Belém in southeastern Pará, Brazil, and has an elevational range of 300 to 800 m (Soubies *et al.* 1991; Silva 1993; Cleef & Silva 1994; Piló *et al.* 2015). On the Serra dos Carajás, this species can be locally common on the ferruginous ironstone upland ridges that are covered with iron breccia generically known as *canga* (Piló *et al.* 2015). The word *canga* describes the open, rocky habitats with a savanna vegetation cover on iron ore outcrops that are nestled within the more widespread rainforest that covers much of the Carajás mountain range. *Brasilianthus* appears to grow only in these non-forest vegetation habitat islands that have been variously described as *canga* vegetation, banded ironstone formations (BIF), ferruginous shrubby or herbaceous *campo rupestre*, and even mettalophile savanna (Nunes *et al.* 2015). Virtually all of the known collections come from habitats described as *vegetação rupestre*, *campo graminoso* on *canga*, and lake margins in *canga*. At the beginning of the rainy season it is often first noted along margins of lakes that dot this landscape at 580–760 m elevation.



**FIGURE 4.** Scanning electron micrographs of seeds of *Brasilianthus, Appendicularia, Nepsera*, and *Ernestia*. **A.** *Brasilianthus carajensis* (*Viana et al. 5261*, NY). **B, C.** *Brasilianthus carajensis* (*Rosa et al. 4607*, US). **A.** profile view. **B.** view of raphal zone. **C.** costate ridges and testa. **D, G**. *Appendicularia thymifolia* (*Cremers & Hoff 10740*, CAS). **D.** profile view. **G.** enlarged portion of testa. **E.** profile view of *Ernestia rubra* (*Maguire 54197*, NY). **H.** profile view of *Ernestia confertiflora* (*Pires 50980*, NY). **F, I.** *Nepsera aquatica* (*Wilbur & Moore 70136*, CAS). **F.** profile view. **I.** enlarged portion of testa. Scale bars:  $A = 10 \mu m$ ,  $B = 20 \mu m$ ,  $C = 10 \mu m$ ,  $D = 10 \mu m$ ,  $E = 10 \mu m$ ,  $F = 20 \mu m$ ,  $G = 10 \mu m$ ,  $I = 100 \mu m$ .

An initial inventory of the vertebrate fauna of the Carajás National Forest has recently been completed and a plan for environmental diversity conservation has been proposed that addresses the search for compatibility between mineral exploration and biodiversity conservation (Martins *et al.* 2012). Information on the ecology and natural history

of many vertebrate groups is still needed to adequately evaluate their conservation status. The flora of the forest and the *canga* uplands is diverse but it is imperfectly known and still being explored. The *canga* habitats, in particular, represent a unique isolated ecosystem in the Amazon and in Minas Gerais, Brazil, with high biodiversity and notable endemism (Jacobi *et al.* 2007; Vincent & Meguro 2008; Golder Associates Brasil 2010; Oliveira *et al.* 2014; Skirycz *et al.* 2014; Piló *et al.* 2015; Salas *et al.* 2015).

**Conservation status**:—The distribution of *Brasilianthus carajensis* appears to be centered in the easternmost section of the Serra dos Carajás with two outlying populations in mountains somewhat west of this serra (Figure 5). On the Serra dos Carajás, *Brasilianthus* occurs within the limits of a conservation area called the FLONA de Carajás (Carajás National Forest) that was established in early 1998 (Figure 5). The Forest covers 411,949 ha of protected area (Piló *et al.* 2015) but it allows certain types of usage, including mining activities. The open cast mining activities in the region present a major threat to its biodiversity because the iron ore deposits of the Serra are considered to be the largest in the world (Martins *et al.* 2012; Piló *et al.* 2015). Because only 3% of the over 400,000+ ha protected zone is covered by the *canga* habitat, urgent conservation management measures are needed to protect the high alpha and beta diversity of these extraordinary habitat islands (Nunes *et al.* 2015; Piló *et al.* 2015). The few known collection localities for *Brasilianthus* outside of the FLONA de Carajás currently have no protected status. The extent of occurrence (EOO) for *B. carajensis* is 7,210.048 km<sup>2</sup> and the area of occupancy (AOO) is 112 km<sup>2</sup>. Using IUCN guidelines and criteria and considering its archipelago-like distribution and restriction to *canga* islands, annual habit with potential for wide fluctuations in the number of maturing individuals each year, and ongoing threat of expanded mining activities that could drive this species to extinction in a short period of time, we assign this species a conservation assessment of Endangered [EN B2ab(iii)].

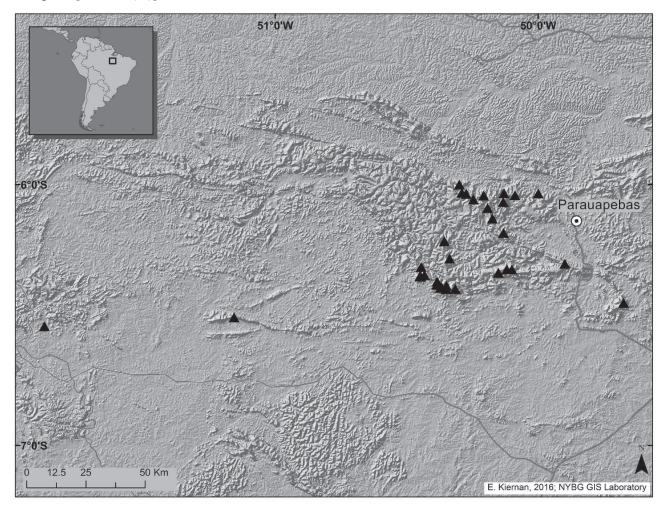


FIGURE 5. Geographic distribution of Brasilianthus carajensis with collection localities represented by triangles.

**Etymology:**—The generic name, *Brasilianthus,* combines the country name, Brasil, and the Greek work for a flower, "anthus." The specific epithet, *carajensis,* emphasizes the limited geographic distribution of this monotypic genus in the Carajás Mineral Province of southeastern Pará.

Additional specimens examined:-BRAZIL. Pará: Canaã dos Carajás, S11D, vegetação rupestre sobre canga,

6°23'41"S, 50°19'11"W, 26 January 2012, A.J. Arruda, L.V. Costa, M.O. Pivari, T.J. Battituci, F.A de Paula, M.L. Gontijo & B.D. Ranieri 492 (BHCB!); Parauapebas, Serra Bocaina, 6°18'12"S, 49°53'56"W, 8 March 2012, A.J. Arruda, L.V.C. Costa & N.F.O. Mota 642 (BHCB!); Parauapebas, Mirante do Granito, 6°17'02"S, 50°20'13"W, 580 m, 22 March 2012, A.J. Arruda, P.L. Viana, F.M. Santos, P.B. Meyer, P.J. Battituci 780 (BHCB!, NY!); Parauapebas, N-6, campo graminoso sobre canga, 6°07'50"S, 50°10'27"W, 25 March 2012, A.J. Arruda, P.L. Viana, F.M. Santos, P.B. Meyer, P.J. Battituci & L.J. Arruda 845 (BHCB!); Parauapebas, N-6, 6°07'50"S, 50°10'27"W, 697 m, 25 March 2012, A.J. Arruda, P.L. Viana, F.M. Santos, P.B. Meyer, P.J. Battituci & L.J. Arruda 861 (BHCB!, NY!); Parauapebas, N-3, 6°02'30"S, 50°12'28"W, 694 m, 27 March 2012, A.J. Arruda, P.L. Viana, F.M. Santos, P.B. Meyer, P.J. Battituci & L.J. Arruda 902 (BHCB!, NY!); Parauapebas, N-2, 6°03'25"S, 50°14'48"W, 724 m, 19 April 2012, A.J. Arruda, F.M. Santos, L.J. Arruda & T.J. Battituci 952 (BHCB!, NY!); Canaã dos Carajás, FLONA de Carajás, Lagoa do Amendoim, Serra Sul, 6°23'44"S, 50°22'17"W, 12 April 2015, L.M.M. Carreira, T. Guimarães, A. Dias, T. Rodrigues, C. Maurity & D. da Silva 3350 (MG!); Canaã dos Carajás, FLONA de Carajás, rampa que dá acesso a lagoa Três Irmãs, Serra Sul, 6°20'58"S, 50°26'57"W, 17 April 2015, L.M.M. Carreira, T. Guimarães, A. Dias, T. Rodrigues, C. Maurity & D. da Silva 3406 (MG!); Canaã dos Carajás, FLONA de Carajás, encosta de pedras que margeia a lagoa Três Irmãs, Serra Sul, 6°21'09"S, 50°26'54"W, 20 April 2015, L.M.M. Carreira, T. Guimarães, A. Dias, T. Rodrigues, C. Maurity & D. da Silva 3448 (MG!); Parauapebas (Marabá), escassa camada de humus, 6°00'S, 50°18'W, 700 m, 21 May 1969, P.B. Cavalcante 2091 (MG!); Parauapebas (Marabá), Serra dos Carajás, Platô, rocha de minério de ferro, 6°00'S, 50°18'W, 700 m, 21 May 1969, P.B. Cavalcante 2100 (MG!); Parauapebas (Marabá), Norte, 18 April 1970, P.B. Cavalcante & M. Silva 2620 (MG!); Parauapebas (Marabá), nas fendas e furos do lagedo, N1, 20 April 1970, P.B. Cavalcante & M. Silva 2670 (MG!); Parauapebas, Serra dos Carajás, N5, without date, P.P. Chaves, L.C.B. Lobato & P. Melo 23 (MG!); Parauapebas, Floresta Nacional dos Carajás, Serra Norte, N1, 6°02'08"S, 50°16'26"W, 750 m, 11 March 2009, V.T. Giorni, P.L. Viana, L.V.C. Silva, D.F. Silva 83 (BHCB!); Canaã dos Carajás, Floresta Nacional dos Carajás, Serra do Tarzan, 6°20'16"S, 50°09'06"W, 750 M, 14 March 2009, V.T. Giorni, P.L. Viana, L.M. Versieux, L.C. Garcia, L.V.C. Silva & T.S. Silva 145 (BHCB!); Canaã dos Carajás, Floresta Nacional dos Carajás, Serra Sul, 6°23'01''S, 50°23'10''W, 753 m, 16 March 2009, V.T. Giorni, P.L. Viana, L.M. Versieux, L.C. Garcia, L.V.C. Silva & D.S. Silva 179 (BHCB!); Canaã do Carajás FLONA de Carajás. Serra Sul / S11D Lagoa do Amendoim, 6°23'54"S, 50°22'19"W, 1 December 2015, R. Goldenberg 2229, P.L. Viana, N. Mota, A. Salino, A. Gil, A. Giulietti-Harley (UPCB); Parauapebas, Serra dos Carajás, Platô N4, 8 January 2010, L.C.B. Lobato, L.V. Ferreira & P. Prestes 3764 (MG!); Parauapebas, Platô N4, 6°05'23"S, 50°11'33"W, 13 March 2015, L.C.B. Lobato, F. Peixoto, L.V. Ferreira & A. Rodrigues 4311 (MG!); Canaã dos Carajás, Ao longo da Estrada S11 até S11A, 6°22'17"S, 50°23'04"W, 22 March 2015, L.C.B. Lobato, F. Peixoto, L.V. Ferreira & A. Rodrigues 4373 (MG!); Canaã dos Carajás, S11D, margem de lagoa Natural, 6°24"S, 50°21'01"W, 20 March 2012, P.B. Meyer, A.J. Arruda, P.L. Viana, F.M. Santos, T.J. Battituci & L.J. Arruda 1133 (BHCB!); Parauapebas, N8, campo rupestre sobre canga entremeado campos graminosos e brejos, 6°11'08"S, 50°07'56"W, 23 March 2012, P.B. Meyer, A.J. Arruda, P.L. Viana, F.M. Santos, T.J. Battituci & L.J. Arruda 1177 (BHCB!); Parauapebas, N1, campo rupestre sobre canga couraçada, 6°01'52"S, 50°17'25"W, 26 March 2012, P.B. Meyer, A.J. Arruda, P.L. Viana, F.M. Santos, T.J. Battituci & L.J. Arruda 1237 (BHCB!); Canaã dos Carajás, S11A, 6°20'59"S, 50°26'52"W, 9 December 2007, N.F.O. Mota, P.L. Viana, L.V.C. Silva & L.C. Garcia, G.M. Maciel & D.F. Silva 1138 (BHCB!); Parauapebas, FLONA de Carajás, Serra dos Carajás, nos limites da Mina de N5, 6°01'26"S, 50°07'49"W, 715 m, 27 April 2015, N.F.O. Mota, P.L. Viana, A. Gil, A.L. Ilkiu-Borges & C.S. Nunes 2936 (MG!); Canaã dos Carajás, FLONA de Carajás, Serra dos Carajás, trilha da Lagoa do Amendoim, S11D, 6°13'01"S, 50°21'25"W, 728 m, 29 April 2015, N.F.O. Mota, P.L. Viana, A. Gil, A.L. Ilkiu-Borges & C.S. Nunes 2981 (MG!); Parauapebas, FLONA de Carajás, Serra dos Carajás, trilha da Lagoa da Mata, entrada da Mina N5, 6°02'26"S, 50°05'18"W, 674 m, 30 April 2015, N.F.O. Mota, P.L. Viana, A. Gil, A.L. Ilkiu-Borges & C.S. Nunes 2991 (MG!); Parauapebas (Marabá), Serra dos Carajás, jasida de ferro do N-4, morro da planta pilôto, 750 m, 15 May 1983, N.A. Rosa, M.F.F. da Silva, R.P. Bahia, & J.C. Santos 4607 (US!); Parauapebas (Marabá), Serra dos Carajás, N7, 4 February 1985, O.C. Nascimento & R.P. Bahia 1138 (MG!); Canaã dos Carajás, Platô S11D, 6°24'00"S, 50°18'56"W, 20 May 2014, R.S. Santos, P.G.C. Lima, L.C.B. Lobato & M.R. Coelho-Ferreira 213 (MG!); Parauapebas (Marabá), Serra dos Carajás, N-5, 14 May 1982, R.S. Secco, C.R. Sperling, M. Condon, A. Mesquita 159 (MG!, MO!); Parauapebas (Marabá). Corredeira de água sobre pedras, vegetação de canga aberta, 19 March 1985, R.S. Secco, O.M. Barth & M.R. Santos 509 (MG!); Parauapebas (Marabá), Serra dos Carajás, N-4, mina pilôto para exploração de ferro, 700-750 m, 14 March 1984, A.S.L. da Silva, N.A. Rosa, R.P. Bahia, & M.R. Santos 1760 (MG!, NY!, US!); Canaã dos Carajás, S11D, 6°23'33"S, 50°22'05"W, 24 January 2012, L.V.C. Silva, A.J. Arruda, M.O. Pivari, T.B. Jorge, L.F.A. de Paula, M. Gontijo & B. Ranieri 1076 (BHCB!); Canaã dos Carajás, Serra do Tarzan, 6°19'30"S, 50°07'11"W, 760 m, 9 February 2012, L.V.C. Silva, A.J. Arruda, L.F.A. de Paula, M. Gontijo, A. Salino, T. Alves 1205 (BHCB!, MG!, NY! [2]); Parauapebas (Marabá), Serra dos Carajás, N-4, 25 March 1977,

*M.G. Silva & R. Bahia 2921* (MG!-pro parte, MO!, NY!, P-pro parte); Serra dos Carajás, 2 km W of AMZA camp N-5, ca. 700 m, 13 May 1982, 6°04'S, 50° 08'W, *C.R. Sperling, R.S. Secco, M. Condon, A.L. Mesquita, B.G.S. Ribeiro, & L.R. Marinho 5619* (F!, NY!, US! [2]); Canaã dos Carajás, S11D, 6°23'17'S, 50°20'57''W, 7 December 2007, *PL. Viana, L.V.C. Silva, L.C. Garcia, N.F.O. Mota, G.M. Maciel & D.F. Silva 3359* (BHCB!); Canaã dos Carajás, S11A, 6°18'57''S, 50°26'43''W, 737 m, 21 March 2012, *PL. Viana, F.S. Marino, A.J. Arruda, T.B. Jorge, P.M. Burkowski 5258* (BHCB!, NY!); Canaã dos Carajás, S11A, 6°20'48''S, 50°25'57''W, 711 m, 21 March 2012, *PL. Viana, F.S. Marino, A.J. Arruda, T.B. Jorge, P.M. Burkowski 5261* (BHCB!, NY! [2]); Parauapebas, FLONA de Carajás, Serra dos Carajás, N1, 6°02'03''S, 50°16'14''W, 705 m, 26 March 2015, *P.L. Viana, A.M. Giulietti, R.M. Harley, A. Cardoso & A.P.O. Cruz 5564* (MG!); São Félix do Xingu, Serra de Campos, 6°32'34''S, 51°52'40''W, 660 m, 01 May 2016, *P.L. Viana, A.M. Giulietti, M.T. Watanabe, C.W. Maurity 6132* (MG!); Ourilândia, Serra Arqueada, 6°30'33''S, 51°09'23''W, 633 m, 03 May 2016, *P.L. Viana, A.M. Giulietti, M.T. Watanabe, C.W. Maurity 6213* (MG!); Curionópolis, Serra do Cristalino, 6°27'12''S, 49°40'32''W, 760 m, 04 May 2016, *P.L. Viana, A.M. Giulietti, M.T. Watanabe, C.W. Maurity 6220* (MG!).

**Discussion:**—The suite of diagnostic morphological characters that provides a strong rationale for recognizing *Brasilianthus* as a new genus include its annual habit; haplostemonous, 4-merous flowers; tubulose-subcylindric hypanthium with erect, narrowly obovate deciduous calyx lobes that are widest distally and well-spaced basally; short cupulate-campanulate anthers with a wide truncate apical pore; biaristate ventral staminal appendages; 4-locular ovary with an apex crowned by four persistent, erect ± deltoid appendages; absence of placental intrusions in mature capsules; and subcochleate seeds with a prominently costate testa (Figures 2–3, 4 A–C). This combination of characters is not found among any of the 12 genera currently assigned to the *Marcetia* alliance, the grouping to which *Brasilianthus* clearly belongs based on morphological and molecular data. The *Marcetia* alliance has recently been characterized by its 4-merous flowers, number of ovary locules equal to the number of petals (4 or reduced to 2–3 locules), absence of trichomes on the ovary apex, and seeds that are cochleate, ovate, or lacrimiform (Michelangeli *et al.* 2013; Rocha *et al.* 2016). All of these characters are consistent with *Brasilianthus*.

The annual habit of *Brasilianthus* is also notable, but this abbreviated life cycle has evolved in several neotropical genera of Melastomataceae that grow in disturbed or seasonally water-stressed savanna or rocky environments (Wurdack 1963; Almeda & Robinson 2011).

Haplostemony (flowers with petals and stamens that are equal in number), which is clearly a derived character state in the family, is rare among Melastomataceae generally. For genera of the *Marcetia* alliance it is a consistent character state for only five of the 15 species of *Siphanthera* (Almeda & Robinson 2011). Among other capsular-fruited neotropical Melastomataceae it is a characteristic feature of the Cyphostyleae (Michelangeli *et al.* 2011, 2014), one species of *Cambessedesia* (Candolle 1828: 110), one species of *Monochaetum* (Candolle 1828: 138) Naudin (1845: 48–49), one species of *Poteranthera* (Bongard 1838: 137), and one species of *Pterolepis* (Candolle 1828: 140) (Martins 1984; Alvear 2010; Kriebel 2012; Almeda & Martins 2015). In the Cyphostyleae, the capsular fruits are derived from inferior ovaries. *Brasilianthus* is like all the other haplostemonous taxa mentioned above in having capsular fruits derived from superior ovaries.

The short cupulate-campanulate anther thecae (Figures 2E, 3G) of *Brasilianthus* are unique and not known to us in any other neotropical capsular-fruited genus of Melastomataceae. When we first examined specimens with good open flowers we suspected that the anthers had been chewed by pollen-robbing insects but examination of additional specimens, dissections of mature flower buds, and field observations confirmed that this unusual anther morphology is natural and not the result of insect-induced damage. The short anther with a wide-rimmed pore is reminiscent of anthers that have been damaged by the dystrophic feeding behavior of *Trigona* (Apidae: Meliponinae) bees that typically perforate and ultimately sever anthers close to their base in search of pollen (Almeda 1977; Renner 1983). According to Roubik (1989), tropical bees that damage flowers to collect pollen are exclusively meliponines that seek out anthers of nectarless buzz-pollinated flowers visited only by bees. Since the flowers of *Brasilianthus* are nectarless, it is possible that its anther morphology may provide a visual cue that mimics a ravaged anther and thus deceives and discourages dystrophic feeding by *Trigona* bees.

Nothing is known about the pollinator spectrum of *Brasilianthus* or whether the species is self-compatible. The short anthers with wide pores do not seem to lend themselves to the thoracic vibration by bees (sonication or buzz-pollination) that is typical for a majority of species in the family (Buchmann 1983; Renner 1989; Willmer 2011). If the species is self-compatible, these anthers could also conceivably function as splash cups since flowering is coincident with the rainy season and the receptive stigma (Figure 3G) provides a suitably large juxtaposed target for airborne pollen. Field studies are needed to determine exactly how these unusual flowers are pollinated.

Within the Marcetia alliance, Brasilianthus groups with two other monotypic genera, Appendicularia thymifolia

and *Nepsera aquatica*, along with *Acanthella sprucei*, and some species of *Ernestia* (Candolle 1828: 121) to form a well-supported clade informally designated as *Nepsera* and allies (Rocha *et al.* 2016). The relationships within the *Marcetia* alliance are not altered by the inclusion of *Brasilianthus*; our results are identical to those of Rocha *et al.* (2016) except for the addition of this new taxon.

All of the taxa that group with *Brasilianthus* differ by their suffrutescent or woody perennial habit (except Appendicularia), diplostemonous 4-merous flowers (vs. haplostemonous), persistent calyx lobes that are widest at the base, slightly to markedly dimorphic linear-subulate stamens, hypanthia that persist and envelop maturing capsules, and unadorned ovary apices. Acanthella, the most divergent entity in this assemblage, is readily separated by its petals that are yellow-orange and flushed at the base with red, short or obsolete pedoconnectives, small and inconspicuous bilobed ventral staminal appendages, and prominently winged seeds borne on prominent placental intrusions. Nepsera is also distinctive by virtue of its 5-7-nerved ovate to ovate-elliptic leaves, terminal laxly branched multiflorous panicle, subulate stamens that are somewhat dimorphic in size with bluntly acute bilobed ventral appendages, 3-locular globose capsules with conspicuous placental intrusions, and cochleate seeds with a foveolate testa of isodiametric cells (Figures 4F, 4I). Appendicularia shares an annual habit and lack of placental intrusions with Brasilianthus. The diplostemonous flowers of Appendicularia have dimorphic stamens. It also has similar prolonged pedoconnectives and ventrally bilobed appendages that are dilated basally but distinctly aristate distally. It also differs conspicuously from Brasilianthus in other features. It has flowers that are borne in subsecund terminal cymes, campanulate hypanthia with oblate calyx lobes, a 3-locular ovary, and cochleate seeds with a foveolate testa of isodiametric cells that have striate microrelief on the periclinal walls (Figures 4D, 4G). Ernestia pullei also shares the distinctive staminal morphology of Appendicularia and Brasilianthus but it differs from the latter in being shrubby with 5-nerved ovate to ovate-elliptic leaves, hypanthia that are suburceolate and distinctly constricted distally in fruit, a 3-locular ovary with placental intrusions, and cochleate seeds with a distinctly tuberculate testa reminiscent of *Ernestia confertiflora* (Figure 4H), a closely related species.

It is important to note that no synapomorphy or unique character combination has been found for the *Nepsera* clade or for the clade recovered here that includes *Brasilianthus*, *Nepsera*, *Appendicularia*, and *Ernestia pullei*. Given the distinctive anther morphology, the unique combination of characters, and the lack of diagnostic characters or character combinations for the more inclusive clades, we believe that the best solution is to recognize this unusual species as a new monotypic genus.

Among the collections cited here, *Silva & Bahia 2921* at MG and P are mixed collections of *Brasilianthus carajensis* and *Cuphea carajasensis* Lourteig (1987: 13), another *canga* endemic in the Lythraceae with superficially similar narrow leaf blades. The sheets of *Silva & Bahia 2921* at MO and NY are entirely *Brasilianthus*.

### Acknowledgments

We thank Gilberto Ocampo for several of the SEM images of seeds (Figures 4 B, C, D, F, G, and I), Liz Kiernan for preparing the distribution map, Mary Beth Almeda for assembling Figures 3 and 4, and the curators and staffs of the following herbaria for access to important collections relevant to this study: BHCB, CAS, F, MG, MO, NY, UPCB, and US. Meg Stalcup prepared the superb line drawing. We are also grateful for collection permits and logistical support during field work provided by the Instituto Chico Mendes de Conservação da Biodiversidade (ICMBio). Renato Goldenberg graciously provided silica-preserved leaf material and editorial assistance. This research was supported, in part, by the National Science Foundation (DEB-1140409), Conselho Nacional de Desenvolvimento Científico e Tecnológico (CNPq grant 455505/2014-4), and the agreement between Museu Paraense Emílio Goeldi, The Instituto Tecnológico Vale, and Fundação Amparo e Desenvolvimento da Pesquisa (FADESP grant 01205.000250/2014-10).

### References

Almeda, F. (1977) Systematics of the neotropical genus *Centradenia. Journal of the Arnold Arboretum* 58: 73–107. http://dx.doi.org/10.5962/bhl.part.29236

Almeda, F. & Martins, A.B. (2015) *Pterolepis haplostemona* (Melastomataceae): a new serpentine endemic from Goiás, Brazil. *Phytotaxa* 201 (3): 233–238.
http://dx.doi.org/10.11(46/ab.etate.ac.201.2.8)

http://dx.doi.org/10.11646/phytotaxa.201.3.8

Almeda, F. & Robinson, O.R. (2011) Systematics and phylogeny of *Siphanthera* (Melastomataceae). *Systematic Botany Monographs* 93: 1–101.

Alvear, M. (2010) *Systematics of the genus Monochaetum (Melastomataceae) in Colombia*. M.Sc. Thesis in Biology: Ecology and Systematics. San Francisco State University, San Francisco, CA, USA, 296 pp.

Aublet, J.B.C.F. (1775) Histoire des plantes de la Guiane Françoise. Vol. 1 P.F. Didot, Paris, 621 pp.

Bachman, S., Moat, J., Hill, A.W., de la Torre, J. & Scott, B. (2011) Supporting Red List threat assessments with GeoCAT: geospatial conservation assessment tool. *e-Infrastructures for Data Publishing in Biodiversity Science. ZooKeys* 150: 117–126. [Version BETA]

http://dx.doi.org/10.3897/zookeys.150.2109

- BFG-The Brazil Flora Group (2015) Growing knowledge: an overview of seed plant diversity in Brazil. Rodriguésia 66: 1-29.
- Bongard, H.G. (1838) Genera duo Melastomacearum ordine nova. *Mémoires de l'Académie Impériale des Sciences de Saint-Pétersbourg*. Sér. 6, Sciences Naturelles 4: 137–142.
- Buchmann, S.L. (1983) Buzz pollination in angiosperms. *In:* Jones, C.E. & Little, R.J. (Eds.) *Handbook of experimental pollination biology*, Van Nostrand Reinhold, New York, pp. 73–114.
- Candolle, A.L.P.P. de (1828) Melastomaceae. In: Candolle, A.L.P.P. de (Ed.) Prodromus systematis naturalis regni vegetabilis 3. Paris, Treuttel et Wurtz, pp. 99–202.
- Cleef, A. & Silva, M.F.F. (1994) Plant communities of the Serra dos Carajás (Pará), Brazil. *Boletim do Museu Paraense Emílio Goeldi, série Botânica* 10: 269–281.
- Giulietti, A.M., Pirani, J.R. & Harley, R.M. (1997) Espinhaço Range region-Eastern Brazil. In: Davis, S.D., Heywood, V.H., Herrera-MacBryde, O., Villa-Lobos, J. & Hamilton, A.C. (Eds.) Centres of plant diversity: a guide and strategy for their conservation, Vol 3. The Americas. WWF/IUCN Publications Unit., Cambridge, pp. 397–404.

Gleason, H.A. (1935) Certain Melastomataceae of Surinam. Recueil des Travaux Botaniques Néerlandais 32: 203-214.

Goldenberg, R. & Amorim, A.M. (2006) *Physeterostemon* (Melastomataceae): a new genus and two new species from the Bahian Atlantic Forest, Brazil. *Taxon* 55: 965–972.

http://dx.doi.org/10.2307/25065690

- Goldenberg, R., Almeda, F., Sosa, K., Ribeiro, R.C. & Michelangeli, F.A. (2015) *Rupestrea*: a new Brazilian genus of Melastomataceae, with anomalous seeds and dry indehiscent fruits. *Systematic Botany* 40: 561–571. http://dx.doi.org/10.1600/036364415X688862
- Golder Associates Brasil Consultoria e Projetos Ltda. (2010) Projeto Ferro Carajás S11D, Estudo de Impacto Ambiental EIA Volume III-A Texto. Belo Horizonte, Minas Gerais, Brazil, 595 pp. Available from: http://www.licenciamento.ibama.gov.br/Mineracao/Projeto% 20Ferro%20Carajas%20S11D/EIA\_RIMA/Volume%20III-A\_texto/Volume%20III-A-pdf%20sem%20figuras.pdf (accessed May 2016)

Hooker, J.D. (1867) Melastomaceae. In: Bentham, G. & Hooker, J.D. (Eds.) Genera Plantarum 1: 725–773. [Reeve & Co., London]

IUCN (2001) IUCN Red List Categories and Criteria. Version 3.1. Species Survival Commission, IUCN, Gland and Cambridge, 33 pp.

- IUCN Standards and Petitions Subcommittee (2016) *Guidelines for using the IUCN Red List Categories and Criteria*. Version 12. Prepared by the Standards and Petitions Subcommittee, 101 pp. Available from: http://www.iucnredlist.org/documents/RedListGuidelines. pdf (accessed March 2016)
- Jacobi, C.M., Carmo, F.F., Vincent, R.C. & Stehmann, J.R. (2007) Plant communities on ironstone outcrops: a diverse and endangered Brazilian ecosystem. *Biodiversity Conservation* 16: 2185–2200. http://dx.doi.org/10.1007/s10531-007-9156-8
- Kriebel, R. (2012) A synopsis of the genus *Poteranthera* (Melastomeae: Melastomataceae) with the description of a new apparently pollinator deceiving species. *Brittonia* 64: 6–14. http://dx.doi.org/10.1007/s12228-011-9192-2

Lourteig, A. (1987) Lythraceae austroamericanae. Addenda et corrigenda II. Sellowia 39: 5-48.

Maguire, B., Wurdack, J.J. & Collaborators (1964) The botany of the Guayana Highlands - Part V. *Memoirs of the New York Botanical Garden* 10 (5): 1–278.

- Martin, C.V., Little, D., Goldenberg, R. & Michelangeli, F.A. (2008) A phylogenetic evaluation of *Leandra* (Miconieae, Melastomataceae): a polyphyletic genus where the seeds tell the story, not the petals. *Cladistics* 24: 317–327. http://dx.doi.org/10.1111/j.1096-0031.2007.00185.x
- Martins, A.B. (1984) *Revisão do gênero Cambessedesia DC. (Melastomataceae)*. M.Sc. thesis, Universidade Estadual de Campinas, Campinas, Brazil, 191 pp.
- Martins, F.D., Castilho, A.F., Campos, J., Hatano, F.M. & Rolim, S.G. (Orgs.) (2012) Fauna da Floresta Nacional de Carajás: estudos sobres vertebrados terrestres. Nitro Imagens, São Paulo, Brazil, 236 pp. Available from: http://www.icmbio.gov.br/portal/images/ Carajas.pdf (accessed April 2016)

Michelangeli, F.A., Nicolas, A., Morales-P., M.E. & David, H. (2011) Phylogenetic relationships of Allomaieta, Alloneuron, Cyphostyla,

and Wurdastom (Melastomataceae) and the resurrection of the tribe Cyphostyleae. International Journal of Plant Sciences 172: 1165–1178.

http://dx.doi.org/10.1086/662032

- Michelangeli, F.A., Guimarães, P.J.F., Penneys, D.S., Almeda, F. & Kriebel, R. (2013) Phylogenetic relationships and distribution of New World Melastomeae (Melastomataceae). *Botanical Journal of the Linnean Society* 171: 38–60. http://dx.doi.org/10.1111/j.1095-8339.2012.01295.x
- Michelangeli, F.A. Ulloa Ulloa, C. & Sosa, K. (2014) *Quipuanthus,* a new genus of Melastomataceae from the foothills of the Andes in Ecuador and Peru. *Systematic Botany* 39: 533–540.

http://dx.doi.org/10.1600/036364414X680924

Naudin, C. (1845) Additions à la flore du Brésil meridional. [Sér. 3] Annales de Sciences Naturelles: Botanique 4: 48-52.

- Naudin, C. (1850) Melastomacearum Quae in Museo Parisiensis continentur Monographica descriptionis. [Sér. 3] Annales de Sciences Naturelles: Botanique 13: 25–39.
- Nunes, J.A., Schaefer, C.E.G.R., Ferreira, W.G., Neri, A.V., Correa, G.R. & Enright, N.J. (2015) Soil-vegetation relationships on a banded ironstone 'island', Carajás plateau, Brazilian eastern Amazonia. *Anais da Academia Brasileira de Ciências* 87: 2097–2110. http://dx.doi.org/10.1590/0001-376520152014-0106
- Ocampo, G. & Almeda, F. (2013) Seed diversity in the Miconieae (Melastomataceae): morphological characterization and phenetic relationships. *Phytotaxa* 80 (1): 1–129.

http://dx.doi.org/10.11646/phytotaxa.80.1.1

Oliveira, A.L.F., Romero, R. & Guimarães, P.J.F. (2014) A new Brazilian species and some synonyms in *Pleroma* (Melastomataceae). *Brittonia* 66: 353–357.

http://dx.doi.org/10.1007/s12228-014-9345-1

Piló, L.B., Auler, A.S. & Martins, F. (2015) Carajás National Forest: Iron ore plateaus and caves in southeastern Amazon. *In:* Vieira, B.C., Salgado, A.A.R. & Santos, J.J.C. (Eds.) *Landscapes and landforms of Brazil*, World Geomorphological Landscapes, Springer Science+Business Media Dordrecht, pp. 273–283.

http://dx.doi.org/10.1007/978-94-017-8023-0\_25

Porto, M.L. & Silva, M.F.F. (1989) Tipos de vegetação metalófila em áreas da Serra de Carajás e de Minas Gerais. *Acta Botanica Brasilica* 3: 13–21.

http://dx.doi.org/10.1590/S0102-33061989000200002

Pulle, A. (1909) Neue beiträge zur Flora Surinams II. Recueil des Travaux Botaniques Néerlandais 6: 17–293.

- Rajakaruna, N. (2004) The edaphic factor in the origin of plant species. *International Geology Review* 46: 471–476. http://dx.doi.org/10.2747/0020-6814.46.5.471
- Renner, S.S. (1983) The widespread occurrence of anther destruction by *Trigona* bees in Melastomataceae. *Biotropica* 15: 251–256. http://dx.doi.org/10.2307/2387649
- Renner, S.S. (1989) A survey of reproductive biology in neotropical Melastomataceae and Memecylaceae. *Annals of the Missouri Botanical Garden* 76: 496–518.

http://dx.doi.org/10.2307/2399497

Rocha, M.J.R., Batista, J.A.N., Guimarães, P.J.F. & Michelangeli, F.A. (2016) Phylogenetic relationships in the *Marcetia* alliance (Melastomeae, Melastomataceae) and implications for generic circumscription. *Botanical Journal of the Linnean Society* 161: 585–609.

http://dx.doi.org/10.1111/boj.12429

- Roubik, D.W. (1989) Ecology and natural history of tropical bees. Cambridge University Press, Cambridge, 514 pp. http://dx.doi.org/10.1017/CBO9780511574641
- Salas, R.M., Viana, P.L., Cabral, E.L., Dessein, S. & Janssens, S. (2015) *Carajasia* (Rubiaceae), a new and endangered genus from Carajás mountain range, Pará, Brazil. *Phytotaxa* 206 (1): 14–29. http://dx.doi.org/10.11646/phytotaxa.206.1.4
- Silva, J.M.C. (1993) The Sharpbill in the Serra dos Carajás, Pará, Brazil, with comments on altitudinal migration in the Amazon region. *Journal of Field Ornithology* 64: 310–315.
- Silveira, F.A.O., Negreiros, D., Barbosa, N.P.U., Buisson, E., Carmo, F.F., Carstensen, D.W., Conceição, A.A., Cornelissen, T.G., Echternacht, L., Fernandes, G.W., Garcia, Q.S., Guerra, T.J., Jacobi, C.M., Lemos-Filho, J.P., Le Stradic, S., Morellato, L.P.C., Neves, F.S., Oliveira, R.S., Schaefer, C.E., Viana, P.L. & Lambers, H. (2015) Ecology and evolution of plant diversity in the endangered *campo rupestre:* a neglected conservation priority. *Plant and Soil* 403 (1): 129–152.
- Skirycz, A., Castilho, A., Chapparo, C., Carvalho, N., Tzotzos, G. & Siqueira, J.O. (2014) Canga biodiversity, a matter of mining. *Frontiers in Plant Science* 5: 1–9.

http://dx.doi.org/10.3389/fpls.2014.00653

Soubies, F., Suguio, K., Martin, L., Leprun, J.C., Servant, M., Turcq, B., Fournier, M., Delaune, M. & Siffedine, A. (1991) The Quaternary lacustrine deposits of the Serra dos Carajás (State of Pará, Brazil)-ages and other preliminary results. *Boletim IG-USP, Publicação Especial* 8: 223–243.

http://dx.doi.org/10.11606/issn.2317-8078.v0i8p223-243

- Vincent, R.C. & Meguro, M. (2008) Influence of soil properties on the abundance of plant species in ferruginous rocky soils vegetation, southeastern Brazil. *Revista Brasileira de Botânica* 31: 377–388.
  - http://dx.doi.org/10.1590/s0100-84042008000300002
- Willmer, P. (2011) Pollination and floral ecology. Princeton University Press, Princeton and Oxford, 778 pp. http://dx.doi.org/10.1515/9781400838943
- Wurdack, J.J. (1963) An evaluation of the genus *Poteranthera*. *Fieldiana: Botany* 29 (9): 534–541. http://dx.doi.org/10.5962/bhl.title.2417
- Wurdack, J.J. (1971) Certamen Melastomataceis XVI. Phytologia 21: 115-130.

**Appendix I**: List of GenBank accession numbers for sequences of *Brasilianthus carajensis* newly generated for this study. Plastid data were added to the concatenated matrix for all Melastomataceae from Goldenberg *et al.* (2015). Nuclear data were added to the concatenated plastid and nuclear matrix for the *Marcetia* alliance from Rocha *et al.* 2016.

	Voucher	Herbarium	Locus	Accession Number
Brasilianthus carajensis	Goldenberg, R., 2229	UPCB	ndhF	KX765168
Brasilianthus carajensis	Silva, L. V. C., 1205	NY	rbcL	KX765169
Brasilianthus carajensis	Silva, L. V. C., 1205	NY	rpl16	KX765170
Brasilianthus carajensis	Goldenberg, R., 2229	UPCB	nrITS	KX765167