

Article



http://dx.doi.org/10.11646/phytotaxa.221.2.5

A new species of *Hechtia* (Bromeliaceae: Hechtioideae) from Hidalgo (Mexico)

IVÓN RAMÍREZ-MORILLO^{1,4}, CLAUDIA T. HORNUNG-LEONI², MANUEL GONZÁLEZ-LEDESMA² & JACINTO TREVIÑO-CARREÓN³

- ¹Centro de Investigación Científica de Yucatán, A. C., Unidad de Recursos Naturales-Herbario CICY, Calle 43 # 130. Colonia Chuburná de Hidalgo, Mérida, Yucatán 97200, México.
- ² Universidad Autónoma del Estado de Hidalgo, Centro de Investigaciones Biológicas, Instituto de Ciencias Básicas e Ingeniería, Km 4.5 Carretera Pachuca-Tulancingo, Mineral de La Reforma, Hidalgo 42184, México.
- ³Universidad Autónoma de Tamaulipas, Facultad de Ingeniería y Ciencias, Centro Universitario Adolfo López Mateos, Cd. Victoria, Tamaulipas 87149, México.
- ⁴E.-mail ramirez@cicy.mx (Author for correspondence)

Abstract

We propose that two populations previously referred to *Hechtia epigyna*, from the Mexican state of Hidalgo, represent a new species. Plants from the Hidalgo populations share the inferior ovary with *Hechtia epigyna*, an unusual trait in the genus, but they differ in their growth pattern (central vs. lateral inflorescence), characters of the adaxial foliar surface, petal color, and fruit position during dehiscence. We also provide a clarification on the typification of *Hechtia epigyna*. An assessment of the conservation status of the new species, *Hechtia deceptrix* following IUCN criteria resulted as CR (Critically Endangered).

Key words: Epigynous flowers, growth pattern, Hechtia epigyna, Hidalgo, IUCN, Tamaulipas

Introduction

Hechtia Klotzsch (1835: 401) is represented in the Mexican State of Hidalgo by three species (Espejo et al. 2004), namely H. glomerata Zuccarini (1840: 240), H. lundelliorum Smith (1938: 97), and H. podantha Mez (1896: 549). A fourth species, H. lepidophylla Ramírez (2008: 65) also has been reported for Hidalgo. Hornung-Leoni & Ramírez-Morillo (in prep.) have records of three more species in this state and overall, here we report a total of eight Hechtia species for Hidalgo, including the new one described herein. Plants of some of these species form large colonies: H. podantha does around the capital city, Pachuca, and H. glomerata in areas such as the Biosphere Reserve Barranca de Metztitlán in the central-north portion of the state of Hidalgo.

Materials and methods

Field work was carried out in the state of Hidalgo, Mexico, where we collected plants of the new species from two populations identified as *Hechtia epigyna* Harms (1935: 532) by Espejo *et al.* (2010). We found pistillate plants in bloom at the Municipality of Atotonilco El Grande and staminate plants in bloom at Municipality of Cardonal; fruit features were studied on specimens deposited at Herbarium UAMIZ (*López-Ferrari et al. 3311*; *Zamudio et al. 13866*; *Zamudio & Zamudio 14085*). We based the description of the new entity on Espejo *et al.* (2010), and on our collections deposited at HGOM (*Hornung et al. 1344, 1354*). In order to circumscribe the new species, we carried out field work in Tamaulipas, Municipality of Jaumave, at Nogales at the type locality of *H. epigyna* where we collected plants in fruit and with old staminate inflorescences and live plants of both sexes to cultivate and obtain fresh flowering material; vouchers of these collections are deposited at Herbarium CICY (*Ramírez et al. 1721, 1723*). We also studied high resolution images of the two sheets labeled *H. W. Viereck 81* collected in Jaumave, Tamaulipas on March 2, 1930, both deposited at Herbarium B (Röpert (ed.) 2000+ [continuously updated]), and examined two collections of the same species at GH. Members of the San Diego Bromeliad Society kindly provided images and flowers in spirit of *H. epigyna*. We measured dimensions and compare qualitative features across all the available specimens.

Hechtia epigyna was described in 1935 by Hermann August Theodor Harms, a German botanist associated with the Botanical Museum in Berlin. The original description includes characters of both staminate and pistillate flowers based on H. W. Viereck 81 (B!) from Jaumave, Tamaulipas, which consists of two sheets numbered I and II (Röpert (ed.) 2000+ [continuously updated]). The first sheet (B1003990477, marked I) has two mounted leaves and only (three) staminate inflorescences whereas the other (B1003990476, marked II) has also two leaves but both a staminate and a pistillate inflorescence. A fragment consisting of a few staminate and pistillate flowers was sent to Lyman Smith by Harms (Smith, 1937) and deposited at Herbarium GH (GH00275616). Here we reject the non-published lectotypification and isolectotypification by K. Burt-Utley as indicated on the sheets and agree with Espejo et al. (2010), who indicated that the type of H. epigyna (H. W. Viereck 81) consists of two sheets.

Taxonomy

Hechtia deceptrix I. Ramírez & Hornung, *spec. nov.* (Figs. 1,2,3, Table 1)

This new species shares with *Hechtia epigyna* the epigynous flowers but it differs in its larger overall vegetative size, in its strict sympodium growth pattern with terminal inflorescence (vs. pseudomonopodial with lateral inflorescence), glabrous adaxial foliar surface (vs. white lepidote), green petals (vs. pink) in fresh flowers, and erect fruits (vs. pendulous).

TYPE:—MEXICO. Hidalgo: Municipio de Actopan, Puente de Dios, alrededores de Puente de Dios, 20°18'08"N, 98°47'23"W, matorral con *Juniperus*, *Dasylirion* y *Brahea*, sobre sustrato calizo, 1735 m elevation, 15 May 2008, *López-Ferrari*, *Espejo & Zamudio 3309* & (holotype UAMIZ!; isotype IEB!).

Plants lithophytic, rosettes caespitose, in general shape globose, 40–60 cm tall, 50–60 cm diameter, generally forming dense, small colonies of 2–3 rosettes, rarely clumps of 8–12 rosettes. *Rhizomes* large, 16–36 cm long, 22–34 mm diameter. *Leaves* 50–80 in number, flexible, central ones erect, basal ones slightly reflexed; *sheaths* broadly ovate, 4– 6×4 –5 cm, light brown, margins erose, densely white lepidote abaxially, lustrous and glabrous adaxially; *blades* narrowly triangular, attenuate, 26–40(-58) × 1–3(-4) cm, succulent, barely channeled in cross section, green, sometimes with purple spots at the apex or margins, densely white lepidote abaxially, white lepidote at base but glabrous and glossy adaxially, margin straight, armed; spines antrorse, triangular, 1.5–2.5 mm long, 4–10 mm apart, light green or occasionally purple, with a short tuff of white trichomes at the axile of basal spines. *Inflorescence* central, erect, emerging from a mature rosette (strict sympodium growth pattern, type SPP *sensu* Ramírez *et al.*, 2014).

Staminate inflorescences usually a 1-divided panicle, sometimes the basal 2-4 branches with 1-2 secondary branches (then 2-divided), cylindrical, erect, 1.8–2.5 m long; peduncle terete, purple, pruinose, 0.8–1.2 m long, 10-16(-25) mm diameter at the base, much surpassing the rosette; internodes 4.1-8 cm long; peduncle bracts with triangular sheaths, 2.5–4 × 3–4 cm, light brown drying almost white, margins entire to erose, thin; blades triangular, long attenuate, slightly pungent, foliaceous, multinerved, $4-6 \times 0.6-1.2$ cm, spinose, green with purple spots, densely white lepidote abaxially, glabrate adaxially, exceeding internodes; main axis 1.8–2.2 m long, ca. 1 cm diameter, upwards to ca. 5 mm, terete, purple, internodes 3.5–6.5 cm long; primary bracts ovate-triangular, attenuate, 2.6–5.5 × 7-10 cm, spinose-dentate, green with purple spots, sparsely white-lepidote on both surfaces, multinerved, shorter than branches; branches ca. 30 in number, in an angle of 45° or less with the main axis, 4–17 cm long, 1.5–2 cm diameter, 28–38 flowers; rachis ca. 2 mm diameter, flattened at its base, drying light brown, glabrous, sterile basal portion 2.7–3 cm long, upward decreasing in length to be completely sessile; *floral bracts* ovate-elliptical, acute, 6-7 × 2.6-2.9 mm, membranous, green, brownish at the apex, margins erose and hyaline, glabrous, 1-nerved, falsely appearing, due to levels of insertion along the floral axis, to be shorter than sepals at anthesis. Flowers pedicellate, poystichous, divaricate, actinomorphic, erect; pedicels obconic, 4–5 mm long, ca. 1.5 mm diameter, slightly lepidote; sepals triangular, green, apically brownish, 3.5–3.8 × 1.8–2 mm, entire, glabrous, 3-nerved, shorter than petals; petals wide-elliptical, rounded, 4.2–4.5 × 3.3–3.5 mm, spreading in their apical half, light green, veins not visible; *filaments* triangular, flattened, 1.9–3.5 mm long, white; anthers oblong, ca. 0.9–1.5 mm long, dorsifixed, green, pollen yellow; pistillode reduced, greenish-white, stigmatic lobes much reduced.

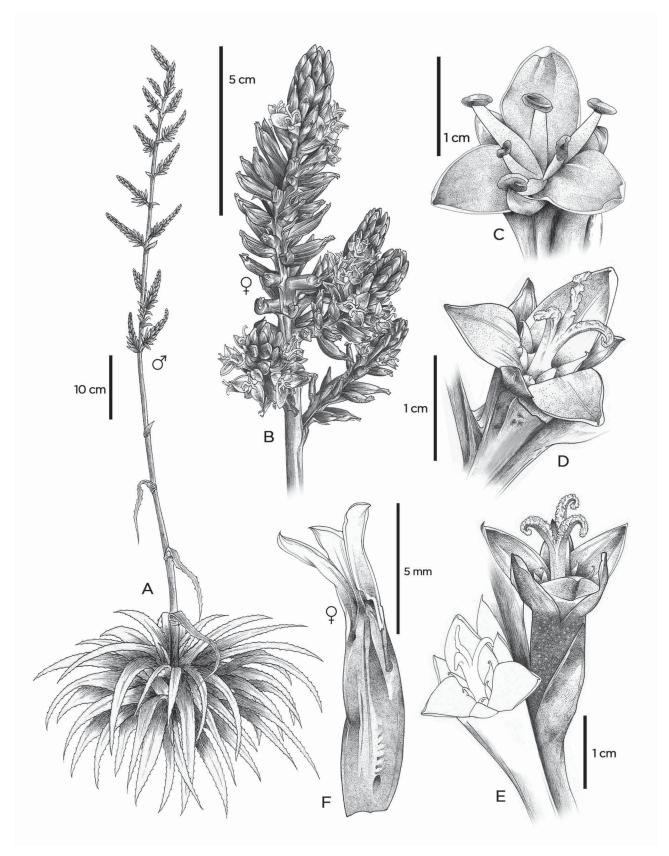


FIGURE 1. Hechtia deceptrix. Staminate plant (A, C). **A.** Plant in bloom. **C.** Flower at anthesis. Pistillate plant (B, D, E, F). **B.** Distal portion of the inflorescence. **D.** Flowers at anthesis. **E.** Flowers showing details of ovary surface and floral bract. **F.** Longitudinal section of the ovary showing placentation and ovules. (Based on *Hornung et al. 1344*, 1354, HGOM). Illustration by Jorge A. González Martínez.

Pistillate inflorescences a 1-divided panicle, sometimes 1–2 of them with 1 secondary branch (then 2-divided), cylindrical, erect, 1.7–2 m long; peduncle terete, 85–100 cm long, 1.6–2 cm diameter at the base, much higher than rosette and as long as the main axis, purple, pruinose, internodes 5–7.5 cm long; peduncle bracts with triangular sheath, $2.5-4 \times 3-4$ cm, green with purple spots, drying light brown, margins entire to erose, thin; blade triangular, long attenuate, slightly pungent, foliaceous, multinerved, $7-9 \times 0.6-1$ cm, spinose, green with purple spots, densely white lepidote abaxially, glabrate adaxially, longer than internodes; main axis 85–100 cm long, ca. 1 cm diameter at the base, terete, purple, internodes 5–6.5 cm long; primary bracts narrowly ovate-triangular, attenuate, $(1-)2.6-5.5 \times 0.5-$ 1 cm, as long or shorter than the sterile portion of the branch, spinose-dentate, green with purple spots, apex brownish, margin erose, hyaline: branches 7–16 in number, stipitate, forming an angle of ca. 45° with the main axis, 5–14 cm long, (2–)4–5 cm diameter cylindrical, with 18–40 flowers; basal sterile portion ca. 1.5 cm long decreasing in length to be completely lacking at distal end of inflorescence, dorsiventrally flattened; rachis ribbed, glabrous, green with purple hues; floral bracts ovate-elliptical, acute, ca. 8 × 4–5 mm, margin erose, hyaline, green, as long as the ovary. Flowers almost sessile, erect; pedicel ribbed, less than 1 mm long, ca. 0.5 mm diameter; sepals triangular, acute, $4-5 \times 2-2.5$ mm, green, entire, glabrous, 1-nerved; petals elliptic, rounded, cucullate at apex, 4–5.2 × 2–2.8 mm, entire, green; staminodes six, triangular, laminar, 1.6–1.9 mm long, white; ovary inferior, oblongoid to ellipsoid, 5–7 mm long, 2–3 mm diameter, green, slightly lepidote, stigmatic lobes recurved, 2-3.5 mm long, adnate at their bases, white, falsely appearing, due to level of insertion along the floral axis, to be as long as the petals at anthesis; placentation central, ovules white-greenish. Fruits ellipsoid, sessile, 10–14 mm long, 4–4.5 mm diameter, glabrous, erect, and brown when mature; seeds fusiform, brown to reddish brown, reticulate, ca. 3 mm long, 1 mm diameter, with a lateral wing ending in two caudae, these hyaline.

Habitat & Distribution:—Hechtia deceptrix occurs in Rio Amajac basin in the Municipality of Atotonilco El Grande, limiting with the municipalities of Actopan and Cardonal, in the central portion of Hidalgo. Plants of the new species form small (2–3 rosettes) to rarely large (8–12 rosettes, Figure 2A) colonies on limestone cliffs at 1700–1800 m of elevation. These localities are part of the strip of submontane scrub that extends from Jacala and Pacula in the northwestern portion of Hidalgo, to the southeast into the region of Santa María Amajac, in the physiographic subprovince of Carso Huasteco in the Sierra Madre Oriental Province (Anonymous, 1992). Locally, *H. deceptrix* is associated with other rosetofilous plants such as *Agave celsii* Hooker (1856: t4934), *Agave striata* Zuccarini (1833: 678), *A. xylonacantha* Salm-Reifferscheid-Dyck (1859: 92), *Dasylirion longissimum* Lemaire (1856: 91), *H. glomerata*, *Tillandsia albida* Mez & Purpus, in Mez (1916: 248), and *T. grandis* Schlechtendal (1845: 424), among other typical elements of these particular dry forests. The population at Puente de Dios is located at the limit of the Faja Volcánica Transmexicana Province in a transition to a forest of *Juniperus flaccida* Schlechtendal (1838: 495), together with *Brahea berlandieri* Bartlett (1935: 31).

In contrast, the only known population of *Hechtia epigyna* is located in the subprovince of the Gran Sierra Plegada in the state of Tamaulipas in the Sierra Madre Oriental Province, at lower elevation (585–612 m) in submontane scrub vegetation with a different floristic composition (Puig, 1991). At the type locality, *H. epigyna* grows on vertical karstic walls with northern exposure, forming dense colonies of several rosettes (4–12) along with *Brahea berlandieri*, *Stenocereus griseus* (Haworth 1812: 182) Buxbaum (1961: 100), *Myrtillocactus geometrizans* Martius, in Pfeiffer (1837: 90) Console (1897: 10), and more frequently on less steep stone walls together with *Pilosocereus chrysacanthus* (Weber 1897: 178) Byles & Rowley (1957: 66), *Agave lophantha* Kunth (1850: 838), and *Dioon edule* Lindley (1843: 59), as well as spikemosses and Mexican snow balls (Selaginellaceae).

Etymology:—The specific Latin epithet, *deceptrix* means deceiver, after the fact that the new species was confused with *Hechtia epigyna* when first collected by A. Espejo and collaborators.

Additional specimens examined (paratypes):—MEXICO. Hidalgo: Municipio Actopan, Puente de Dios, $20^{\circ}18'13"$ N, $98^{\circ}47'20"$ W, 1740 m, 25 August 2007, $Zamudio\ et\ al.\ 13866$, fruits (IEB, UAMIZ!); alrededores de Puente de Dios, municipio de Actopan, $20^{\circ}18'08"$ N, $98^{\circ}47'23"$ W, 1735 m, 15 May 2008, López-Ferrari et al. 3311 (IEB, UAMIZ!); Municipio de Cardonal, barranca de Tolantongo, $20^{\circ}37'52"$ N, $98^{\circ}59'30"$ W, 1739 m, 16 May 2008, $Espejo\ et\ al.\ 7150$ \bigcirc (IEB, UAMIZ!); 7151 (IEB, UAMIZ!); ejido San Cristóbal, $20^{\circ}38'20"$ N, $98^{\circ}59'30"$ W, 1800 m, 18 March 2008, $Zamudio\ \&\ Zamudio\ 14085$ \bigcirc (IEB, UAMIZ!); Municipio de Atotonilco el Grande, Puente de Dios, $20^{\circ}18'08"$ N, $98^{\circ}47'22"$ W, 1700 m, 02 April 2012, Hornung-Leoni et al. 1344 \bigcirc (HGOM!); Municipio Cardonal, barranca de Tolantongo, $20^{\circ}38'8"$ N, $98^{\circ}59'27"$ W, 1791 m, 03 May 2012, Hornung-Leoni et al. 1354 (HGOM!).

Discussion:—We located two collections of *Hechtia epigyna*: the type, collected in Jaumave, Tamaulipas, and one deposited at GH, *H. W. von Rozynski 741* (leaf and staminate inflorescence), collected in "*Tamaulipas*, *Jaumave near Nogales*, *II. 1933*".




FIGURE 2. *Hechtia deceptrix.* **A.** Plants in habitat. **B.** Comparative size of a staminate inflorescence and rosette. **C.** Central origin of the inflorescence according to the strict sympodium growth pattern. **D.** Details of staminate flowers at anthesis. **E.** Staminate inflorescence showing position of branches and flowers arrangement. **F.** Pistillate flowers at anthesis. (Photographs by Claudia T. Hornung-Leoni).

The locality provided by *von Rozynski 741* took us to Nogales in the Municipality of Jaumave, at the edge of "Reserva de la Biosfera El Cielo" in Tamaulipas. Our search was fruitful and we found large populations of *Hechtia epigyna*: round rosettes with old, lateral staminate inflorescences and infructescences.




FIGURE 3. Hechtia deceptrix (A, E) **A.** Rosette showing the glabrous abaxial area and dark green color of leaves. **E.** Erect fruits (Based on *Zamudio et al. 13866*, UAMIZ). Hechtia epigyna (B, C, D, F). **B.** Rosette showing densely white lepidote adaxial surface and light green color of leaves. **C.** Lateral origin of inflorescence according to the pseudomonopodial growth pattern. **D.** Staminate flowers showing pink petals. **F.** Pendent fruits (Based on *Ramírez et al. 1956*, CICY). (Photographs: A, B, F by Ivón Ramírez-Morillo; C by Jacinto Treviño-Carreón; D by Michael Wisnev; E by Carlos Jiménez).

The first author also had the opportunity to observe plants named *Hechtia epigyna* in San Diego, California, in March 2014, long in cultivation, one of which at the time was in bloom bearing a lateral inflorescence with pink petals (Figure 3D) and presenting other features (vegetative and floral ones) that match well the protologue of *H. epigyna*; the available locality data for these cultivated plants indicated that they originally came from somewhere in Tamaulipas, Mexico. Overall, all the evidence indicates that *H. epigyna* is confined to Tamaulipas, and that both populations from Hidalgo represent the new species described in this article.

TABLE 1. Comparative features of *Hechtia deceptrix* and *H. epigyna*.

Characters	H. deceptrix	H. epigyna
Growth pattern	Strict sympodium with central (terminal; Figures 1A, 2C) inflorescence	Pseudomonopodial, with lateral inflorescence (Figure 3C)
Leaf adaxial surface	Glabrous (Figure 3A)	Finely white lepidote (Figure 3B)
Petal color at anthesis;	Greenish white to cream-white (Figures 2D-F)	Pink to white or white pink (Figure 3D)
Fruit orientation during dehiscence	Erect or ascending (Figure 3E)	Pendulous (Figure 3F)
Locality and elevation	Hidalgo, 1700–1800 m	Tamaulipas, 585–612 m
Physiographic subprovince on the Sierra Madre Oriental Province	Carso Huasteco	Gran Sierra Plegada

Hechtia deceptrix differs from H. epigyna in several important characters (Table 1, Figure 3): the most important one is that the former has central or terminal inflorescences or strict sympodium pattern (SPP) growth as defined by Ramírez et al. (2014) while H. epigyna has lateral inflorescences and pseudomonopodial growth pattern (SMP, Figure 3C). In this sense, H. epigyna forms part of the H. glomerata complex as defined by Jiménez (2011), whose members are distributed in several biotic provinces sensu Morrone (2014), namely: Mosquito (Honduras), Península de Yucatán, Tierras Altas de Chiapas, Sierra Madre Oriental, Altiplano Mexicano, Provincia Veracruzana, and Provincia de Tamaulipas, all draining chiefly into the Atlantic watershed of Megamexico. All taxa in the H. glomerata complex share a pseudomonopodial growth pattern. In addition, H. deceptrix has greenish-white petals in flowers of both sexes at anthesis and erect fruits, whereas H. epigyna has flowers with pink petals in both sexes and pendent fruits (Figure 3D, F).

Epigyny, shared by Hechtia deceptrix and H. epigyna, probably evolved twice in the genus as suggested by preliminary results of a phylogenetic study based on cpDNA and nuclear DNA (I. Ramírez, in prep.), where the H. glomerata complex sensu Jiménez (2011) is monophyletic.

IUCN Conservation assessment:—The conservation status of *Hechtia deceptrix* was assessed using the IUCN Red List Criteria (IUCN 2010). Because of the lack of hard population information, we relied mostly upon distributional data, namely, the set of B criteria, geographical distribution assessed both as B1 (extent of occurrence, EOO) or B2 (area of occupancy, AOO). To estimate distributional ranges, both extent of occurrence and area of occupancy, we used the GeoCat software (GeoCat 2014; Bachman *et al.* 2011). Using both B criteria the species ranks as CR (Critically Endangered), with an EOO of 20.127 km² and AOO of 8.000 km². The species is known from five collection points all near roadsides and most likely occurs as isolated populations on appropriate microniches in Hidalgo in the Sierra Madre Oriental Province and neighboring areas of the Faja Volcánica Transmexicana Province.

Acknowledgments

We are indebted to Evelyn Rios and Laura Rodríguez for field assistance when collecting in Tamaulipas, and to Gil Mendoza as well as Paula Moreno when collecting in Hidalgo. We thank the curators of the following herbaria B, GH, IEB, MEXU, MICH, MO, OAX, UAMIZ, UC, US, WU, and XAL for sending *Hechtia* material on loan. The first author is indebted to the Elizabeth Bascom Fellowship and the Missouri Botanical Garden, the DAAD-ANUIES, and the Klarff foundation for financial support to study the Bromeliaceae collection in the herbaria B, BM, K, MO, OXF, W, and WU. We are indebted to CONACyT for funding the project "Phylogeny, evolution and biogeography of *Hechtia* Klotzsch (Hechtioideae: Bromeliaceae)" (number 183281) granted to the IMRM. We would also like to thank PROMEP for the financial support to the project: "Distribución de las Bromeliaceae del Estado de Hidalgo" and to

FOMIX-CONACYT for funding the project "Diversidad del Estado de Hidalgo" second phase (95828) and third phase (191908) both granted to the CTHL. We also acknowledge the Universidad Autónoma de Tamaulipas for the financial support to the project: "Diversidad del género *Hechtia* (Bromeliaceae) en el Altiplano de Tamaulipas y Regiones Adyacentes" (PFI2014-16), granted to JTC. We also thank Silvia Hernández-Aguilar for handling the herbarium material and loans, José Luis Tapia Muñoz for compiling and maintaining a database of Mexican Bromeliaceae, and to Gustavo A. Romero-González (AMES), who supplied literature on the genus, facilitated the study of herbarium material at the Harvard University Herbaria, and reviewed the English version of this paper. Germán Carnevali (CICY) reviewed a late draft of the manuscript. Robert Kopfstein, Andy Siekkenen, Dan Kinnard, Eloise Lau, and Pamela Koide-Hyatt, members of the San Diego Bromeliad and Saddleback Valley Bromeliad Societies, kindly showed the first author the true identity of *Hechtia epigyna*. We are grateful to Michael Wisnev for sending pictures of *Hechtia epigyna* in bloom, cultivated at the Huntington Botanical Garden, to Carlos Jiménez Nah for the photographs of the specimens of the new species deposited at Herbarium UAMIZ, to Jorge A. González Martínez for the illustration of the new species, and, finally, to Eric Gouda for editorial comments and to two anonymous reviewers for observations and suggestions that greatly improved the text.

References

Anonymous (1992) *Síntesis geográfica del estado de Hidalgo*. Instituto Nacional de Estadística, Geografía e Informática. Aguascalientes, México, 134 pp.

Bachman, S., Moat, J., Hill A.W., de la Torre, J. & Scott, B. (2011) Supporting Red List threat assessments with GeoCAT: geospatial conservation assessment tool. *In:* Smith, V. & Penev, L. (Eds.) e-Infrastructures for data publishing in biodiversity science. *ZooKeys* 150: 117–126.

Bartlett, H.H. (1935) Various Palmae corypheae of Central America and Mexico. *Publications of the Carnegie Institution of Washington* 461: 27–42.

Buxbaum, F. (1961) Die Entwicklungslinien der tribus Pachyceraeae F. Buxb. (Cactaceae-Ceroideae). Botanische Studien 12: 1–107.

Byles, R.S. & Rowley, G.D. (1957) *Pilosocereus* Byl. & Row. nom. gen. nov. (Cactaceae). Cactus and Succulent Journal of Great Britain 19: 66–69.

Console, M. (1897) Myrtillocactus, nuovo genere di Cactaceae. Bollettino delle Reale Orto Botanico di Palermo 1: 8-10.

Espejo, A., López-Ferrari, A.R., Ramirez Morillo, I., Holst, B.K., Luther, H. & Till, W. (2004) Checklist of Mexican Bromeliaceae with notes on species distribution and levels of endemism. *Selbyana* 25: 33–86.

Espejo, A., López-Ferrari, A.R. & Zamudio, S. (2010) Reencuentro con *Hechtia epigyna* Harms (Bromeliaceae). *Acta Botanica Mexicana* 90: 11–18.

GeoCat (2014) Geospatial Conservation Assessmente Tool. All Rights Reserved.

Harms, H.A.T. (1935) Bromeliaceae novae V. Notizblatt des Botanischen Gartens und Museums zu Berlin-Dahlem 12: 525-539.

Haworth, A.H. (1812) Synopsis plantarum succulentarum. Richardi Taylor et Soch, London, 334 pp.

Hooker, W.J. (1856) Agave celsii, Cels's Agave. Botanical Magazine 82: t4934.

IUCN (2010) *The IUCN red list of threatened species*, version 2010.4. IUCN Red List Unit, Cambridge U.K. Available from: http://www.iucnredlist.org/ (accessed 19 May 2014)

Jiménez, C.F. (2011) Sistemática del complejo Hechtia glomerata Zucc. (Bromeliaceae). Tesis. Instituto Tecnológico de Conkal, Conkal, Yucatán, 157 pp.

Karwinsky von Karwin, W.F.v. & Zuccarini, J.G. (1833) Fourcroya longaeva. Nova Acta Physico-medica Academiae Caesareae Leopoldino-Carolinae Naturae Curiosorum Exhibentia Ephemerides sive Observationes Historias et Experimenta 16: 659–679, T 49–51.

Klotzsch, J.F. (1835) Hechtia, eine neue Gattung der Bromeliaceen. Allgemeine Gartenzeitung 3: 401–403.

Kunth, K.S. (1850) Enumeratio plantarum omnium hucusque cognitarum: secundum familias naturales disposita, adjectis characteribus, differentiis et synonymis. Sumtibus J.G. Cottae, Stutgardiae et Tubingae, 908 pp. http://dx.doi.org/10.5962/bhl.title.67381

Lemaire, Ch. (1856) Plantes Recommandées (espèces rares ou novelles). L'Illustration Horticole 3 (Misc.): 88-94.

Lindley, J. (1843) Miscellaneous matters. Edwards's Botanical Register 29: 1–85.

Mansfeld, P.A. (2012) *Hugo Baum: Die Lebengeschichteines deutsschen Botanikers*. Books on Demand GmbH, Hamburgo, Germany, 71 pp.

Mez, C. (1896) Bromeliaceae. In: De Candolle, A.L.P.P. & De Candolle, A.C.P. (Eds.) Monographiae Phanerogamarum Prodromi nunc

- continuatio, nunc revisio, vol. 9. Sumptibus G. Masson, Paris, 990 pp.
- Mez, C. (1916) Additamenta monographica 1916. Repertorium Specierum Novarum Regni Vegetabilis 14: 241-256.
- Morrone, J.J. (2014) *Biogeographical regionalization of the Neotropical region. Zootaxa* 3782 (1): 1–110. http://dx.doi.org/10.11646/zootaxa.3782.1.1
- Pfeiffer, L.G.K. (1837) Enumeratio diagnostica cactearum hucusque cognitarum. Berolini, L. Oehmigke, 192 pp. http://dx.doi.org/10.5962/bhl.title.15207
- Puig, H. (1991) *Vegetación de la Huasteca México*. Institut Francais de Recherche Scientifique pour le Développement en Coopération (ORSTOM) e Instituto de Ecología A.C., México, D.F., 625 pp.
- Ramírez-Morillo, I. (2008) A new *Hechtia* Klotzsch (Bromeliaceae) from the states of Querétaro and Hidalgo, Mexico. *Acta Botanica Mexicana* 85: 63–74.
- Ramírez-Morillo, I., Jiménez, C.F., Carnevali Fernández-Concha, G. & Pinzón, J.P. (2014) Three new species and growth patterns in *Hechtia* (Bromeliaceae: Hechtioideae). *Phytotaxa* 178 (2): 113–127. http://dx.doi.org/10.11646/phytotaxa.178.2.3
- Röpert, D. (Ed.) (2000) Digital specimen images at the Herbarium Berolinense. Available from: http://ww2.bgbm.org/herbarium/ (accessed 24 November 2014)
- Salm-Dyck, J.F.M.A.H. (1859) Bemerkugen über die Gattungen *Agave* und *Furcroya* nebst Beschreibung einiger neuen Arten. *Bonplandia* 7: 85–96.
- Schlechtendal, D.F.L. (1838) Vorläufige Nachricht über die mexicanischen Coniferen vom Herausgeber. Linnaea 12: 484–496.
- Schlechtendal, D.F.L. (1845) Plantae Leiboldianae, Monocotyleae reliquae. Linnaea 18: 410-456.
- Smith, L.B. (1937) Studies in Bromeliaceae-VIII. Contributions from the Gray Herbarium of Harvard University 117: 3–33.
- Smith, L.B. (1938) Bromeliaceae. North American Flora 19: 61-228.
- Weber, F.A.C. (1897) Gesamtbeschreibung der Kakteen 3: 129–192.
- Zuccarini, J.G. (1840) Plantarum cognitarum vel minus cognitarum. *Abhandlungen der Mathematisch-Physikalischen Classe der Königlich Bayerischen Akademie der Wissenschaften* 3: 219–252.