

Article



http://dx.doi.org/10.11646/phytotaxa.221.1.7

A new natural hybrid of *Sphagneticola* (Asteraceae, Heliantheae) from Guangdong, China

HUI-MIN LI^{1,2}, CHEN REN¹, QIN-ER YANG¹ & QIONG YUAN^{1*}

- ¹Key Lab of Plant Resources Conservation and Sustainable Utilization, South China Botanical Garden, Chinese Academy of Sciences, CN-510650, Guangzhou, China
- ²University of Chinese Academy of Sciences, CN-100049, Beijing, China
- *Author for correspondence: e-mail: yuanqiong@scib.ac.cn

Abstract

A new natural hybrid, $Sphagneticola \times guangdongensis$ (Asteraceae, Heliantheae), is described and illustrated. Its chromosome number was revealed to be 2n = 53, lending strong support for its hybridity and parental origin (S. calendulacea with 2n = 50 and S. trilobata with 2n = 56) as previously already confirmed by evidence from morphology and molecular data.

Keywords: chromosome number, invasive species, parental origin

Introduction

Sphagneticola Hoffmann (1900: 36) (Asteraceae-Heliantheae) is a small genus of four species that are common at lower elevations in the tropical and subtropical regions of the world (though not known to occur in Africa), including S. brachycarpa (Baker 1884: 181) Pruski (1996: 411), S. calendulacea (Linnaeus 1753: 902) Pruski (1996: 411), S. gracilis (Richard 1807: 490) Pruski (1996: 412), and S. trilobata (Linnaeus 1759: 1233) Pruski (Pruski 1996: 412). Among them, the widespread Asian S. calendulacea is the only species native to China (Fujian, Guangong, Liaoning, Taiwan). Sphagneticola trilobata, native to the New World tropics but widespread in the Old World tropics, was originally cultivated as an ornamental ground cover in China but now has become an invasive species at least in Fujian, Guangdong, Guangxi, and Taiwan (Chen & Head 2011).

Recently, a new natural hybrid between *Sphagneticola calendulacea* and *S. trilobata* was discovered from Guangdong in south China (Wu et al. 2013; Ni et al. 2014). Evidence from morphology and molecular data (microsatellite and nrITS sequences) has strongly confirmed the parentage of the hybrid, with *S. calendulacea* as the maternal parent (ovule donor) and *S. trilobata* as the paternal parent (pollen donor) (Wu et al. 2013). The new hybrid is of potential invasiveness, appearing to be an equal competitor to its invasive parent *S. trilobata* and tending to sweep out rapidly its native parent *S. calendulacea* (Wu et al. 2013; Ni et al. 2014).

This new hybrid, however, has not as yet been formally named and described, causing much inconvenience in communication. In this paper, we name and describe the hybrid to facilitate communication, and report its chromosome number and chromosome morphology to provide cytological evidence for its parental origin.

Sphagneticola × *guangdongensis* Q. Yuan, **nothosp. nov.** (Figs. 1 & 2)

Type:—CHINA. Guangdong: Guangzhou, Tianhe District, Longdong, South China Botanical Garden, 23°11′38.24′′N, 113°21′38.24′′E, 28 m, 8 July 2012, *Q. Yuan & C. Ren 525* (holotype IBSC); isotype IBSC).

Herbs, perennial, procumbent. Stems subglabrous or strigose. Leaves opposite, sessile or shortly petiolate; blade 3-lobed, oblong, (2–)5–8 cm long, (0.8–)1.5–2.5 cm broad, papery, sparsely strigose on both surfaces, base cuneate, apex acuminate, margin remotely serrulate. Capitula solitary on elongate peduncle, radiate; peduncle 6–15 cm long, strigose; involucre hemispheric, green; phyllaries 9–11, lanceolate, 2-seriate, subequal, 9–11 mm long, strigose, apex

acute. Ray florets 1-seriate, yellow; corolla 1.0–1.2 cm long, 3–4 mm broad, 2- or 3-dentate. Disk florets numerous, yellow; corolla 4–5 mm long, 5-lobed. Achenes unknown.




FIGURE 1. Holotype sheet of *Sphagneticola* × guangdongensis.

Cytology:—One population from Guangzhou, Guandong, China (voucher: *Q. Yuan & C. Ren 525*, IBSC) was cytologically examined. Root tips were pretreated in 0.1% colchicine at about 20° for 3 h, fixed in Carnoy I (glacial

acetic acid: absolute ethanol = 1:3) at 4° for 30 min, then they were macerated in 1:1 mixture of 1 M HCl and 45% acetic acid at 37° for 45 min, and stained and squashed in Carbol fuchsin. Karyotype formula was based on measurements of metaphase chromosomes of three cells. The symbols used to describe the karyotype followed Levan *et al.* (1964).




FIGURE 2. *Sphagneticola* × guangdongensis in the wild. **A.** Habitat. **B–C.** Habit. **D.** Capitulum (top view). **E.** Capitulum (bottom view). **F.** Disk florets. **G.** Ray florets. Photos by Q. Yuan.

The chromosome number of *Sphagneticola* \times *guangdongensis* was 2n = 53 (Fig. 3A). The karyotype was formulated as 2n = 53 = 21 sm + 30 m + 2 st (Fig. 3B).

Distribution and habitat:—*Sphagneticola* × *guangdongensis* is currently known from Guangdong (Foshan, Guangzhou, Zhaoqing, Zhuhai) in south China (Wu *et al.* 2013; this study) (Fig. 4). It grows at riverbanks, coastlands and other moist habitats at lower elevations (20–160 m).

Phenology:—Flowering almost all year round, but in full blossom in April; fruiting plants not seen.

Etymology:—The specific epithet is derived from Guangdong, a province in south China where the new hybrid is currently known to occur.

Additional specimens examined (paratypes):—CHINA. Guangdong: Foshan, Shanshui District, riverbank, 5 m, 27 April 2011, *Q. Yuan 22* (IBSC), 23 (IBSC), 36 (IBSC); Guangzhou, Tianhe District, Longdong, pond side, 28 m, 26 May 2015, *H. M. Li* 5 (IBSC).

Discussion:—Sphagneticola × guangdongensis is intermediate between S. calendulacea and S. trilobata in leaf shape (Fig. 5). It differs from its parental species by the leaves 3-lobed and oblong (vs. often entire or sparsely serrulate, oblong to oblong-lanceolate in S. calendulacea and 3-lobed, ovate in S. trilobata, respectively).

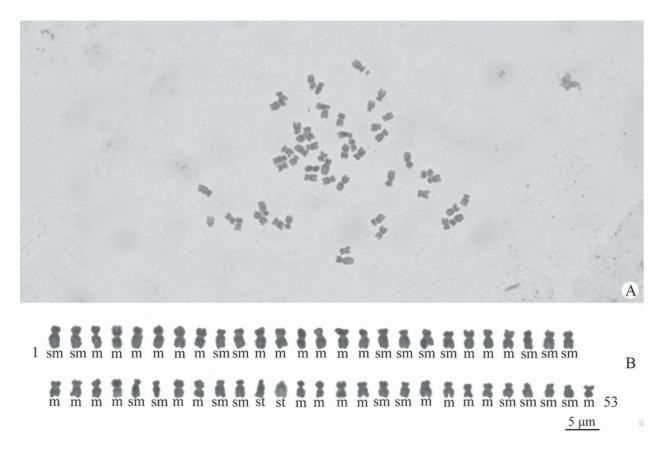


FIGURE 3. Mitotic metaphase chromosomes (A) and karyotype (B) of Sphagneticola × guangdongensis, both same scale.

Our cytological study lends strong support for the hybridity and parental origin of *Sphagneticola* \times *guangdongensis*. The maternal parent *S. calendulacea* has 2n = 50, the paternal parent *S. trilobata* has 2n = 56 (Ren *et al.* 2012), and the new hybrid has 2n = 53 (this study), indicating that 25 chromosomes in the hybrid come from *S. calendulacea* while the remaining 28 come from *S. trilobata*.

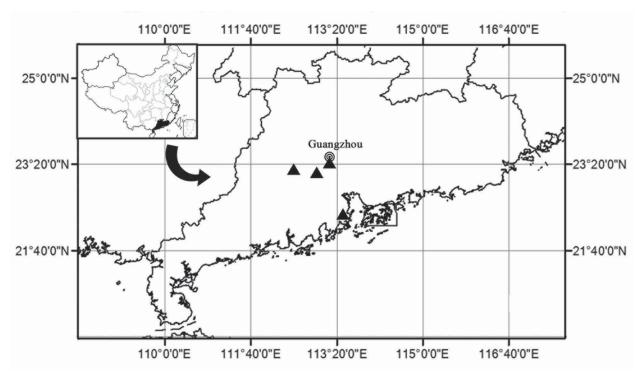


FIGURE 4. Distribution of *Sphagneticola* × guangdongensis (▲).




FIGURE 5. Leaf morphology in *Sphagneticola* × guangdongensis (**B**) and its two parent species, *S. trilobata* (**A**) and *S. calendulacea* (**C**). **A** from H. M. Li 4 (IBSC), **B** from *Q. Yuan & C. Ren 525* (IBSC), and **C** from *Q. Yuan 17*.

Acknowledgements

We thank curators of IBSC for allowing us to examine specimens. This work was supported by the Nation Natural Science Foundation of China (grant nos.: 31170186, 30970183).

References

Baker, J.G. (1884) Compositae IV. In: Martius C.F.P. von (Ed.) Flora Brasiliensis, vol. 6, pars III. Munich, pp. 135-442.

Chen, Y.S. & Head, D.J.N. (2011) *Sphagneticola* O. Hoffmann. *In*: Wu, Z.Y. & Raven, P.H. (Eds.) *Flora of China*, vols. 20–21. Science Press, Beijing & Missouri Botanical Garden Press, St. Louis, pp. 870–871.

Hoffmann, O. (1900) *Sphagneticola*, novum genus Compositarum-Helianthoidearum-Coreopsidearum. *Notizblatt des Königlichen Botanischen Gartens und Museums zu Berlin* 3: 36.

http://dx.doi.org/10.2307/3994186

Linnaeus, C. (1753) Species Plantarum, vol. 1. Laurentius Salvius, Stockholm, 1200 pp.

Linnaeus, C. (1759) Systema Naturae, ed. 10, vol. 2. Laurentius Salvius, Stockholm, pp. 825-1384.

Ni, G.N., Zhao, P., Wu, W., Lu, X.K., Zhao, X.H., Zhou, L.W. & Niu, J.F. (2014) A hybrid of the invasive plant *Sphagneticola trilobata* has similar competitive ability but different response to nitrogen deposition compared to parent. *Ecological Research* 29: 331–339. http://dx.doi.org/10.1007/s11284-014-1130-9

Pruski, J.F. (1996) Compositae of the Guayana highland—XI. *Tuberculocarpus* gen. nov. and some other Ecliptinae (Heliantheae). *Novon* 6: 404–418.

http://dx.doi.org/10.2307/3392050

Ren, C., Sun, J.J. & Yuan, Q. (2012) Cytology of *Sphagneticola* and *Wollastonia*, two genera in Heliantheae, Asteraceae. *Journal of Tropical and Subtropical Botany* 20: 107–113.

Richard, A. (1807) Wedelia. In: Persoon, C.H. (Ed.) Synopsis Plantarum, vol. 2. C. F. Cramerum, Paris, p. 490.

Wu, W., Zhou, R.C., Ni, G.N., Shen, H. & Ge, X.J. (2013) Is a new invasive herb emerging? Molecular confirmation and preliminary evaluation of natural hybridization between the invasive Sphagneticola trilobata (Asteraceae) and its native congener S. calendulacea in South China. Biological Invasions 15: 75-88. http://dx.doi.org/10.1007/s10530-012-0269-y