

Article



http://dx.doi.org/10.11646/phytotaxa.156.5.1

Molecular phylogenetics of Neotropical *Cyanaeorchis* (Cymbidieae, Epidendroideae, Orchidaceae): geographical rather than morphological similarities plus a new species

JOÃO A. N. BATISTA¹, ANA CAROLINA M. MOTA¹, KARINA PROITE¹, LUCIANO DE BEM BIANCHETTI², GUSTAVO A. ROMERO-GONZÁLEZ³, HÉCTOR M. H. ESPINOZA⁴ & GERARDO A. SALAZAR⁴

Abstract

We investigated the phylogenetic placement of *Cyanaeorchis* and selected representatives of the tribe Cymbidieae based on nuclear (ITS) and plastid (*matK-trnK* and *rbcL*) DNA sequences. Bayesian and parsimony analyses of separate and combined datasets were largely congruent with each other and showed that the Neotropical *Cyanaeorchis* does not belongs in the predominantly Old World subtribe Eulophiinae, where it has previously been placed. Instead, it is strongly supported as a sister to *Grobya* in Catasetinae. Because Catasetinae are Neotropical and there are no unequivocal morphological similarities between *Cyanaeorchis* and other genera in the subtribe, this relationship reflects a geographical rather than morphological similarity and suggest habitat-driven local diversification. Specimens from central Brazil formerly identified as *Cyanaeorchis minor* are shown to be a distinct species, described here as *C. praetermissa*. Niche modeling indicates that *C. praetermissa* and *C. minor* have different distributions and ecological niches, whereas a third species, *C. arundinae* has broader climatic tolerances and a distribution that encompasses those of the other two species. The distribution of the genus is also predicted to include Bolivia, the states of Rio de Janeiro, Espirito Santo and several areas in northeastern Brazil, from where no collections are currently known.

Introduction

Cyanaeorchis Barbosa Rodrigues (1877: 112) is a small genus of two species distributed from the Espinhaço range in the state of Bahia in northeastern Brazil to central, southeastern and southern Brazil, Argentina and Paraguay. Species of Cyanaeorchis are terrestrial and found in humid grasslands, permanent swamps and marshes, usually from 600 to 1700 m, but also near sea level at latitudes greater than 27° S. Flowering is mainly from October to January, from the beginning to the peak of the rainy season. Plants of Cyanaeorchis have distinct growth and dormancy phases - a new vegetative shoot, leaves and terminal flowers are produced in the rainy season during the spring and summer. During the dry season or winter, the aerial parts wither and the plant survives as a short underground stem with roots, which makes possible a new cycle of growth in the following rainy season.

The first species of *Cyanaeorchis* was originally described as *Eulophia arundinae* Reichenbach (1850: 854). Barbosa Rodrigues recognized a series of differences with *Eulophia* and proposed the genus *Cyanaeorchis*. The main distinctive characters were the terminal inflorescence, four pollinia and the lack of a spur on the labellum in *Cyanaeorchis*. Cogniaux (1898–1902) and Hoehne (1942) accepted and summarized knowledge of the genus.

¹Universidade Federal de Minas Gerais, Departamento de Botânica, Av. Antônio Carlos 6627, Pampulha, C.P. 486, Belo Horizonte, MG, 31270-910, Brazil; email: janb@icb.ufmg.br

²Embrapa Recursos Genéticos e Biotecnologia, Parque Estação Biológica, Final Av. W5 Norte, C.P. 02372, Brasília, DF, 70770-901, Brazil

³Oakes Ames Orchid Herbarium, Harvard University Herbaria, 22 Divinity Avenue, Cambridge, Massachusetts 02138, USA ⁴Departamento de Botánica, Instituto de Biología, Universidad Nacional Autónoma de Mexico, Apartado Postal 70-367, 04510 Mexico, D.F., Mexico

Phylogenetic placement of *Cyanaeorchis* has been unclear. Since Reichenbach (1850), most authors have considere it to have some relationship to *Eulophia* Brown in Lindley (1821a: 573) and the corresponding subtribe, usually Eulophiinae Bentham (1881: 287) (Dressler 1981, 1993, Chase *et al.* 2003, Pridgeon *et al.* 2009). Szlachetko (1995, 2003) included *Cyanaeorchis* in Cymbidiinae Bentham (1881: 287), but that version of Cymbidiinae partially corresponds to what was defined as Eulophiinae by other authors. In contrast to other authors, Schlechter (1915) placed *Cyanaeorchis* in Polystachyinae Schlechter (1915: 292), which included *Ansellia* Lindley (1844: 12), *Polystachya* Hooker (1824: 103) and *Galeandra* Lindley in Lindley & Bauer (1830: 8), whereas *Eulophia* was placed in Cyrtopodiinae Bentham (1881: 288) along with *Geodorum* Jackson (1811: 626), *Eulophiopsis* Pfitzer (1877: 105), now considered a synonym of *Graphorkis* Thouars (1809: 318), *Eulophiella* Linden & Rolfe (1892: 29), *Cyrtopodium* Brown (1813: 216), *Govenia* Lindley (1832: 153) and *Warrea* Lindley (1843a: 14).

Dressler (1993) was the first author to formally include Cyanaeorchis in Eulophiinae, but his morphological characterization of the subtribe did not match the morphological characters of Cyanaeorchis. Pridgeon et al. (2009) kept Cyanaeorchis in Eulophiinae and presented an expanded circumscription of the subtribe. However, beyond the general similarity between the flowers of Cyanaeorchis and some species of Eulophia, there are no clear, unequivocal morphological characters that link Cyanaeorchis to Eulophia or any other genus of Eulophiinae. For instance, Eulophiinae generally have pseudobulbs or an underground rhizomatous perennating organ (but not in Acrolophia Pfitzer 1887: 59), a lateral inflorescence (terminal in Acrolophia), two pollinia and a conspicuous stipe, whereas Cyanaeorchis has no pseudobulbs, a terminal inflorescence, four pollinia and an inconspicuous stipe. Another difference is found in distribution. Cyanaeorchis is restricted to the New World, in Brazil, Paraguay and northern Argentina, whereas Eulophiinae are predominantly Afro-Madagascan with extensions into tropical Asia, Australasia (Pridgeon et al. 2009) and a few (perhaps only three if Cyanaeorchis is excluded) in the American tropics. A few species of Eulophia and Oeceoclades (Eulophiinae) also occur in the New World, but these genera are mainly African, and in most cases, the same species, Eulophia alta (Linnaeus 1767: 594) Fawcett & Rendle (1910: 112) and Eulophia ruwenzoriensis Rendle (1895: 166), occurs in both continents, suggesting a recent longdistance dispersal from Africa to the New World. Oeceoclades maculata (Lindley 1821b: 15) Lindley (1833: 237) is a recently introduced invasive. These discrepancies raised doubts about phylogenetic placement of Cyanaeorchis.

Until recently, material of *Cyanaeorchis* had not been available for DNA studies, precluding a phylogenetic analysis of the genus using molecular data. Recent collections of the genus were few, and none had included samples for DNA extraction. Here, we report a phylogenetic analysis of *Cyanaeorchis* and selected representatives of tribe Cymbidieae Pfitzer (1887: 105) based on nuclear (ITS) and plastid (*matK-trnK* and *rbcL*) DNA sequences. Furthermore, specimens from central Brazil previously identified as *Cyanaeorchis minor* Schlechter (1920: 332) were found to represent a distinct new species, which is described here.

Material and methods

Taxonomic sampling for phylogenetic analysis

Because the phylogenetic position of *Cyanaeorchis* in Eulophiinae was uncertain, our ingroup consisted in selected species of most other subtribes of Cymbidieae. Exemplars of all species of *Cyanaeorchis* and representative species of most subtribes of Cymbidieae recognized by Pridgeon *et al.* (2009), namely Catasetinae Lindley (1843b: 22), Coeliopsidinae Szlachetko (1995: 97), Cymbidiinae, Cyrtopodinae, Eriopsidinae Szlachetko (1995: 94), Eulophiinae, Maxillariinae Bentham (1881: 288), Oncidiinae Bentham (1881: 288), Stanhopeinae Bentham (1881: 288) and Zygopetalinae Schlechter (1915: 417), except Vargasiellinae Schweinfurth in Romero & Carnevali (1993: 79), were analyzed in this study. Species of *Polystachya* (Vandeae Lindley (1826: 14), Polystachyinae) and *Phalaenopsis* Blume (1825: 294) (Vandeae, Aeridinae Pfitzer 1887: 108) were used as outgroups. Selection of outgroups was based on the phylogenetic analysis of Cameron *et al.* (1999), which placed the clade Epidendrae–Vandae as sister to Cymbidieae. The same outgroups were also used in the phylogenetic analyses of Cymbidieae of Pridgeon *et al.* (2009). Except for the *Cyanaeorchis* sequences obtained for this study, all sequences used in this analysis were downloaded from GenBank. Accession numbers are provided in Table 1.

TABLE 1. GenBank accession numbers for the sequences analysed in this study.

| | ITS | matK–trnK | rbcL |
|--|----------|-----------|-----------|
| Outgroup | | | |
| Phalaenopsis aphrodite Rchb.f. | AY391543 | NC_007499 | NC_007499 |
| Polystachya cultriformis (Thouars) Lindl. ex Spreng. | GU556643 | GQ145124 | - |
| Polystachya pubescens (Lindl.) Rchb.f. | HM018554 | GQ145180 | AF074222 |
| Catasetinae | | | |
| Catasetum expansum Rchb.f. | - | AF263637 | AF074121 |
| Catasetum fimbriatum (C.Morren) Lindl. | EU441210 | - | - |
| Catasetum luridum (Link) Lindl. | EU877155 | - | - |
| Catasetum planiceps Lindl. | - | EF079266 | - |
| Catasetum saccatum Lindl. | EU441204 | - | - |
| Catasetum sp. | - | EF065571 | - |
| Clowesia warczewitzii (Lindl. & Paxton) Dodson | - | EU214146 | - |
| Clowesia sp. | JF69204 | - | - |
| Cyanaeorchis arundinae (Rchb.f.) Barb.Rodr. (RS) | KF771817 | KF771821 | KF771825 |
| Cyanaeorchis arundinae (Rchb.f.) Barb.Rodr. (MG) | KF771816 | KF771820 | - |
| Cyanaeorchis minor Schltr. | KF771818 | KF771822 | KF771824 |
| Cyanaeorchis praetermissa J.A.N.Bat. & Bianch. | KF771819 | KF771823 | KF771826 |
| Cycnoches egertonianum Bateman | - | AY368401 | AY368355 |
| Cycnoches sp. | JF691909 | - | - |
| Dressleria dilecta (Rchb.f.) Dodson | AF239411 | EF079265 | - |
| Dressleria eburnea (Rolfe) Dodson | - | - | AF074153 |
| Dressleria sp. | - | AY368406 | - |
| Galeandra beyrichii Rchb.f. | EU877151 | - | - |
| Galeandra blanchetii E.S.Rand | EU877140 | - | - |
| Galeandra devoniana M.R.Schomb. ex Lindl. | EU877142 | AY368408 | AF074171 |
| Grobya amherstiae Lindl. | EU877158 | - | - |
| Grobya galeata Lindl. | AF470487 | AF470457 | AY370655 |
| Mormodes vinacea Hoehne | - | EF079252 | - |
| Mormodes sp. | - | - | AF074196 |
| Coeliopsidinae | | | |
| Coeliopsis hyacinthosma Rchb.f. | AF239344 | EF065564 | - |
| Lycomormium fiskei H.R.Sweet | AF239345 | - | - |
| Lycomormium squalidum (Poepp. & Endl.) Rchb.f. | - | AY368414 | AF074186 |
| Peristeria elata Hook. | AF239346 | - | - |
| Cymbidiinae | | | |
| Acriopsis javanica Reinw. ex Blume | AF470492 | AF470462 | - |
| Acriopsis sp. | - | - | AY368350 |
| Ansellia africana Lindl. | AF470491 | AF470461 | EU213445 |
| Cymbidium aloifolium (L.) Sw. | JN114485 | AF470485 | - |
| Cymbidium cyperifolium Wall. ex Lindl. | AF284719 | - | - |
| Cymbidium eburneum Lindl. | JF729012 | AF470470 | AY368356 |

..... continued on the next page

TABLE 1 (continued)

| | ITS | matK–trnK | rbcL |
|---|----------|-----------|----------|
| Cymbidium elegans Lindl. | AF284712 | AF470478 | - |
| Cymbidium ensifolium (L.) Sw. | AF470512 | AF470464 | AF074141 |
| Dipodium paludosum (Griff.) Rchb.f. | - | EF079261 | - |
| Grammatophyllum speciosum Blume | AF470488 | AF239510 | AF074176 |
| Grammatophyllum papuanum J.J.Sm. | - | EF079262 | - |
| Graphorkis lurida (Sw.) Kuntze | - | AY368410 | AY368359 |
| Thecostele alata (Roxb.) E.C.Parish & Rchb.f. | - | - | AY368371 |
| Thecostele sp. | - | AY368431 | - |
| Cyrtopodiinae | | | |
| Cyrtopodium aliciae L.Linden & Rolfe | EU877156 | - | - |
| Cyrtopodium andersonii (Lamb. ex Andrews) R.Br. | AF470490 | EF079263 | AF074143 |
| Cyrtopodium punctatum (L.) Lindl. | AF239412 | AF239508 | AF074144 |
| Eriopsidinae | | | |
| Eriopsis biloba Lindl. | DQ461788 | DQ210866 | AF074167 |
| Eriopsis rutidobulbon Hook. | AF239410 | - | - |
| Eriopsis sceptrum Rchb.f. & Warsz. | - | EF079253 | - |
| Eulophiinae | | | |
| Cymbidiella pardalina (Rchb.f.) Garay | AF470489 | AF470459 | - |
| Eulophia alta (L.) Fawc. & Rendle | EU877157 | - | - |
| Eulophia graminea Lindl. | FJ565666 | FJ565159 | - |
| Eulophia guineensis Lindl. | AF239413 | AF239509 | - |
| Eulophia petersii (Rchb.f.) Rchb.f. | - | EF079257 | AF264167 |
| Eulophia ruwenzoriensis Rendle | EU877159 | - | - |
| Eulophia spectabilis (Dennst.) Suresh | - | JN004438 | AF074170 |
| Eulophia streptopetala Lindl. | - | EF079258 | AM235039 |
| Eulophia zollingeri (Rchb.f.) J.J.Sm. | AB306313 | - | - |
| Eulophia flava (Lindl.) Hook.f. | - | JN004435 | JN005457 |
| Geodorum densiflorum (Lam.) Schltr. | AF284726 | JN004443 | JN005467 |
| Deceoclades rauhii (Senghas) Garay & P.Taylor | - | EF079260 | - |
| Oeceoclades saundersiana (Rchb.f.) Garay & P.Taylor | - | AY368422 | AY368366 |
| Deceoclades maculata (Lindl.) Lindl. | - | JQ588555 | JQ593044 |
| Maxillariinae | | | |
| Bifrenaria aureofulva Lindl. | AY063426 | - | - |
| Bifrenaria tyrianthina (Lodd. ex Loudon) Rchb.f. | DQ210235 | DQ210752 | - |
| Bifrenaria harrisoniae (Hook.) Rchb.f. | - | - | AF074112 |
| Bifrenaria tetragona (Lindl.) Schltr. | - | DQ210751 | - |
| Cryptocentrum peruvianum (Cogn.) C.Schweinf. | DQ210321 | DQ210820 | AF074139 |
| Lycaste cruenta (Lindl.) Lindl. | AF239342 | AF239438 | AF074185 |
| Mormolyca polyphylla Garay & Wirth | DQ210534 | DQ211009 | - |
| Rudolfiella floribunda (Schltr.) Hoehne | DQ210394 | DQ210881 | - |
| Rudolfiella sp. | - | - | FJ534212 |

..... continued on the next page

TABLE 1 (continued)

| | ITS | matK–trnK | rbcL |
|--|----------|-----------|----------|
| Xylobium squalens (Lindl.) Lindl. | EF079427 | EF079255 | - |
| <i>Xylobium</i> sp. | - | - | AF074245 |
| Oncidiinae | | | |
| Comparettia falcata Poepp. & Endl. | FJ565262 | FJ563869 | FJ534237 |
| Gomesa crispa (Lindl.) Klotzsch ex Rchb.f. | FJ565415 | FJ564906 | - |
| Gomesa echinata (Barb.Rodr.) M.W.Chase & N.H.Williams | FJ565406 | FJ564897 | - |
| Gomesa flexuosa (Lodd.) M.W.Chase & N.H.Williams | - | - | FJ534252 |
| Lockhartia amoena Endres & Rchb.f. | EF079418 | FJ564686 | - |
| ockhartia micranta Rchb.f. | - | - | FJ534134 |
| Miltonia flavescens (Lindl.) Lindl. | FJ565256 | FJ563862 | - |
| Oncidium altissimum (Jacq.) Sw. | FJ565295 | FJ563914 | FJ534170 |
| Ornithocephalus bicornisLindl. | - | FJ565126 | FJ534228 |
| Ornithocephalus inflexus Lindl. | AF350507 | - | - |
| Trichocentrum cebolleta (Jacq.) M.W.Chase & N.H.Williams | FJ565669 | - | - |
| richocentrum longicalcaratum Rolfe | FJ565524 | FJ565007 | - |
| Stanhopeinae | | | |
| Acineta superba (Kunth) Rchb.f. | AF239379 | - | - |
| Acineta chrysantha (C.Morren) Lindl. | - | AF263619 | AF074102 |
| Coryanthes macrantha (Hook.) Hook. | AF239359 | - | - |
| Coryanthes verrucolineata G.Gerlach | - | AY368398 | AF074134 |
| Gongora amparoana Schltr. | - | AY368409 | AY368358 |
| Gongora armeniaca (Lindl.) Rchb.f. | AF239386 | - | - |
| Gongora galeata (Lindl.) Rchb.f. | - | EF079251 | - |
| Gongora sphaerica Jenny | AF239388 | - | - |
| Houlletia sanderi Rolfe | AF239371 | EF065562 | AF074178 |
| Houlletia wallisii Linden & Rchb.f. | AF239369 | - | - |
| Stanhopea cirrhata Lindl. | AF239368 | - | - |
| Stanhopeae cornuta Lem. | - | - | AF074230 |
| Stanhopea jenischiana F.Kramer ex Rchb.f. | - | FJ565129 | - |
| Stanhopea tigrina Bateman ex Lindl. | FJ565224 | AY368430 | - |
| Lygopetalinae | | | |
| Cryptarrhena lunata R.Br. | AY870081 | - | - |
| Cryptarrhena sp. | - | AY368399 | AF074138 |
| Dichaea riopalenquensis Dodson | EU123594 | EU123657 | AF074149 |
| Huntleya wallisii (Rchb.f.) Rolfe | AY870074 | EU123674 | - |
| Huntleya heteroclita (Poepp. & Endl.) Garay | - | - | AF074179 |
| Koellensteinia graminea (Lindl.) Rchb.f. | AY870102 | AY870003 | AF074182 |
| Promenaea ovatiloba (Klinge) Cogn. | AY870100 | AY368428 | AY368369 |
| Zygopetalum maculatum (Kunth) Garay | AY870097 | AY869998 | AF074246 |
| Zygopetalum maxillare Lodd. | AY870095 | EF079242 | - |

Molecular markers

Nucleotide sequences from one nuclear genome region (ITS) and three plastid regions (matK, trnK 3' intron and rbcL) were used in analyses. Amplifications of ITS were performed with primers 17SE and 26SE (Sun et al. 1994). The plastid DNA regions included the partial sequence of the *matK* gene, the complete sequence of the *trnK* 3' intron, and the complete sequence of the *rbcL* gene. The partial sequence of the *matK* gene and flanking region of the trnK 3' intron were amplified with primers 390F (5'-CGATCTATTCATTCAATATTTC-3') and 2R (5'-CCCGGAACTAGTCGGATG-3'). The rbcL gene was amplified with primers F1 (5'-ATGTCACCACAAACAGAAAC-3') and 1379R (5'-TCACAAGCAGCAGCTAGTTCAGGACTC-3'). Marker selection was based on availability of sequences from other genera of Cymbidieae in public databases and the general use of these markers for inferring phylogenetic relationships at various taxonomic levels in Cymbidieae and other Orchidaceae (Cameron et al. 1999, Whitten et al. 2000, Salazar et al. 2003, Freudenstein et al. 2004, van den Berg et al. 2005, Pridgeon et al. 2009). Genomic DNA was extracted from fresh or silica gel-dried material using the 2× CTAB method adapted from Doyle & Doyle (1987) or the protocol described by de la Cruz et al. (1997) and optimized for small-scale extraction by Sánchez-Hernández & Gaytán-Oyarzún (2006). Some samples that did not amplify well were further purified using Oiagen spin columns (DNeasy® Plant Mini Kit, Oiagen, Hilden, Germany). PCR amplifications were performed in a MJ96G (Biocycler) or Eppendorf Mastercycler thermal cycler. The general PCR system consisted of 2–3 µl genomic DNA (approximately 20–50 ng of DNA), 1× PCR buffer (Phoneutria Biotec., Belo Horizonte, Brazil), 1.5 mM MgCl₂, 200 μM dNTPs, 0.2 μM of each primer, 1.5 U of Tag DNA polymerase (Phoneutria Biotec., Belo Horizonte, Brazil) and water in a volume of 30 µl. The cycling conditions were as follows: an initial denaturation at 94 °C for 4 min, 35 cycles of 94 °C for 45 s, 58 °C for 45 s, 72 °C for 80 s, and a final extension of 5 min at 72 °C. PCR products were purified by precipitation with polyethylene glycol and sequenced by Macrogen Inc. (Korea). Sequencing primers were the same as those used for amplification. Bidirectional sequence reads were obtained for all DNA regions, and the resulting electropherograms were edited and assembled using the Staden Package software (Bonfield et al. 1995).

Sequence alignment and phylogenetic analyses

The edited sequences were aligned with MUSCLE (Edgar 2004), and the resulting alignment was manually adjusted using MEGA4 software (Tamura et al. 2007) to maximize sequence similarity (Simmons 2004). No data were excluded from the analyses because of ambiguous alignments. Individual gap positions were treated as missing data. The data were analyzed with both parsimony and Bayesian inference. Phylogenetic analyses using maximum parsimony (MP) were performed in PAUP version 4 (Swofford 2002) with Fitch parsimony (Fitch 1971) as the optimality criterion. Each search consisted of 1,000 replicates of random taxon addition for the starting trees and branch swapping using the TBR (tree bisection-reconnection) algorithm, only saving up to ten trees per replicate to avoid extensive swapping on suboptimal islands. All characters were treated as unordered and equally weighted. Internal support was evaluated by nonparametric bootstrapping (Felsenstein 1985) with 1,000 replicates, simple addition and TBR branch swapping, saving up to ten trees per replicate. For bootstrap support levels, we considered bootstrap percentages (BP) of 50–70 as weak, 71–84 as moderate and > 85 as strong (Kress et al. 2002). Bayesian analysis of individual and combined datasets was implemented in MrBayes v. 3.1.2 (Ronquist et al. 2005), treating each DNA region (ITS, matK-trnK and rbcL) as a separate partition. An evolutionary model for each DNA region was selected with MrModeltest 2 (Nylander 2004). For all data sets, the GTR + I + G model was selected based on the Akaike information criterion (AIC) or hierarchical likelihood ratio tests (hLRTs). Each analysis consisted of two independent runs with four chains for 5,000,000 generations, sampling one tree every 1,000 generations. The temperature parameter for heating the chains was 0.2. Convergence between runs was evaluated by the average standard deviation of split frequencies (<0.01). After discarding the first 25% of the trees as burn-in, the remaining trees were used to assess topology and posterior probabilities (PP) in a majority-rule consensus. Because PP in Bayesian analysis are not equivalent to BP and are generally much higher (Erixon et al. 2003), we used criteria similar to a standard statistical test, considering groups with PP > 0.95 as strongly supported, PP ranging from 0.90–0.95 as moderately supported and PP < 0.90 as weakly supported.

Niche modeling

We assembled a database of 71 taxonomically verified, georeferenced, unique occurrence records of the species of *Cyanaeorchis*, including 58 records of *C. arundinae*, six of *C. minor* and seven of the new species, *C. praetermissa*, based on review of specimens from 24 herbaria (see taxonomic analysis below). Niche models were

generated for each species using Maxent and GARP (Phillips *et al.* 2004, Stockwell & Noble 1992) and a range of climatic and topographic variables, which have been shown to be useful for continental and regional scales (Thuiller *et al.* 2004). The following climatic variables were used: mean diurnal range, precipitation of driest quarter, precipitation of wettest quarter, precipitation of coldest quarter and precipitation seasonality (WorldClim; Hijmans *et al.* 2005). The topographic variables were as follows: elevation (from WorldClim; Hijmans *et al.* 2005), slope inclination and slope orientation (these two were obtained by processing the elevation variable of WorldClim using ArcGIS 9.3). Variables were selected by evaluating the correlation among variables by means of Pearson's correlation coefficient, as in Elith *et al.* (2006) and Murphy & Lovett (2007). We tested the correlation among all pairs of variables, and only those with $r \le 0.7$ were used.

Results of the modeling method can be affected by amount of available data; for instance, Papes & Gaubert (2007) showed that when modeling with small amounts of data, Maxent tended to over-predict the distribution more than GARP. Because the number of records of *C. arundinae* and *C. minor* were comparatively fewer (six and seven, respectively) than those of *C. arundinae* (58), we analyzed the data using both Maxent and GARP. Only in the case of *C. arundinae* was it possible to evaluate models using test points, i.e., other points distinct from those used to generate the model, that were posteriorly used to evaluate the model.

Model robustness was evaluated with the area under the curve (AUC) statistic, which is a descriptive index of the graph of the receiver operating characteristic. Furthermore, results from both algorithms were critically evaluated on the basis of everything that is known of the natural history of the three species.

Taxonomic analysis

Morphological analyses and descriptions were based on live, pickled or herbarium material. Details of flowers were examined from the pickled material under a stereoscopic microscope. Data on flowering times, habitats, and distribution were based on herbarium labels or field observations. Materials and images were examined from the following herbaria: AMES, BHCB, CEN, F, G, HB, HBG, HUEFS, HUFU, ICN, IPA, K, M, MBM, NY, P, R, RB, S, SI, SP, SPF, UB, US and W. The descriptive terminology used here is based on Stearn (1992) and Simpson (2006).

Results

Phylogenetic analyses

Initially, we performed separate analyses for each of the ITS and plastid data sets. Because no significant incongruence was detected between the plastid and nuclear data (i.e., no conflicting groups obtaining strong internal support), an analysis was performed with the combined matrix. Because the parsimony trees are largely congruent with the Bayesian trees but are less resolved and have weaker overall support, the Bayesian trees were chosen for presentation. General features of the datasets and parsimony statistics for each dataset and analysis are presented in Table 2.

| TABLE 2. Taxon samp | ling and matrix an | d parsimony | statistics for eac | h of the | parsimony analyses. |
|----------------------------|--------------------|-------------|--------------------|----------|---------------------|
|----------------------------|--------------------|-------------|--------------------|----------|---------------------|

| | Taxa | Aligned length | Variable, non- informative sites | Variable parsimony informative sites (%) | Trees | Fitch tree length | Consistency index | Retention index |
|-----------|------|----------------|-------------------------------------|--|-------|-------------------|-------------------|-----------------|
| ITS | 72 | 892 | 114 (13%) | 420 (47%) | 61 | 2361 | 0.41 | 0.60 |
| matK–trnK | 74 | 1881 | 309 (16%) | 378 (20%) | 3573 | 1482 | 0.59 | 0.69 |
| rbcL | 61 | 1343 | 126 (9%) | 121 (9%) | 3090 | 450 | 0.60 | 0.70 |
| Plastid | 80 | 3247 | 406 (12%) | 471 (14%) | 3940 | 1783 | 0.60 | 0.68 |
| Combined | 45 | 4080 | 562 (14%) | 700 (17%) | 2 | 3377 | 0.52 | 0.50 |

Overall, the Bayesian tree and the parsimony strict consensus tree of the ITS dataset were congruent. Most subtribes were found to be monophyletic, except Cymbidiinae and Eulophiinae, because *Ansellia* and *Geodorum*, respectively, were not included in these subtribes, and Maxillariinae, which formed two major clades [(Mormolyca, Cryptocentrum, Maxillaria, Xylobium, Lycaste) and (Bifrenaria, Rudolfiella, Scuticaria)] that were paraphyletic to Coeliopsidinae and Stanhopeinae (Fig. 1). Cyanaeorchis, comprising the three species of the genus recognized

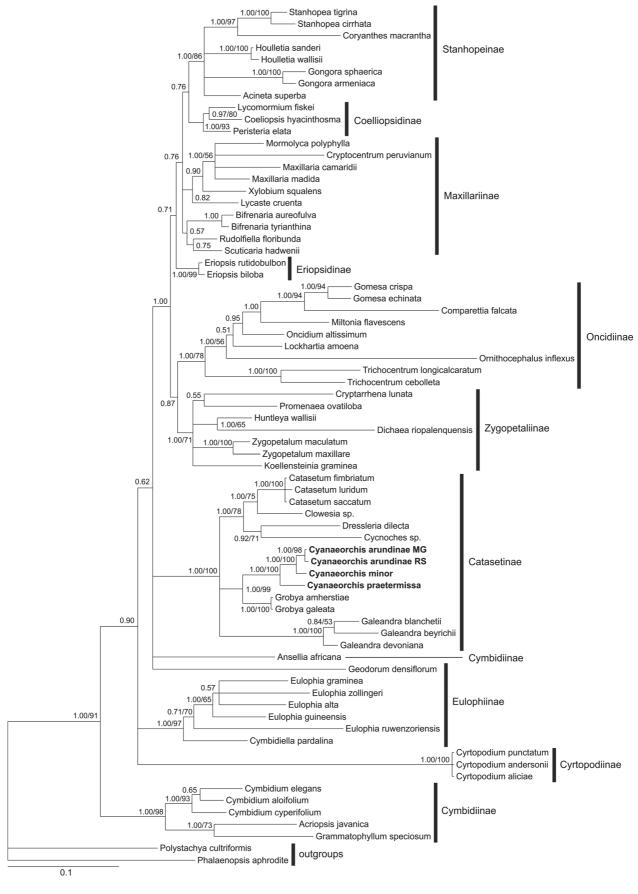


FIGURE 1. Bayesian tree from the ITS analysis. Posterior probabilities and bootstrap percentages $\geq 50\%$ from the parsimony analysis are shown next to nodes. Subtribes of Cymbidieae are indicated by bars.

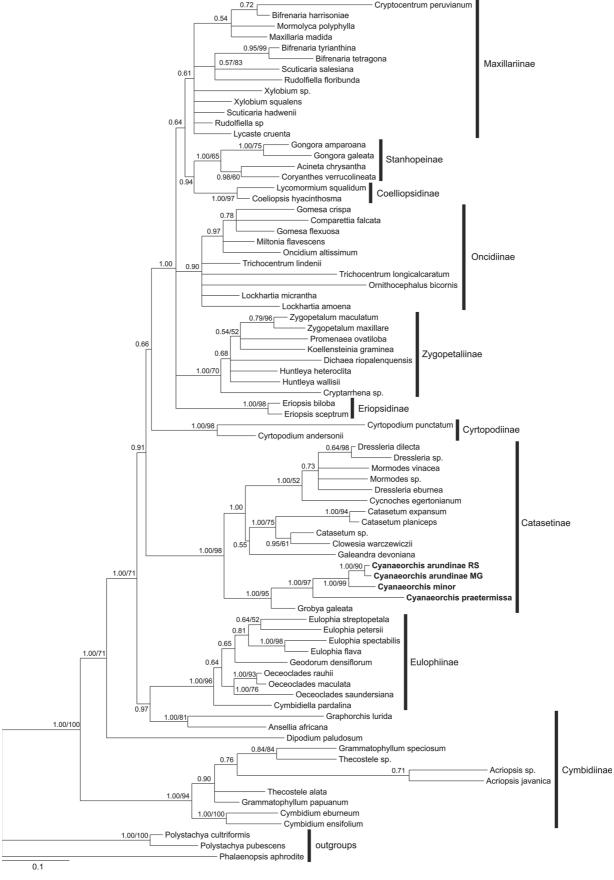


FIGURE 2. Bayesian tree from the plastid (matK-trnK, rbcL) analysis. Posterior probabilities and bootstrap percentages $\geq 50\%$ from the parsimony analysis are shown next to nodes. Subtribes of Cymbidieae are indicated by bars.

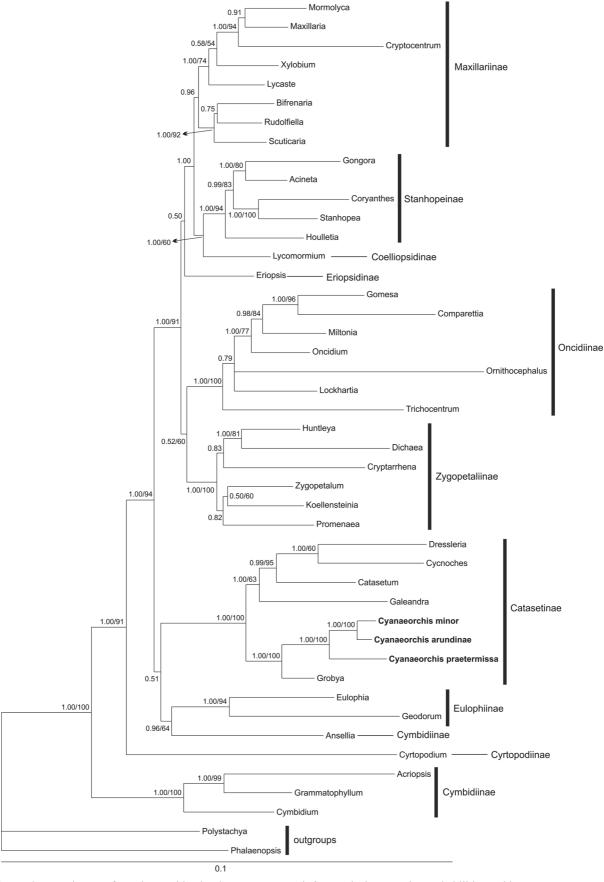


FIGURE 3. Bayesian tree from the combined ITS, matK-trnK and rbcL analysis. Posterior probabilities and bootstrap percentages \geq 50% from the parsimony analysis are shown next to nodes. Subtribes of Cymbidieae are indicated by bars.

here, formed a strongly supported clade (1.00 PP; 100 BP) that was strongly supported (1.00 PP; 99 BP) as sister to *Grobya* Lindley (1835: 1740). The *Cyanaeorchis–Grobya* clade was strongly supported as a member of Catasetinae (1.00 PP; 100 BP), where it formed a polytomy with a *Catasetum–Clowesia–Dressleria–Cycnoches* and a *Galeandra* clade.

In analyses of the plastid dataset, similarly to that of ITS, most subtribes were recovered as monophyletic, with the exception of Cymbidiinae, because *Ansellia*, *Graphorkis*, and *Dipodium* Brown (1810: 330), were not included in this subtribe (Fig. 2). *Dipodium* was strongly to moderately supported (1.00 PP; 71 BP) as a sister of Cymbidieae, excluding Cymbidiinae, whereas *Ansellia* and *Graphrochis* formed a clade (1.00 PP; 81 BP) that was sister to Eulophiinae (0.97 PP). The three species of *Cyanaeorchis* formed a strongly supported clade (1.00 PP; 97 BP) that was a sister to *Grobya* (1.00 PP; 95 BP) and placed as a sister to other genera in a strongly supported Catasetinae (1.00 PP; 98 BP).

In the combined analysis, we used two approaches because the species with sequences available in public databases were not always the same in all datasets. First, we selected most of the sequences used in each of the individual analysis and treated the species absent in one of the datasets as missing data. Second we selected sequences in monophyletic genera common to the three datasets (ITS, matK-trnK, rbcL) and treated the taxa at the generic level, except for the Cyanaeorchis sequences, for which vouchers were the same for all datasets. In both cases, results were essentially the same, and there were no conflicting groups between the analyses with strong support. However, in the first case, when plastid and nuclear markers were from different species, resolution was lower and some genera were recovered as paraphyletic. Therefore, we choose for presentation the Bayesian tree from the second analysis, which was overall better resolved. With the exception of Cymbidiinae all other subtribes were recovered with moderate to high support (Fig. 3). Cymbidiinae, excluding Ansellia, were strongly supported (1.00 PP; 100 BP) as a sister to the remaining subtribes of Cymbidieae, whereas Ansellia was strongly to weakly supported as sister to Eulophiinae (0.96 PP; 64 BP). Similar to the other analyses, the Cyanaeorchis species formed a strongly supported clade (1.00 PP; 100 BP) that was a sister to Grobya (1.00 PP; 100 BP), the pair included in Catasetinae (1.00 PP; 100 BP).

Niche modeling

For *Cyanaeorchis arundinae*, there was no significant difference in the AUC statistic between the model generated with GARP (AUC = 0.901) and Maxent (AUC = 0.955), but the former grossly over-predicted the distribution, i.e., predicted a distribution area much larger than currently known, including several extensive suitable areas in the Amazon basin. The potential distribution of *C. arundinae* as modeled with Maxent is shown in Fig. 4C. The best model was mainly influenced by five variables (elevation, isothermality, precipitation of driest quarter, precipitation of wettest quarter and slope inclination), which explained over 90% of the model. In the cases of *C. minor* and *C. praetermissa*, Maxent resulted in large over-predictions, similarly to results obtained with GARP for *C. arundinae*, but the potential distributions inferred by GARP were much closer to what is known of the actual distribution of these species. The GARP models for both these species are shown in Fig. 4 A,B. However, GARP does not allow determination of which variables contributed more to the best models.

Discussion

Phylogenetic position of Cyanaeorchis

Our phylogenetic analysis clearly supports inclusion of *Cyanaeorchis* in Catasetinae, among which it is strongly supported as sister to *Grobya* (BP 100, PP 1.00). From this result, it is clear that all earlier phylogenetic positions of *Cyanaeorchis* among Eulophiinae based on an interpretation of its general floral morphology were mistaken. However, as with the previous inclusion of *Cyanaeorchis* in Eulophiinae, there are no obvious or unequivocal morphological characters shared by *Cyanaeorchis* and the other genera in Catasetinae. For instance, *Grobya* and most species of Catasetinae are epiphytic and have pseudobulbs, whereas *Cyanaeorchis* is terrestrial and lacks pseudobulbs. The only species of Catasetinae with some similarity to *Cyanaeorchis* are the terrestrial *Galeandra* species, which have a similar vegetative morphology. In accordance with this similarity, Schlechter (1915) placed *Cyanaeorchis* and *Galeandra* in Polystachyinae along with and a few other genera, but he defined this subtribe based mainly on pollinarium morphology. Like *Cyanaeorchis*, the terrestrial species of *Galeandra* are

found in grassland habitats, but this similarity may be, however, just convergence due to similar habitats. Accordingly, the molecular phylogenetic analysis of *Galeandra* (Monteiro *et al.* 2010) indicated that the terrestrial habit is a derived character in this genus.

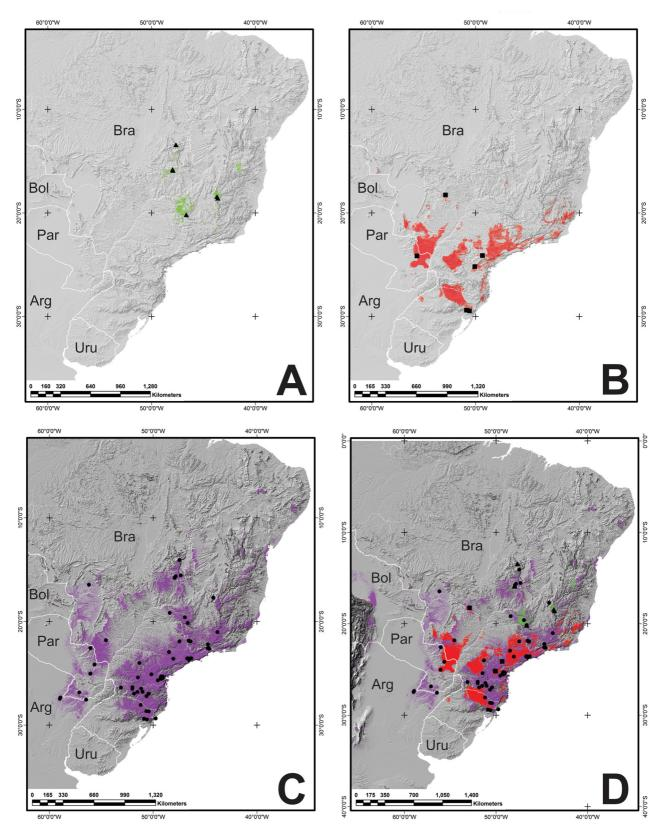


FIGURE 4. Occurrence records and niche modeling inferred with GARP (A–B) and Maxent (C). **A.** *Cyanaeorchis praetermissa*. **B.** *Cyanaeorchis minor*. **C.** *Cyanaeorchis arundinae*. **D.** *Cyanaeorchis* spp. Political divisions are highlighted in white. Country abbreviations are as follows: Arg, Argentina; Bol, Bolivia; Bra, Brazil; Par, Paraguay; Uru, Uruguay.

Because Catasetinae are restricted to the Neotropics, our results reveal a geographical pattern, not one based on morphological similarity. The geographical structure of Catasetinae along with the habit and habitat of the species suggests divergent local diversification of the group in the Neotropics from a common American ancestor. Core Catasetinae (*Catasetum*, *Clowesia*, *Cycnoches*, *Dressleria*, *and Mormodes*), *Grobya* and one group of *Galeandra* species are mainly epiphytic in tropical forests, whereas *Cyanaeorchis* and another group of *Galeandra* species are grassland terrestrial. There are a few exceptions, such as terrestrial *Galeandra beyrichii* Reichenbach (1850: 854) that occurs in forests, and a few terrestrial species of *Catasetum* Richard in Kunth (1822: 330). Because most species of Catasetinae and Cymbidieae have pseudobulbs, the lack of pseudobulbs in *Cyanaeorchis* is most likely a derived character and an adaptation to permanently water-saturated soil. In contrast, the grassland terrestrial species of *Galeandra* grow in seasonally humid or dry soils and have pseudobulbs.

Beyond the lack of pseudobulbs and terminal inflorescence, four pollinia in *Cyanaeorchis* is another distinctive feature that differs from other genera in Catasetinae and Eulophiinae. Nevertheless, the number of pollinia is a variable character in other genera in the tribe; for example, *Cymbidium* Swartz (1799: 70) can have two or four pollinia (Seidenfaden 1983). In summary, our results suggest that the modified vegetative morphology of *Cyanaeorchis* compared to other Catasetinae reflects an adaption to moist grasslands. Differences in flower features are most likely also adaptations to specific pollinators. Nothing is known about pollination of *Cyanaeorchis*, but the three species in the genus have papillae in the labellum midlobe. This feature is also found in several species of *Eulophia*. Pollination by carpenter bees of the genus *Xylocopa* has been reported for *Eulophia*, and it is possible that *Cyanaeorchis* may have a similar pollinator.

Inclusion of *Cyanaeorchis* in Catasetinae requires a morphological change to circumscription in the latter, but this was true also of inclusion of *Grobya* and *Galeandra* in this subtribe. However, there are no apparent common morphological characters shared among genera in the subtribe, except for homoblastic pseudobulbs, which also occur in other subtribes and tribes (Pridgeon *et al.* 2009). Consequently more detailed comparisons, including additional data from anatomy, cytogenetics, palynology, phytochemistry etc. will be necessary to reassess the phylogenetic position of *Cyanaeorchis*, *Grobya* and *Galeandra* in Catasetinae, which is supported by molecular but not morphological characters.

Relationships within Catasetinae were not completely resolved, particularly in relation to the position of *Galeandra*, which varied in each analysis. In the analysis of the combined datasets *Galeandra* was a sister to core Catasetinae, in the analyses of the plastid dataset it was a sister to a *Catasetum–Clowesia* clade, whereas in the analyses of the ITS dataset it formed a polytomy with *Grobya–Cyanaeorchis* and core Catasetinae.

Phylogenetic relationships in Cymbidieae

Although our study was not designed to resolve relationships in Cymbidieae, some results concerning major relationships in the tribe and differences from the literature deserve some mention. In all our analyses, Cymbidiinae were recovered as a sister to the remaining subtribes of Cymbidieae, with the exception of the parsimony analysis of the ITS dataset, in which *Geodorum* (Eulophiinae) was a sister to the remainder of the tribe. In the combined analysis, Cyrtopodiinae were sister to Cymbidieae exclusing Cymbidiinae. All analyses also recovered the clade composed of Eriopsidinae, Zygopetalinae, Oncidiinae, Maxillariinae, Coeliopsidinae and Stanhopeinae, but relationships between subtribes were not resolved. In the ITS and combined analyses, Zygopetalinae were a sister to Oncidiinae, Coeliopsidinae sister to Stanhopeinae, and Coeliopsidinae-Stanhopeinae sister to Maxillariinae. The position of Eriopsidinae was not resolved.

Some results obtained were not in agreement with the literature. In our analyses, *Ansellia* and *Graphorkis* were more closely related to Eulophiinae, whereas in *Genera orchidacearum* (Pridgeon *et al.* 2009), they were placed in Cymbidiinae. The two first genera are from Africa, and in a biogeographical context, their inclusion in Eulophiinae makes more sense because Eulophiinae are predominantly Afro-Madagascan whereas Cymbidiinae are almost entirely from tropical and subtropical Asia. In this context, the monospecific genus *Imerinaea* Schlechter (1925: 152), from Madagascar, is most likely more related to Eulophiinae than to Cymbidiinae. The position of *Dipodium* warrants further investigation. In our analysis of the plastid dataset, it was strongly to moderately supported (1.00 PP; 71 BP) as sister to Cymbidieae, excluding Cymbidiinae. The same result was obtained in the parsimony analysis of Górniak *et al.* (2010) using the low-copy nuclear gene *Xdh*. However, in *Genera orchidacearum* (Pridgeon *et al.* 2009), *Dipodium* was placed in the subtribe Cymbidiinae, indicating that the phylogenetic position of the genus is not clear and requires further investigation.

Distribution of the species of Cyanaeorchis

There is no overlap between the known or potential distribution areas of *C. praetermissa* and *C. minor* (Fig. 4A, B). *Cyanaeorchis praetermissa* occurs in the cerrado biome in the highlands of central-western and southeastern Brazil at an elevation of 1000–1400 m, whereas *C. minor* occupies the southernmost part of the Mata Atlântica domain at elevations of 700–900 m. Although the method (GARP) used to model potential distribution of these species does not specify which variables contributed more to the model, a comparison of the climatic data for the predicted areas suggests that the species have different ecological niches. *Cyanaeorchis praetermissa* occurs in locations with a marked seasonality, the highest precipitation of wettest quarter (mean of 863 mm vs. 594 mm for *C. minor*), lowest precipitation of the coldest quarter (mean of 53 mm vs. 200 mm for *C. minor*) and higher isothermality. On the other hand, the known and potential distribution of *C. arundinae* encompasses those of *C. minor* and *C. praetermissa* over an elevation range of 4–1800 m. The mean temperature of the coldest quarter (15.1°C for the sampled locations vs. 16.7 °C for *C. minor* and 18.2 °C for *C. praetermissa*) and precipitation of warmest quarter were the bioclimatic variables that most contributed to the niche model of *C. arundinae*, but its wide distribution indicates that this species likewise has broader climatic tolerance. Overall, the mean values of the bioclimate variables were more similar for the sampled sites of *C. arundinae* and *C. minor*, and sites of *C. praetermissa* were different from that of those two.

Our field observations also indicate differences in the specific habitat preferences of *C. praetermissa* and the other two species. All three species occur in hydromorphic, water-saturated soil, but *C. praetermissa* occurs in areas where the herb cover is thinner and less developed and the soil is stable. In contrast, *C. arundinae* and *C. minor* occur in areas with a taller herb cover, usually over soft, unstable soil, and such areas are generally referred to as "brejos." Although the known (and predicted) distribution of *C. arundinae* encompasses the distribution of *C. praetermissa*, we are not aware of any place in which the two species co-occur. Conversely, *C. arundinae* and *C. minor* co-occur in some sites.

Distribution models predicted larger areas of occurrence for the three species, particularly for *C. arundinae*. According to our results, this species should also be expected in Bolivia, the southeastern Brazilian states of Rio de Janeiro and Espirito Santo and several areas in northeastern Brazil, including the Borborema Plateaux and Chapada do Araripe in the states of Pernambuco and Ceará. The only known record of this species from northeastern Brazil so far is from the Chapada Diamantina in Bahia (Toscano de Brito *et al.* 2005).

Taxonomy

Two species of *Cyanaeorchis* are accepted, *C. arundinae* and *C. minor* (Hoehne 1942, Pabst & Dungs 1975, Barros *et al.* 2013, Govaerts *et al.* 2013). Differences between these two species are size of plants and flowers and colour of the labellum. Plants of *C. arundinae* are usually taller with larger flowers that are completely yellow, whereas *C. minor* has smaller plants and flowers with a whitish perianth and wine-coloured lateral lobes of the labellum. However, there are no unique characteristics for either of the species because these characteristics overlap (Table 3), and the exact separation between them is not clear. Hoehne (1942) accepted the existence of two species but suggested that *C. minor* could correspond to stunted specimens of *C. arundinae*.

In terms of distribution, *C. arundinae* is the most widespread species, occurring from the Espinhaço range in the state of Bahia in northeastern Brazil to central (Distrito Federal, Goiás, Mato Grosso, Mato Grosso do Sul), southeastern (Minas Gerais, São Paulo), southern Brazil (Paraná, Santa Catarina, Rio Grande do Sul), Argentina (Chaco and Buenos Aires) and Paraguay (Amambay, Caaguazú, Canindeyú and Misiones). *Cyanaeorchis minor* is found in southern (Paraná and Rio Grande do Sul), southeastern (São Paulo) and central (Goiás) Brazil, and Paraguay (Caaguazú). Some authors have also recorded *C. arundinae* in the Amazon region and the state of Rio de Janeiro in southeastern Brazil (Hoehne 1942, Pabst & Dungs 1975, Barros *et al.* 2013), but there are no herbarium specimens known from these regions.

Small plants of *Cyanaeorchis* from central Brazil were previously identified as *C. minor* by Pabst & Dungs (1975), Menezes (1992, 2004), Batista & Bianchetti (2003) and Batista *et al.* (2005) because of the small size of the plants and flowers. However, examination of images of syntypes of *C. minor* in the herbarium of the Swedish Museum of Natural History (S) and several specimens of *C. minor* from other herbaria (AMES, BHCB, G, HBG, M, NY, SP, SPF) has shown that plants from central Brazil are a new species distinct from *C. minor*, described here as *C. praetermissa*.

TABLE 3. Diagnostic characteristics for Cyanaeorchis species.

| | C. praetermissa | C. minor | C. arundinae |
|---|-----------------------------------|---|---|
| Plant size, including inflorescence (cm) | 14–41 | 20–52 | 31–123 |
| Nº leaves | (2-)3-4(-5) | 3–4 | 3–7 |
| Leaves size: length × width (cm) | 3.5–10.0 × 0.3–0.7 | 13.0–24.0 × 0.4–0.6 | 5.0–25.0(–38.0) × 0.4–1.0 |
| N° flowers | (1-)2-3(-6) | (1-)3-5(-6) | (2–)3–7(–13) |
| Dorsal sepal: length × width (mm) | 12–16 × 3–5 | (9–)11–17(–23) × 3–6 | 15–27 × 5–9 |
| Petals: length × width (mm) | (9.0–)11.0(–12.0) × 3.0–4.0(–5.0) | 10.5–12.0(–16.0) × 3.5–5.0 | 12.0–14.0(–20.0) × 5.0–7.0 |
| Sepals and petals colour | yellowish | whitish | yellowish or whitish |
| Labellum: length × width (mm) | 6.0–8.0 × 4.5–6.5 | 8.0–12.0 × 9.0 | 9.0–15.0 × 9.0–12.0 |
| Labellum lateral lobes: length × width (mm) | 5.5–7.0 × 1.5–2.5 | 8.0–10.0 × 3.0 | 9.0–12.0 × 3.0–6.0 |
| Labellum midlobe: length × width (mm) | 2.0–3.0 × 2.0–2.5 | 3.2–5.0 × 3.0–4.0 | (3.0–)5.0–7.0 × 3.0–5.0 |
| Papillae length | minute | conspicuous | conspicuous |
| Labellum colour | yellow | midlobe and callus yellow, lateral lobes wine-coloured | usually completely yellow, lateral lobes occasionally whitish or wine-coloured |
| Column length (mm) | 5.7-7.2 | about 9.0 | 9.0–13.0 |
| Column colour | yellow | base dorsally white, ventrally yellow, middle and apex wine | mostly white, apex slightly wine |
| Anther | yellow | wine-coloured | wine-coloured |
| Biome | Cerrado | Atlantic Forest | Atlantic Forest, Cerrado |
| Distribution | Brazil (DF, GO, MG) | Brazil (GO, PR, RS, SP), Paraguay (Caaguazú) | Brazil (BA, DF, GO, MG, MT, MS, PR, RS, SC, SP), Argentina (Chaco, Buenos Aires), Paraguay (Amambay, Caaguazú, Canindeyú, Misiones) |

Key to the species of Cyanaeorchis

Cyanaeorchis praetermissa J.A.N.Bat. & Bianch., sp. nov. (Figs. 5B–D, 6H–M).

Similar to C. minor in plant size, number and size of leaves and number of flowers but with distinct completely yellow flowers, a smaller labellum $(6.0-8.0 \times 4.5-6.5 \text{ mm})$ with a smaller midlobe $(2.0-3.0 \times 2.0-2.5 \text{ mm})$ and less developed papillae, and a distribution restricted to the cerrado biome in central and southeastern Brazil.

Type:—BRAZIL. Minas Gerais: Presidente Kubitschek, BR-239 no sentido para Datas, cerca de 2.8 km após a entrada para




FIGURE 5. Cyanaeorchis praetermissa. **A.** Habitat: permanently wet grassland (campo limpo úmido) at the margin of gallery forest in Presidente Kubitschek, Minas Gerais, at the beginning of the rainy season. **B.** Uprooted plant, showing roots and stem base; remnants of the withered stem from the previous growth season are indicated by an arrow (Batista & Bianchetti 3175, BHCB). **C.** Inflorescence (Batista et al. 3041, BHCB). **D.** Flower, partial lateral view (Batista et al. 2218, BHCB). Cyanaeorchis arundinae. **E.** Flower, partial lateral view (Batista 312, CEN). Cyanaeorchis minor. **F.** Flower, partial lateral view (Klein 124, BHCB). Scale bars = 5 mm.

Terrestrial, sympodial herbs with a few roots. Stem erect, unbranched, glabrous, cylindrical, not modified into pseudobulb, 14-41 cm high, including inflorescence, 0.6-1.8 mm wide, base with 1-2 sheaths. Leaves (2-)3-4(-5), grass-like, erect, rigid, linear to lanceolate, acuminate, mostly sheathing, $3.5-10.0 \times 0.3-0.7$ cm, largest at the center of stem, shorter to slightly longer than internodes, green. Inflorescence terminal, erect, racemose, few flowered, lax, 2.5-7.5 cm high; floral bracts persistent, erect, rigid, linear to lanceolate, acuminate, $7-39 \times 2-5$ mm, longer, about the same size or shorter than the pedicel and ovary, green. Flowers (1-)2-3(-6), ascending, resupinate, mostly yellow, ovary and pedicel 15-30 mm, fusiform, green. Sepals spreading, free, external side greenish, internal side yellowish; dorsal sepal, $12-16 \times 3-5$ mm, lanceolate, reflexed, acute to slightly obtuse, mucronate; lateral sepals, $(11-)12-15 \times 4-6$ mm, obliquely oblanceolate, slightly reflexed, apex acute to slightly obtuse. Petals $(9-)11(-12) \times 3-4(-5)$ mm, yellowish, base sessile to shortly unguiculate, 0.5-0.7 mm, obliquely oblong, slightly falcate, partially superimposed to one another, forming a hood over the column and labellum, apex obtuse to rounded, sometimes slightly apiculate. Labellum trilobed, conduplicate-concave, 6-8 mm long, when spread 4.5-6.5 mm wide between the outer margins of side lobes, yellow; base shortly unguiculate to almost sessile, 0.5-0.8 mm; lateral lobes curved forward, parallel, transversally elliptic, $5.5-7.0 \times 1.5-2.5$ mm, mostly glabrous, pubescent at base, apex obtuse; median part between lateral lobes with five prominent parallel veins that

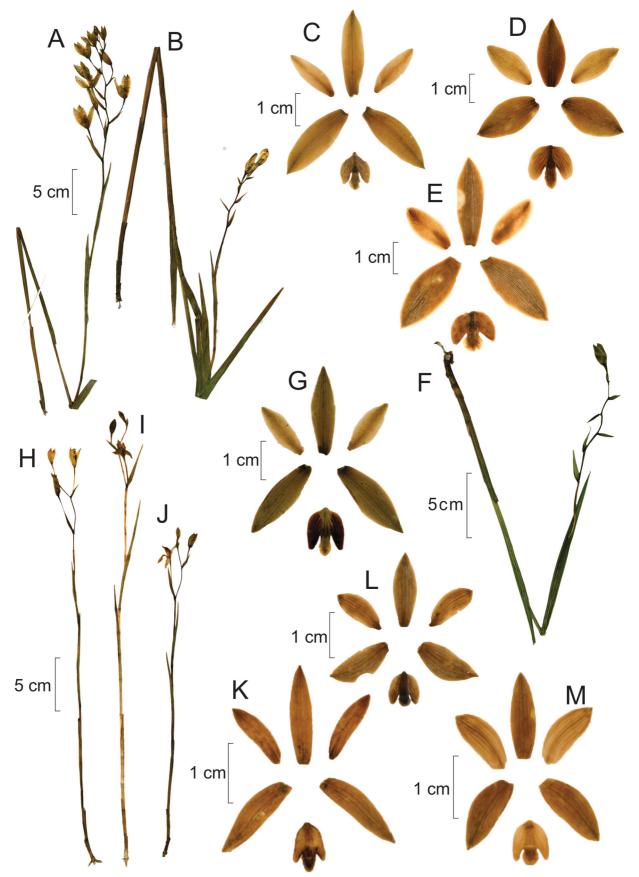


FIGURE 6. Cyanaeorchis arundinae. A-B. Habit. C-E. perianth. Cyanaeorchis minor. F. Habit. G. Perianth. Cyanaeorchis praetermissa. H-J. Habit. K-M. Perianth. A. Mota & Giacomin 2337 (BHCB). B-C. Batista et al. 2769 (BHCB). D. Batista s.n. (CEN). E. Klein 128 (BHCB). F-G. Klein 124 (BHCB). H. Batista et al. 2218 (BHCB). I. Salles & Bianchetti s.n. (CEN). J and M. Batista et al. 3041 (BHCB). K. Batista 130 (CEN). L. Batista & Carvalho 2342 (BHCB).

extend onto the midlobe from the base to about the middle of the median part with numerous minute papillae, immediately before the midlobe with a flat, short, glabrous, longitudinally slightly grooved callus; midlobe $2.0-3.0 \times 2.0-2.5$ mm, base attenuate, apex orbicular to suborbicular, rounded, curved downwards, verrucose, verrucae concentrated at base or middle of midlobe, margins crenulate. Gynostemium erect, half-terete, slightly arcuate, $5.7-7.2 \times 1.3-1.5$ mm, foot absent, base reddish with small, rounded, lateral wings on each side, greenish or yellowish toward apex; anther terminal, incumbent, deciduous, membranous, ovate, transversally depressed, ca. 1.3×1.5 mm, yellowish; pollinia four, waxy, yellow, in two pairs, each pair with one larger, ca. 0.85×0.70 mm, flat, roundish, concave, forming a groove that fits the smaller pollinia, the other smaller, 0.70×0.60 mm; viscidium not seen; stigma ventral, entire, oblong, yellowish, slightly convex. Fruit fusiform, at one month old 2.5×0.6 cm.

Distribution and Conservation Status:—Restricted to the cerrado biome in central and southeastern Brazil in the states of Goiás and Minas Gerais and the Federal District (Fig. 4A). The species is known from 13 collections at seven localities. Most collections and some of the larger known populations of the species are from the Federal District, where the species seem to be most threatened. The population at Setor Mansões Park Way has been destroyed, whereas large populations at Santuário Ecologico do Riacho Fundo and Reserva Ecológica do Guará have been severely depleted in the last 20 years due to alterations in habitat quality. Based on the World Conservation Union Red List Categories and Criteria (IUCN 2001), *C. praetermissa* can be tentatively classified as Vulnerable (VU) (criteria A2ac; B2ab (ii, iii, iv); C2a(i)).

Habitat and Ecology:—Cyanaeorchis praetermissa grows in permanently wet grassland, campo limpo úmido, according to the classification of Ribeiro & Walter (2008), over dark, water-saturated, hydromorphic soil, usually near the border of flooded gallery forests (Fig. 5A) or in veredas (grasslands with buriti palms), 1000–1400 meters above sea level. Vegetative and reproductive growth are associated with rainfall, and blooming occurs at the beginning of the rainy season, from October to early December. Blooming appears to be strictly related to brushfires that occur during the dry season. All collections of the species made by the authors (12 of the 13 known collections) were made in recently burned areas. The species is sympatric with, and flowers at about the same time as, other orchid species, such as Veyretia simplex (Grisebach 1864: 641) Szlachetko (1995: 116), Habenaria edwallii Cogniaux (1906 publ. 1907: 275), H. balansae Cogniaux (1906 publ. 1907: 271), Gomesa hydrophila (Barbosa Rodrigues 1877: 92) Chase & Williams (2009: 397), G. barbaceniae (Lindley 1855: 32) Chase & Williams (2009: 395), Epidendrum dendrobioides Thunberg (1818: 17), Cleistes castaneoides Hoehne (1939: 42) and Cyrtopodium fowliei Menezes (1995: 17), all also typically found in habitats with water-saturated soil. Populations of Cyanaeorchis praetermissa usually form compact groups with large number of specimens, whereas C. arundinae and C. minor are usually found as scattered individuals or a few plants.

Etymology:—From Latin, meaning overlooked or neglected, in reference to the new species having been overlooked by previous taxonomists.

Illustrations:—Pabst & Dungs (1975, pg. 381, fig. 1645, based on *Heringer 9202*, HB), Menezes (1992, pg.18–19, colour photographs; 2004, pg. 120, colour photograph); all identified as *C. minor*.

Additional specimens examined:—BRAZIL. Distrito Federal: Guará, Reserva Ecológica do Guará, campo úmido, 20 October 1990 (fl), Batista 130 (CEN!); Núcleo Bandeirante, Santuário Ecológico do Riacho Fundo, campo limpo permanentemente úmido, solo escuro, hidromórfico, 18 October 1996 (fl), Batista 630 (CEN!); Guará, Reserva Ecológica do Guará, campo limpo permanentemente úmido a borda de mata ciliar inundada, 29 October 1997 (fl), Batista 745 (CEN!); Reserva Ecológica do Guará, 30 November 1997 (fr), Batista 755 (CEN!); Brasília, Setor Mansões Park Way, Campo as margens do Córrego do Cedro, na altura em que este é cortado pela pista, um pouco antes do conjunto 1 da Quadra 19, campo limpo inundado (permanentemente úmido), solo escuro, hidromórfico, com água sobre a superfície, 30 October 1999 (fl), Batista et al. 952 (CEN!); Guará, Reserva Ecológica do Guará, campo limpo permanentemente úmido na borda de mata ciliar inundada, 10 December 2002 (fl), Batista et al. 1318 (CEN!); Núcleo Bandeirante, Santuário Ecológico do Riacho Fundo, em mancha de campo limpo inundável (permanentemente úmido), 12 November 2011 (fl), Batista & Bianchetti 3175 (BHCB!); Brasília, Parque Zoobotânico, brejo inundável, 30 October 1963 (fl), Heringer 9202 (HB!, K!, M!, NY!); Núcleo Bandeirante, Santuário Ecológico do Riacho Fundo, campo limpo úmido, 3 October 1990 (fl), Salles & Bianchetti s.n. (CEN 26597!). Goiás: Cavalcante, cerca de 64 km da cidade, na estrada de terra em direção a Minaçu, Cachoeiras do Rio Prata, campo limpo permanentemente úmido, solo escuro, hidromórfico, com água sobre a superfície, 27 November 2004 (fl), Batista et al. 1536 (BHCB!, CEN!). Minas Gerais: Gouveia, BR 259 cerca de 7 km NE de Gouveia em direção a Diamantina, campo limpo estacionalmente úmido, na borda de mata de galeria,

solo escuro, hidromórfico, 13 November 2007 (fl), *Batista & Martins 2218* (BHCB!); São Roque de Minas, Parque Nacional da Serra da Canastra, 37 km a partir da portaria principal de São Roque de Minas, em direção a Sacramento, campo limpo úmido, 12 December 2007 (fl), *Batista & Carvalho 2342* (BHCB!).

Notes:—As far as we could determine, *C. praetermissa* was first collected by Heringer in Brasília in 1963. Material of this collection was examined by Pabst, who misidentified it as *C. minor* and published a sketch of a flower from this collection in his seminal work of Brazilian orchids, *Orchidaceae Brasilienses* (Pabst & Dungs 1975). This mistake was followed by all subsequent authors who examined and identified material of the species (Menezes 1992, 2004, Batista & Bianchetti 2003, Batista *et al.* 2005) or compiled data on the distribution of the genus (Barros *et al.* 2013, Govaerts *et al.* 2013).

Cyanaeorchis praetermissa is the smallest of the three species in the genus (Fig. 6). In terms of size, number and size of leaves and number of flowers, C. praetermissa overlaps C. minor and small individuals of C. arundinae. In size of sepals and petals, C. praetermissa overlaps C. minor. The main distinctive characteristics are size of the labellum and papillae. In C. praetermissa, the labellum is shorter and straighter (6.0–8.0 × 4.5–6.5 mm, versus $8.0-12.0 \times 9.0$ mm in C. minor and $9.0-15.0 \times 9.0-12.0$ mm in C. arundinae), and papillae are shorter. Another difference in C. minor is floral colour. Cyanaeorchis praetermissa has completely yellow flowers, whereas C. minor has whitish sepals and petals and wine-coloured lateral lobes of the labellum. Other differences between the three species are outlined in Table 3.

Acknowledgments

The authors thank the curators and staff of the following herbaria for loans, images or providing access to their collections, AMES, BHCB, CEN, F, G, HB, HBG, HUEFS, HUFU, ICN, IPA, K, M, MBM, NY, P, R, RB, S, SI, SP, SPF, UB, US and W; Maria Rosa V. Zanatta, Nara F. O. Mota, Cristiano R. Buzatto, Leonardo R.S. Guimarães for providing images of herbarium material; Jacques Klein for providing samples and images of *C. minor*; IBAMA (Sisbio–ICM Bio) for permits for the scientific collections; Mark Whitten and Mark Chase for corrections and suggestions that improved the manuscript. JANB acknowledges a scholarship (Pq-2) from Conselho Nacional de Desenvolvimento Científico e Tecnológico – CNPq and financial support from Pró-Reitoria de Pesquisa da Universidade Federal de Minas Gerais – UFMG.

References

Barbosa Rodrigues, J. (1877) *Genera et species orchidearum novarum* I. Fleiuss, Rio de Janeiro, 230 pp. http://dx.doi.org/10.5962/bhl.title.585

Barros, F., Vinhos, F., Rodrigues, V.T., Barberena, F.F.V.A., Fraga, C.N., Pessoa, E.M. & Foster, W. (2013) *Lista de espécies da flora do Brasil. Cyanaeorchis*. Jardim Botânico do Rio de Janeiro. Available from: http://floradobrasil.jbrj.gov.br/2012/FB011412/ (accessed: 12 April 2013).

Batista, J.A.N. & Bianchetti, L.B. (2003) Lista atualizada das Orchidaceae do Distrito Federal. *Acta Botanica Brasilica* 17: 183–201. http://dx.doi.org/10.1590/s0102-33062003000200003

Batista, J.A.N., Bianchetti, L.B. & Pellizzaro, K.F. (2005) Orchidaceae da reserva ecológica do Guará, Distrito Federal, Brasil. *Acta Botanica Brasilica* 19: 221–232.

http://dx.doi.org/10.1590/s0102-33062005000200004

Bentham, G. (1881) Notes on Orchideae. *Journal of the Linnean Society, Botany* 18: 281–360. http://dx.doi.org/10.1111/j.1095-8339.1881.tb01258.x

Blume, C.L. (1825) *Bijdragen tot de flora van Nederlandsch Indië 7*. Lands Drukkerij, Batavia, pp. 284–636. http://dx.doi.org/10.5962/bhl.title.395

Bonfield, J.K., Smith, K.F. & Staden, R. (1995) A new DNA sequence assembly program. *Nucleic Acids Research* 24: 4992–4999. http://dx.doi.org/10.1093/nar/23.24.4992

Brown, R. (1810) *Prodromus Florae Novae Hollandiae*. Taylor, London, 592 pp. http://dx.doi.org/10.5962/bhl.title.3633

Brown, R. (1813) Cyrtopodium. Hortus Kewensis second edition 5: 216.

Cameron, K.M., Chase, M.W., Whitten, W.M., Kores, P.J., Jarrell, D.C., Albert, V.A., Yukawa, T., Hills, H.G. & Goldman, D.H. (1999) A phylogenetic analysis of the Orchidaceae: evidence from *rbcL* nucleotide sequences. *American Journal of Botany* 86: 208–224. http://dx.doi.org/10.2307/2656938

Chase, M.W., Freudenstein, J.V., Cameron, K.M. & Barrett, R.L. (2003) DNA data and Orchidaceae systematics: a new phylogenetic classification. *In*: Dixon, K.W., Kell, S.P., Barrett, R.L. & Cribb, P.J. (eds.) *Orchid conservation*. Natural History Publications,

- Kota Kinabalu, pp. 69-89.
- Chase, M.W., Williams, N.H., Faria, A.D., Neubig, K.M., Amaral, M.C.E. & Whitten, W.M. (2009) Floral convergence in Oncidinae (Cymbidieae; Orchidaceae): an expanded concept of *Gomesa* and a new genus *Nohawilliamsia*. *Annals of Botany* 104: 387–402.
- Cogniaux, A. (1898–1902) Orchidaceae II. *Cyanaeorchis. In*: Martius, C.F.P., Eichler, A.G. & Urban, I. (eds.) *Flora Brasiliensis, vol. 3, Part 5.* R. Oldenbourg, Munich, pp. 381–382.
- Cogniaux, A. (1906 publ. 1907) Notes sur les orchidées du Brésil et des régions voisines. *Bulletin de la Société Royale de Botanique de Belgique* 43: 265–350.
- de la Cruz, M., Ramirez, F. & Hernandez, H. (1997) DNA Isolation and amplification from cacti. *Plant Molecular Biology Reporter* 15: 319–325.

http://dx.doi.org/10.1023/a:1007428818078

- Doyle, J.J. & Doyle, J.S. (1987) A rapid DNA isolation procedure for small quantities of fresh leaf tissue. *Phytochemical Bulletin* 19: 11–15.
- Dressler, R.L. (1981) The orchids: natural history and classification. Harvard University Press, Cambridge, 332 pp.
- Dressler, R.L. (1993) Phylogeny and classification of the orchid family. Dioscorides Press, Portland, 314 pp.
- Edgar, R.C. (2004) MUSCLE: multiple sequence alignment with high accuracy and high throughput. *Nucleic Acids Research* 32: 1792–1797.

http://dx.doi.org/10.1093/nar/gkh340

- Elith, J., Graham, C.H., Anderson, R. P., Dudík, M., Ferrier, S., Guisan, A., Hijmans, R.J., Huettmann, F., Leathwick, J. R., Lehmann, A., Li, J., Lohmann, L.G., Loiselle, B.A., Manion, G., Moritz, C., Nakamura, M., Nakazawa, Y., Overton, J.McC., Peterson, A.T., Phillips, S.J., Richardson, K.S., Scachetti-Pereira, R., Schapire, R.E., Soberón, J., Williams, S., Wisz, M.S. & Zimmermann, N.E. (2006) Novel methods improve prediction of species' distributions from occurrence data. *Ecography* 29: 129–151. http://dx.doi.org/10.1111/j.2006.0906-7590.04596.x
- Erixon, P., Svennblad, B., Britton, T. & Oxelman, B. (2003) Reliability of Bayesian posterior probabilities and bootstrap frequencies in phylogenetics. *Systematic Biology* 52: 665–673.
- Fawcett, W. & Rendle, A.B. (1910) Flora of Jamaica, containing descriptions of the flowering plants known from the island 1. Orchidaceae. Clowes, London, 121 pp. http://dx.doi.org/10.5962/bhl.title.2760
- Felsenstein, J. (1985) Confidence limits on phylogenies: an approach using the bootstrap. *Evolution* 39: 783–791. http://dx.doi.org/10.2307/2408678
- Fitch, W.M. (1971) Toward defining the course of evolution: minimum change for a specific tree topology. *Systematic Zoology* 20: 406–416.

http://dx.doi.org/10.2307/2412116

- Freudenstein, J.V., van den Berg, C., Goldman, D.H., Kores, P.J., Molvray, M. & Chase, M.W. (2004) An expanded plastid DNA phylogenetic analysis of Orchidaceae and analysis of jackknife clade support strategy. *American Journal of Botany* 91: 149–157. http://dx.doi.org/10.3732/ajb.91.1.149
- Górniak, M., Paun, O. & Chase, M.W. (2010) Phylogenetic relationships within Orchidaceae based on a low-copy nuclear coding gene, Xdh: Congruence with organellar and nuclear ribosomal DNA results. *Molecular Phylogenetics and Evolution* 56: 784–795.
- Govaerts, R., Bernet, P., Kratochvil, K., Gerlach, G., Carr, G., Alrich, P., Pridgeon, A.M., Pfahl, J., Campacci, M.A., Holland Baptista, D., Tigges, H., Shaw, J., Cribb, P., George, A., Kreuz, K. & Wood, J. (2013) *World checklist of Orchidaceae*. Royal Botanic Gardens, Kew. Available from: http://apps.kew.org/wcsp/ (accessed: 12 April 2013).
- Grisebach, A.H.R. (1864) Flora of the British West Indian Islands. Reeve, London, 789 pp. http://dx.doi.org/10.5962/bhl.title.56664
- Hijmans, R.J., Cameron, S.E., Parra, J.L., Jones, P.G. & Jarvis, A. (2005) Very high resolution interpolated climate surfaces for global land areas. *International Journal of Climatology* 25: 1965–1978. http://dx.doi.org/10.1002/joc.1276
- Hoehne, F.C. (1939) Dezoito novas espécies para a flora do Brasil e outras regiões da América Meridional e Central. Orchidaceae. *Arquivos de Botânica do Estado de São Paulo, nova série* 1: 41–49.
- Hoehne, F.C. (1942) Orchidaceas. *Cyanaeorchis. In*: Hoehne, F.C. (ed.) *Flora Brasilica vol. 12, 6*. Secretaria da Agricultura, Indústria e Comércio de São Paulo, São Paulo, pp. 43–45, t. 26.
- Hooker, W.J. (1824) Polystachya luteola. Exotic Flora 2: 103.
- IUCN. (2001) IUCN Red List categories and criteria, Version 3.1. IUCN Species Survival Commission, Gland, 30 pp.

Jackson, G. (1811) Botanist's repository 10: 626.

- Kress, W.J., Prince, L.M. & Williams, K.J. (2002) The phylogeny and a new classification of the gingers (Zingiberaceae): evidence from molecular data. *American Journal of Botany* 89: 1682–1696. http://dx.doi.org/10.3732/ajb.89.10.1682
- Kunth, K.S. (1822) Synopsis plantarum 1. Levrault, Paris, 491 pp.
- Linden, L. & Rolfe, R.A. (1892) Eulophiella elisabethae. Lindenia 3: 29.
- Lindley, J. (1821a) Eulophia. Botanical Register 7: 573.
- Lindley, J. (1821b) Oeceoclades maculata. Collectanea Botanica 3: 15.
- Lindley, J. (1826) Vandeae. Orchidearum Sceletos 7: 14.
- Lindley, J. (1830–1840) The genera and species of orchidaceous plants. Ridgways, London, 553 pp.
 - http://dx.doi.org/10.5962/bhl.title.499
- Lindley, J. (1835) Grobya amherstiae. Edwards's Botanical Register 20: 1740.

- Lindley, J. (1843a) Warrea. Edwards's Botanical Register, miscellaneous matter 29: 14.
- Lindley, J. (1843b) Cycnoches pentadactylon. Edwards's Botanical Register 29: 22.
- Lindley, J. (1844) Ansellia. Edwards's Botanical Register 30: 12.
- Lindley, J. (1847) Eriopsis biloba. Edwards's Botanical Register 33: 9.
- Lindley, J. (1855) Oncidium. Folia Orchidacea 6: 1-61.

http://dx.doi.org/10.5962/bhl.title.51709

Lindley, J. & Bauer, F.A. (1830–1838) *Illustrations of orchidaceous plants*. Ridgways, London, 75 pp. http://dx.doi.org/10.5962/bhl.title.499

Linnaeus, C. (1767) Systema naturae, ed. 12, vol. 2. Stockholm, 735 pp.

Menezes, L.C. (1992) Cyanaeorchis Barb.Rodr. Boletim CAOB 16: 16-19.

Menezes, L.C. (1995) In memory of Dr. J. A. Fowlie: Cyrtopodium fowliei. Orchid Digest 59: 17-18.

Menezes, L.C. (2004) Orquideas do Planalto Central Brasileiro (Orchids Brazilian Central Plateau). IBAMA, Brasília, 304 pp.

Monteiro, S.H.N., Selbach-Schnadelbach, A., Oliveira, R.P. & van den Berg, C. (2010) Molecular phylogenetics of *Galeandra* (Orchidaceae: Catasetinae) based on plastid and nuclear DNA sequences. *Systematic Botany* 35: 476–486. http://dx.doi.org/10.1600/036364410792495944

Murphy, H. & Lovett, J. (2007) Accounting for regional niche variation in habitat suitability models. *Oikos* 116: 99–110. http://dx.doi.org/10.1111/j.2006.0030-1299.15050.x

Nylander, J.A.A. (2004) MrModeltest v2. Program distributed by the author. Evolutionary Biology Centre, Uppsala University.

Pabst ,G.F.J. & Dungs, F. (1975) Orchidaceae Brasilienses, Vol. 1. Schmersow, Hildesheim, 408 pp.

Papes, M. & Gaubert, P. (2007) Modeling ecological niches from low numbers of occurrences: Assessment of the conservation status of poorly known viverrids (Mammalia, Carnivora) across two continents. *Diversity and Distributions* 13: 890–902. http://dx.doi.org/10.1111/j.1472-4642.2007.00392.x

Pfitzer, E.H.H. (1887) Entwurf einer natürlichen Anordnung der Orchideen. Winter's Universitätsbuchhandlung, Heidelberg, 108 pp.

Phillips, S.J., Dudik, M. & Schapire, R.E. (2004) A maximum entropy approach to species distribution modelling. *In: Proceedings of the 21st international conference on machine learning*. ACM, New York, pp. 655–662.

Pridgeon, A.M., Cribb, P.J., Chase, M.W. & Rasmussen, F.N. (2009) *Genera orchidacearum. Vol.5. Epidendroideae (part 2)*. Oxford University Press Inc., Oxford, 585 pp.

Reichenbach f., H.G. (1850) Beiträge zu einer Aequinoctialflor Amerika's. Die Orchideen. Linnaea 22: 809-867.

Rendle, A.B. (1895) Mr. Scott Elliot's tropical African orchids. Journal of Botany 33: 165-173.

Ribeiro, J.F. & Walter, B.M.T. (2008) As principais fitofisionomias do bioma Cerrado. *In:* Sano, S.M., Almeida, S.P. & Ribeiro, J.F. (eds.) *Cerrado: ecologia e flora.* Embrapa Informação Tecnológica, Brasília-DF, pp. 151–212.

Romero, G.A. & Carnevali, G. (1993) Reappraisal of subtribe Vargasiellinae (Maxillarieae, Orchidaceae). *Novon* 3: 79–80. http://dx.doi.org/10.2307/3391429

Ronquist, F., Huelsenbeck, J.P. & van der Mark, P. (2005) *MrBayes: Bayesian inference of Phylogeny*. Program distributed by the authors. Available from: http://mrbayes.sourceforge.net/index.php.

Salazar, G.A., Chase, M.W., Soto, M.A. & Ingrouille, M. (2003) Phylogenetics of Cranichideae with emphasis on Spiranthinae (Orchidaceae, Orchidoideae): evidence from plastid and nuclear DNA sequences. *American Journal of Botany* 90: 777–795. http://dx.doi.org/10.3732/ajb.90.5.777

Sánchez-Hernández, C. & Gaytán-Oyarzún, J.C. (2006) Two mini-preparation protocols to DNA extraction from plants with high polysaccharide and secondary metabolites. *African Journal of Biotechnology* 5: 1864–1867.

Schlechter, F.R.R. (1915) Die Orchideen. Parey, Berlin, 835 pp.

Schlechter, F.R.R. (1920) Beiträge zur Kenntnis der Orchidaceenflora von Parana. Repertorium Specierum Novarum Regni Vegetabilis 16: 316–334.

Schlechter, F.R.R. (1925) Imerinaea. Repertorium Specierum Novarum Regni Vegetabilis Beihefte 33: 152.

Seidenfaden, G. (1983) Orchid genera in Thailand. XI. Cymbidieae Pfitz. Opera Botanica 72: 1-124.

Simmons, M.P. (2004) Independence of alignment and tree search. *Molecular Phylogenetics and Evolution* 31: 874–879. http://dx.doi.org/10.1016/j.ympev.2003.10.008

Simpson, M.G. (2006) Plant systematics. Elsevier, Burlington, 590 pp.

Stearn, W.T. (1992) Botanical Latin. 4° ed. Timber Press, Portland, 546 pp.

Stockwell, D.R. & Noble, I.R. (1992) Induction of sets of rules from animal distribution data: a robust and informative method of data analysis. *Mathematics and Computers in Simulation* 32: 249–254. http://dx.doi.org/10.1016/0378-4754(92)90126-2

Sun, Y., Skinner, D.Z., Liang, G.H. & Hulbert, S.H. (1994) Phylogenetic analysis of *Sorghum* and related taxa using internal transcribed spacers of nuclear ribosomal DNA. *Theoretical and Applied Genetics* 89: 26–32. http://dx.doi.org/10.1007/bf00226978

Swartz, O.P. (1799) Cymbidium. Nova Acta Regiae Societatis Scientiarum Upsaliensis 6: 70.

Swofford, D.L. (2002) PAUP*. Phylogenetic analysis using parsimony (*and other methods). Version 4. Sinauer, Sunderland.

Szlachetko, D.L. (1995) Systema orchidalium. Fragmenta Floristica et Geobotanica, Supplement 3: 1–152.

Szlachetko, D.L. (2003) Gynostemia orchidalium III. Acta Botanica Fennica 176: 1-311.

Tamura, K., Dudley, J., Nei, M. & Kumar, S. (2007) MEGA4: Molecular evolutionary genetics analysis (MEGA) software version 4.0. *Molecular Biology and Evolution* 24: 1596–1599.

http://dx.doi.org/10.1093/molbev/msm092

Thouars, L.A.P. (1809) Extrait de trois mémoires lus à la première classe de l'institut, sur l'histoire des plantes orchidées des îles australes d'Afrique. *Nouveau bulletin des sciences / par la Société philomathique de Paris* 1: 314–319.

- Thuiller, W.L., Brotons, M., Araújo, B. & Lavorel, S. (2004) Effects of restricting environmental range of data to project current and future species distributions. *Ecography* 27: 165–172. http://dx.doi.org/10.1111/j.0906-7590.2004.03673.x
- Thunberg, C.P. (1818) Epidendrum dendrobioides. Plantarum Brasiliensium 2: 17.
- Toscano de Brito, A.L.V., Cribb, P.J. & Smidt, E.C. (2005) Checklist das orquídeas da Chapada Diamantina. *In*: Toscano de Brito, A.L.V. & Cribb, P.J. (eds.) *Orquídeas da Chapada Diamantina*. Nova Fronteira, Rio de Janeiro, pp. 278–285.
- van den Berg, C., Goldman, D.H., Freudenstein, J.V., Pridgeon, A.M., Cameron, K.M. & Chase, M.W. (2005) An overview of the phylogenetic relationships within Epidendroideae inferred from multiple DNA regions and recircumscription of Epidendreae and Arethuseae (Orchidaceae). *American Journal of Botany* 92: 613–624. http://dx.doi.org/10.3732/ajb.92.4.613
- Whitten, W.M., Williams, N.H. & Chase, M.W. (2000) Subtribal and generic relationship of Maxillarieae (Orchidaceae) with emphasis on Stanhopeinae: combined molecular evidence. *American Journal of Botany* 87: 1842–1856. http://dx.doi.org/10.2307/2656837

Additional specimens examined:—Cyanaeorchis arundinae: Amaral s.n. (HUFU 18370); Amaral 1224 (SP); Barroso et al. 509-68 (IPA, UB); Batista s.n. (BHCB), 312 (CEN), Batista et al. 2769 (BHCB); Boechat s.n. (ICN 44273); Brade 6855A (RB), 7575 (HB); Carvalho et al. 40 (RB); Duarte 2291 (RB), 4303 (HB, RB), 13911 (HB, HBG, M, NY); Dusen 7500 (HBG, K); Dutra 1015 (ICN), 1098 (ICN); Gaudichaud 175a (P), 176 (P); Glaziou s.n. (P 436668); Harley et al. 24924 (K, SPF); Hassler 5323 (G), 9677 (G, NY, W), 11406 (G); Hatschbach 22888 (F, K), 23285 (NY), 25107 (NY), 35541 (M), 43437 (NY, UB); Irwin et al. 8597 (HB, NY), 9007 (HB, NY, UB); Kirsten s.n. (CEN 46501, SP 28749); J. Klein 126 (BHCB); R.M. Klein 3344 (HB), 3505 (HB), 3562 (HB); Leinig s.n. (HB 41038); Leitão et al. 1350 (UEC); Lutz s.n. (HB 10733); Markgraf & Borges 10337 (HB); Mota & Giacomin 2337 (BHCB); Oliveira 435 (HUFU); Pedersen 5230 (K); Regnell ser. II 264 (S); Reitz & Klein 14195 (HB, RB); Ribas et al. 5769 (RB); Roth s.n. (ICN 68316); Sello 462-1341 (K); Smith & Klein 13627 (HB), 13669 (HB), 13971 (HB, NY, P); Sobral 9460 (RB); Stutzel s.n. (ICN 51518); Ule 7029 (HBG); Waechter 2000 (ICN); Weddell s.n. (P 436670). Cyanaeorchis minor: Dusen 15681 (S), 15708 (S), 15840 (AMES, NY); Hassler 9677a (G); Hatschbach 32806 (HBG, M); Hoehne 661 (M, NY); Jonsson 1307a (AMES, F); Klein 124 (BHCB); Paula-Souza et al. 8301 (SPF); Souza et al. 7230 (ESA, SP).