





https://doi.org/10.11646/phytotaxa.297.2.2

Speciation in the genera *Anthericum* and *Chlorophytum* (Asparagaceae) in Ethiopia—a molecular phylogenetic approach

CHARLOTTE S. BJORÅ¹*, MARTE ELDEN², INGER NORDAL², ANNE K. BRYSTING³, TESFAYE AWAS⁴, SEBSEBE DEMISSEW⁵ & MIKA BENDIKSBY^{1,6}

¹Natural History Museum, University of Oslo, P.O. Box 1172 Blindern, NO–0318 Oslo, Norway

²Department of Biosciences, University of Oslo, P.O. Box 1066 Blindern, NO-0316 Oslo, Norway

³Centre for Ecological and Evolutionary Synthesis, Department of Biosciences, University of Oslo, P.O. Box 1066 Blindern, NO–0316 Oslo, Norway

⁴Institute of Biodiversity Conservation, P.O. Box 30726, Addis Ababa, Ethiopia

⁵National Herbarium, College of Natural Sciences, University of Addis Ababa, P.O. Box 3434, Addis Ababa, Ethiopia

⁶NTNU University Museum, Norwegian University of Science and Technology, 7491 Trondheim, Norway

*Author for correspondence. Email: charlotte.bjora@nhm.uio.no

Abstract

Sister group relations of Ethiopian species of *Anthericum* and *Chlorophytum* and variation patterns in the *C. gallabatense* and *C. comosum* complexes were studied using molecular phylogenetic analyses, morphometrics, and scanning electron microscopy of seed surfaces. Results indicate that molecular data largely support previous morphological conclusions, and that speciation has occurred in Ethiopia at least three times in *Anthericum* and repeatedly within different subclades of *Chlorophytum*. Areas particularly rich in endemic species are the lowland area around Bale Mountains in SE Ethiopia and in the Beninshangul Gumuz regional state in W Ethiopia near the border to Sudan. A new species, *Chlorophytum mamillatum* Elden & Nordal, is described, and the names *C. tordense* and *C. tetraphyllum* are re-instated.

Key words: Anthericaceae, endemism, Horn of Africa, sister group relations, taxonomy

Introduction

The family Anthericaceae was revised for the Flora of Ethiopia and Eritrea (FEE) by Nordal (1997); different representatives are shown in Fig. 1 A–I. In APG III (2009), Anthericaceae is sunk into a broadly-defined Asparagaceae. In FEE, three species of *Anthericum* Linnaeus (1753: 310) and 23 species of *Chlorophytum* Ker Gawler (1807: 1071) were recorded, of which two and eight, respectively, are endemic to the Horn of Africa, including NE Kenya (Fig. 2A). Furthermore, there is a Somalian endemic element of seven species of *Chlorophytum* (Nordal & Thulin 1993; Thulin 1995; Nordal *et al.* 2001). Some unsolved problems in species delimitation were pointed out in the FEE, for example that "shade forms" of *C. gallabatense* Schweinfurth ex Baker (1876: 325) (Fig. 1H) might be confused with *C. comosum* (Thunberg 1794: 63) Jacques (1862: 345) because of the almost prostrate inflorescences in both. The two were, however, suggested to be distinguished on flower colour (greenish in the former and whitish in the latter) and on roots (lateral tubers in the former and subterminal tubers in the latter). This problem of species delimitation has so far not been solved.

Since 1997, the following three new endemic species of *Chlorophytum* have been described from Ethiopia: *C. herrmannii* Nordal & Sebsebe (2005: 326), *C. serpens* Sebsebe & Nordal (2005: 328), and *C. pseudocaule* Tesfaye & Nordal (2007: 129) (Fig. 1E). Further, the endemic *C. neghellense* Cufodontis (1939: 311) (Fig 1B) was transferred to *Anthericum* as *A. neghellense* (Cufodontis) Bjorå & Sebsebe (in Bjorå 2008: 122). In the current understanding of *Anthericum*, the genus consists of seven species, four of which are found in Ethiopia. *Chlorophytum*, on the other hand, includes around 180 species with 25 occurring in Ethiopia.

The genera *Anthericum* and *Chlorophytum* have recently been subjected to preliminary molecular phylogenetic investigations (Hoell 2005; Bjorå 2008; Elden 2010). Bjorå (2008) showed that specimens of *C. comosum* from southern Africa, where the type specimen was collected, did not group with "*C. comosum*" sensu Flora of Tropical East Africa (FTEA, Nordal *et al.* 1997).

Our primary aims with the present paper are:

- 1. To investigate the phylogenetic sister group relations of the Ethiopian species of *Anthericum* and *Chlorophytum* to elucidate possible speciation patterns.
- 2. To assess the variation patterns in the *C. gallabatense* and *C. comosum* species complexes and establish if the so-called "shade form" of *C. gallabatense* mentioned in FFE should be recognized taxonomically.

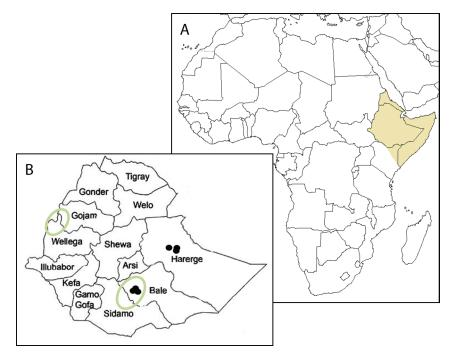


FIGURE 1. A. Map of Africa; Horn of Africa, including north-eastern Kenya, highlighted. B. Map of floristic regions in Ethiopia; dots displaying the distribution of *Chlorophytum mamillatum* ("shade form" of *C. gallabatense* in FFE). Green circles indicate the two main evolutionary hotspot areas of *Chlorophytum*.

Materials and Methods

Plant material for molecular work

Plant materials used in the present study are from herbarium specimens held at BRLU, ETH, K, O, and WAG, and from silica-dried leaf samples collected during field work in Ethiopia in 2007 (vouchers deposited at ETH). A total of 69 specimens (Table 1) were studied. Available specimens from Ethiopia were supplemented by specimens from other parts of Africa to attain a broader taxonomic and geographical context. Unfortunately, two relevant species, *C. inconspicuum* (Baker 1877: 71) Nordal (1993: 63) and *C. bifolium* Dammer (1905: 66), could not be included in the present study. Both species are very rare, and may have gone extinct. The species concepts followed herein are according to FTEA, FEE, and Flora Zambesiaca (Kativu *et al.* 2008). There is one discrepancy in these floras; *Chlorophytum tordense* Chiovenda (1916: 173) of FEE was reduced to *C. affine* Baker (1875: 160) var. *curviscapum* (Poellnitz 1942: 122) Hanid (1974: 588) in FTEA.

DNA extraction, PCR amplification and DNA sequencing

Total genomic DNA was extracted from herbarium specimens or silica-dried leaf samples using the DNeasy Plant mini kit (Qiagen, Hilden, Germany) following the manufacturer's instructions. We PCR amplified and sequenced one nuclear ribosomal (ITS1 = nuclear ribosomal internal transcribed spacer 1) and two plastid (*trn*L-F, *rps*16 intron) DNA regions. For amplifying the ITS1, we used modified versions of the primers ITS5 and ITS2 (White *et al.* 1990); ITS5mod: 5'GGAAGTAAAAGTCGTAACAAGG'3 and ITS2mod: 5'GCTACGTTCTTCATCGATGC'3. We used the e and f primers of Taberlet *et al.* (1991) and the rpsF and rpsR2R primers of Oxelman *et al.* (1997) to PCR amplify the *trn*L-F spacer and the *rps*16 intron, respectively.

The genetic regions were amplified from 2 μ L unquantified genomic DNA in 25 μ L reactions using either the

AmpliTaq DNA polymerase buffer II kit (Applied Biosystems, Foster City, CA, USA) containing 0.2 mM of each dNTP, 0.04 % bovine serum albumen (BSA), 0.01 mM tetramethylammonium chloride (TMACl), and 0.4 μ M of each primer, or the IllustraTM puReTaq Ready-To-Go PCR Beads (GE Healthcare, UK) with 1.5 μ L (5 μ M) of each primer and 20 μ L milliQ H₂O. We performed all amplifications on an Eppendorf Mastercycler EP gradient S under the following cycling conditions: 94°C for 2.5 min, 32 cycles of 94°C for 30 s, 53°C for 30 s, 72°C for 50 s, followed by 72°C for 4 min. We purified the PCR products using 2 μ L 10 times diluted ExoSAP-IT (USB Corporation, Cleveland, OH, USA) to 5 μ L PCR product, incubated at 37°C for 30 min followed by 15 min at 80°C. Prepared amplicons for sequencing, contained 1 μ L purified PCR product, 1 μ L of 10 μ M primer (the same primer as used for the PCR), and 8 μ L milliQ H₂O. After sequencing using the ABI BigDye Terminator sequencing buffer and the v3.1 Cycle Sequencing kit (Applied Biosystems), the sequences were processed on an ABI 3730 DNA analyser (Applied Biosystems). We assembled and edited the sequences using the ContiqExpress module in Vector NTI AdvanceTM 11.0 (Invitrogen Corporation, CA, USA). A total of 137 new sequences were generated for the present study (Table 1).

TABLE 1. List with voucher information (taxon name, herbarium, voucher identification and country of origin) and GenBank accession numbers for DNA sequences used in the present study. Sequences generated for the present have accession numbers beginning with KU880. Abbreviations: A. = Anthericum; C. = Chlorophytum; Herb. = voucher-holding herbarium; n/a = not available.

Taxon/Specimen No.	Herb.	Voucher ID	Locality	ITS1	trnL-F	rps16
Anthericum angustifolium Hochst. (1)		Sebsebe 4670	Ethiopia, Shewa, Changal area		KU880872	
A. angustifolium (2)	ETH	Edwards et al. 5041	Ethiopia, N slopes of Alagi Mts in Tigray	KU880774	KU880873	KU880819
A. corymbosum Baker (1)	0	Nordal 2276	Ethiopia, Bale: 38 km E of Robe	KU880775	KU880874	KU880820
A. corymbosum (2)	ETH	Nordal 4601	Kenya, K4, Mua Hills, SW of	EU128949	EU128939	EU128959
• • • • •			Nairobi			
A. jamesii Baker	ETH	Melaku & Kalaeb	Ethiopia, c. 10 km f the turn to El	KU880776	KU880875	KU880821
5		229	Siro wells			
A. neghellense (Cufod.) Bjorå &	ETH, O	Nordal et al. 2218	Ethiopia, Sidamo: 70 km S of	KU880777	KU880876	KU880822
Sebsebe	,		Agere Maryam			
A. ramosum L. (1)	0	Bjorå 855	Switzerland, Berner Oberland,	KU880778	KU880877	KU880823
		J	Schrändli			
A. ramosum (2)	0	1968-810-S	Cult. Sweden, Stemåsa, Øland	KU880779	KU880878	KU880824
A. sp.	ĔТН	Sebsebe 6743	Ethiopia, Bale: Mega		KU880879	
Agave chrysantha Peebles.	0	92-207S	Cult.		KU880881	
A. sp.	0	96-195S	Cult.	KU880781	KU880880	KU880826
C. affine Baker var. curviscapum	ETH	Nordal et al. 2289	Ethiopia, Bale: Sof Omar	KU880783	n/a	KU880828
(Poelln.) Hanid (1)			1			
C. affine var. curviscapum (2)	ETH	Sebsebe et al. 4274	Ethiopia, Bale: Sof Omar	KU880784	n/a	KU880829
C. affine var. affine (3)	0	Nordal & Bjorå 4552	Zambia N: Ntumbachusi falls	EF999985	EU000019	KU880830
C. africanum Engl. var. africanum	0	A. Bjørnstad 2054	Tanzania T7: Mbeya D.,	EF999986	EU000020	
		5	Magangwe			
C. africanum var. silvaticum (Dammer)	0	Nordal & Bjorå 4621	Kenya K3: Near Gilgil	EU000008	EU000041	EU128980
Meerts		5	,			
C. andongense Baker	0	Nordal & Biorå 5013	Tanzania T3: Pare D., near	EU128950	EU128940	EU128960
		j	Lembeni			
C. blepharophyllum Schweinf. ex	0	Hoell & Nordal 24	Zambia, B: Lukulu road	EF999989	EU000023	EU128961
Baker (1)			,			
C. blepharophyllum (2)	0	Hoell & Nordal 94	Zambia N, Lumangwe Falls	KU880785	KU880882	KU880832
<i>C. blepharophyllum</i> (3)	ĔТН	Tesfaye 1722	Ethiopia, Benishangul-Gumuz		KU880883	
			Region			
C. cameronii (Baker) Kativu (1)	K, BR	Reekmans 3955	Burundi, Bubanza, Gihungwe	KU880787	KU880884	n/a
C. cameronii (2)	ETH	Sebsebe <i>et al.</i> 6093	Ethiopia, Benshangul-Gumuz,		KU880885	
			Gojam			
C. colubrinum (1)	0	Nordal & Bjorå 4535		EF999991	EU000025	KU880835
C. colubrinum (2)	ŏ	Mitchel 35	Zambia: Sientambo, Kalome	EF999990	EU000024	
C. comosum (Thunb.) Jacques (1)	Õ	Bjorå 703	Tanzania T2: Kilimanjaro, Umwe			
		J	route			
C. comosum (2)	0	Bjorå 869	Tanzania T2: Pare Mts	KU880790	KU880887	KU880838
C. comosum (3)	ŏ	Bjorå 870	Tanzania T2: Pare Mts		KU880888	
C. comosum (4)	0	Hemp 3690	Tanzania T2: Kilimanjaro, forest	EU128952	EU128942	EU128964
()		1	Old Moshi			
C. comosum (5)	0	Nordal 3162	Zimbabwe, Cult. in Harare	EF999993	EU000027	KU880840
C. comosum (6)	ŏ	Nordal 3803	South Africa: Cape,	EF999992	EU000026	
	-		Grootvatersbosch			
C. ducis-aprutii Chiov.(1)	ETH	Elden, Tesfaye &	Ethiopia, betw Robe and Sof	KU880792	KU880889	KU880841
	2111	Nordal 1	Omar	110000772		110000011
C. ducis-aprutii (2)	ETH	Tesfaye 1783	Ethiopia, Bale	KU880793	KU880890	KU880842
C. filipendulum Baker (1)	0	Nordal 3219	Zimbabwe E: Chipinge D., Kiledo			
C. Jupenanium Baker (1)	0	1101001 5217	lodge	LU120950	20120944	LU120909
C. filipendulum (2)	0	Poulsen 956	Uganda U2: Masindi D. Budongo	EE000004	EU000028	EU128049
C. juipenuuum (2)	0	1 0015011 730	6	EF777774	E0000028	EU120908
			F.Res.		ntinued on t	

Jaxon Specimen No.Herb.Voucher IDLocalityIT. $trlF$ $rgs16$ C gallabatense Chwein (L) OElden, Tesfaye &Elhiopia, Sof OmarKU88079KU880891KU88089	TABLE 1. (Continued)	-					
$ \begin{array}{c} \mbox{Nordal 7} \\ C \ gallabatense (2) \\ C \ gallabatense (3) \\ C \ gallabatense (3) \\ C \ gallabatense (3) \\ C \ gallabatense (4) \\ C \ gallabatense (5) \\ C \ gallabatense (4) \\ C \ gallabatense (5) \\ C \ gallabatense (5) \\ C \ geophilum (2) \\ C \ geophilum (2) \\ C \ herrmanni (1) Nordal 4 Sobsebe \\ ETH \\ ETH \\ ETH \\ C \ herrmanni (2) \\ C \ hordal 4 Sobseb \\ C \ hordal 1507 \\ C \ hordal 4 Sobseb \\ C \ hordal 1507 \\ C \ hordal 4 Sobseb \\ C \ hordal 1507 \\ C \ hordal 1607 \\ C \ hordal 4 C \ hordal 1607 \\ C \$	Taxon/Specimen No.	Herb.	Voucher ID	Locality	ITS1	trnL-F	rps16
$ \begin{array}{cccc} gallabatense (2) & O & Elden, Tesfaye & Ehiopia, Sof Omar & KU880795 & KU880844 \\ Nordal 8 & Ehiopia, Shewa: 39 km S of \\ Agree Maryam & Zambia N: E of Mananga & KU88079 & KU880844 \\ KU88079 & KU88084 & KU880845 \\ C, cf. gallabatense (5) & O & Nordal 4560 & Zambia B: Lakulu road & EP999998 & EU000032 & EU128971 \\ C. geophilum Peter ex Poelln. (1) & ETH & Herrmann 36 & Ehiopia, Benshangul-Gumuz, \\ Gajam & Lakulu road & EP999998 & EU000032 & EU128971 \\ C. herrmanni (1) Nordal Sebsebe & ETH & Tesfaye et al. 1706 & Ehiopia, Benshangul-Gumuz, \\ C. harrmanni (2) & ETH & Tesfaye et al. 1706 & Ehiopia, Benshangul-Gumuz, \\ C. harrmanni (2) & ETH & Tesfaye 1276 & Ehiopia, Benshangul-Gumuz, \\ C. harrifoxiam Cufod. & ETH & O Nordal 251 & Ehiopia, Sidamo, near Neghele \\ C. harrifoxiam Cufod. & ETH & O Nordal 251 & Ehiopia, Sidamo, near Neghele \\ C. harrifoxiam Cufod. & ETH & O Nordal 4576 & Zambia B: Kaudu road & EU880808 & KU88084 & KU88084 \\ C. nacropprillm Asch. (1) & ETH & Herrmann 102 & Ehiopia, Sidamo, near Neghele \\ C. macropprillm Asch. (1) & ETH & Herrmann 102 & Ehiopia, Sidamo, near Neghele \\ C. macropprillm Asch. (1) & ETH & Herrmann 102 & Ehiopia, Sidamo, near Neghele \\ C. macropprillm Asch. (1) & ETH & Herrmann 102 & Ehiopia, Sidamo, near Neghele \\ C. macropprillm Asch. (1) & ETH & Nordal et al. 2260 & O & Nordal 1670 & Zambia S: S of Zimbabave & Chegutu & EU000003 & EU000037 & EU880853 \\ C. macniphillm Q: & O & Nordal et al. 2260 & O & Nordal 4162. & Zambia S: S of Zimba, & Ku880803 & KU880806 & KU880852 & KU880852 \\ C. papalulum Nordal & Thulin (1) & CTH & Staye & St$	C. gallabatense Schweinf. ex Baker (1)	0	Elden, Tesfaye &	Ethiopia, Sof Omar	KU880794	KU880891	KU880843
C. gallabatense (3)ETHNordal 2225Ethiopia, Shewa: 39 km S of Agere MaryamKU880796KU880893 KU880845 Agere MaryamC. gallabatense (5)ONordal 4560Zambia N: Lof MunungaKU880797KU880894 KU880846C. geophilum Peter ex Poelln. (1)ETHHerrmann 36Ethiopia, Benshangul-Gumuz, GojamEF999996EU000010 EU128971C. herrmannii (1) Nordal & SebsebeOHeell & Nordal 25Reigio, Tesfaye et al. 1706Ethiopia, Benshangul-Gumuz, GojamEU000012 EU128972C. herrmannii (2)ETHTesfaye et al. 1706Reigio, Nordal 4576Reigio, Zambia N: kundabwika FallsKU880806KU880896C. humifusum Cufod. C. luncefoilum Velv, ex BakerONordal 14576Zambabwe S: Maswingo, nearEU00001 EU128973C. anacrophyllum Asch. (1)ETHHerrmann 102Ethiopia, Nidamo, near Negehelle Tamazbabwe S: Maswingo, nearEU000002 EU000035 EU128973C. macrophyllum AschONordal 1507Zimbabwe S: Maswingo, nearEU000001 EU000034 KU880851C. macrophyllum Q)ONordal 1507Zimbabwe S: Maswingo, nearEU000002 EU000035 EU128974C. macrophyllum Q)ONordal 4276Zimbabwe S: Maswingo, nearEU000002 EU000035 EU128974C. macrophyllum Q)ONordal 4276Zimbabwe S: Maswingo, nearEU000002 EU000035 EU128974C. macrophyllum AschETHHerrmann 102Ethiopia, Sidamo: MegaEU000004 EU000037 KU880855C. macrophyllum Q)ONordal 4212261Ethiopia, Sidamo: MegaKU880806 KU880802 <td>C. gallabatense (2)</td> <td>0</td> <td>Elden, Tesfaye &</td> <td>Ethiopia, Sof Omar</td> <td>KU880795</td> <td>KU880892</td> <td>KU880844</td>	C. gallabatense (2)	0	Elden, Tesfaye &	Ethiopia, Sof Omar	KU880795	KU880892	KU880844
$ \begin{array}{c} C \ gallabatense (a) \\ C \ fg \ gallabatense (b) \\ C \ fg \ gallabatense (c) \\$	C. gallabatense (3)	ETH		1 /	KU880796	KU880893	KU880845
$ \begin{array}{c} C, geophilum Peter ex Poelln. (1) \\ C, geophilum Peter ex Poelln. (1) \\ C, geophilum (2) \\ C, geophilum (2) \\ C, herrmanni (1) Nordal & Sebsebe \\ C, herrmanni (2) \\ C, hurnifusum Cufod. \\ C, hurnifusum Cufod. \\ C, hurnifusum Cufod. \\ C, hurnifusum Schweint. \\ O \\ Interformanni (2) \\ C, hurnifusum Schweint. \\ O \\ Interformanni (2) \\ C, hurnifusum Cufod. \\ C, hurnifusum Schweint. \\ O \\ Interformanni (2) \\ C, hurnifusum Schweint. \\ O \\ I$	C gallabatense (4)	0	Nordal 4560		KU880797	KU880894	KU880846
C. geophilum Peter ex Poelln. (1)ETHHerrmann 36Ethiopia, Benshangul-Gumuz, GojamKU88079n/aKU88087C. geophilum (2)OHell & Nordal 26Zambia B: Lukulu roadEF999998EU000032EU128973C. herrmannii (2)ETHTesfaye et al. 1706Ethiopia, Benshangul-GumuzKU880800KU880896KU880896C. hunifisum Cufod.ETH, ONordal 2551Ethiopia, Sidamo, near NeghelKU880800KU880896KU880896C. lancifolium Welw. ex BakerONordal 1507Zimbia N: Kundabwika FallsKU880801n/an/aC. macrophyllum Ach. (1)ETHHerrmann 102Ethiopia, Sikaro, nearEU000001EU000035EU128945EU128973C. macrophyllum Ach. (1)ETHHerrmann 102Ethiopia, Sikaro, nearKU880802KU880802KU880805C. macrophyllum Ach. (1)ETHHordal et al. 2260Ethiopia, Sikaro, nearKU880803KU880898KU880853C. macrophyllum Ach. (1)ETHNordal et al. 2260Nordal et al. 2264Ethiopia, Sikaro, nearKU880803KU880804KU880805C. mamillatum sp. nov.ETHNordal et al. 2264Ethiopia, Sidamo: MegaKU880803KU880804KU880804KU880804C. pendulum Nordal & Thulin (1)ONordal et al. 2264Ethiopia, Sidamo: MegaKU880807KU880805KU880805C. polystachys BakerONordal et al. 2264Ethiopia, Sidamo, Dollo areaKU880807KU880805KU880805C. parseiflorum Baker (1)O <td></td> <td></td> <td></td> <td></td> <td></td> <td></td> <td></td>							
$ \begin{array}{c} C \ geophilum (2) \\ C \ herrmannii (1) Nordal & Sebsebe \\ C \ herrmannii (1) Nordal & Sebsebe \\ C \ herrmannii (2) \\ C \ herremannii (2) \\ C \ herrmannii (2) \\ C \ herrmannii (2) \\ C \ herrmannii (2) \\ C \ herremannii (2) \\ C \ hordal (2) \\$				Ethiopia, Benshangul-Gumuz,			
C. herrmannii (1) Nordal & SebsebeETHTesfaye et al. 1706Ethiopia, Benshangul-Gumuz RegionKU880895KU880895KU880896KU880896KU880896KU880896KU880896KU880896KU880896KU880896KU880896KU880896KU880896KU880896KU880897KU880896KU880896KU880896KU880896KU880896KU880897KU880897KU880897KU880896KU880896KU880896KU880896KU880897KU880897KU880897KU880897KU880897KU880897KU880897KU880897KU880897KU880897KU880897KU880897KU880897KU880852KU880852KU880852KU880852KU880852KU880852KU880852KU880852KU880852KU880853KU880854KU880853KU880853KU880853KU880854KU880853KU880853KU880854KU880855KU880855KU880854KU880855	C geophilum (?)	0	Hoell & Nordal 26		EF999998	EU000032	EU128972
RegionRegionC. herrmannii (2)ETHTesfaye 1276Ethiopia, Benishangul Gunuz Ethiopia, Benishangul Gunuz Zambia N. Kudabwika FallsKU880800KU880896 KU880849C. hunifisum Cufod. C. lancifolium Welw, ex Baker O. Nordal 1507ETH, O Nordal 2251Ethiopia, Sidamo, near Neghelle Ethiopia, Sidamo, Nega Ethiopia,							
C. herrmannii (2)ETHTesfaye 1276Ethiopia, Benishangul GumuzKU880800KU880896KU880849C. humifusum Cufod.ETH, ONordal 2251RegionEthiopia, Sidamo, near NeghelleKU880801n/an/aC. long/filum Schweinf.ONordal 4576Zambia N: Kundabwika FallsEU100001EU128975EU128975C. macrophyllum Asch. (1)ETHHerrmann 102GNordal 1033Ethiopia, SthewardEU000001EU000035EU28974C. macrophyllum Asch. (1)ETHHerrmann 102GNordal 1033Ethiopia, Wellega, TshebaronaKU880802KU880898KU880852C. macrophyllum Asch. (1)ONordal 1033Ethiopia, Wellega, TshebaronaKU880801KU880802KU880853C. macrophyllum Sp. nov:ETHONordal et al. 2260Ethiopia, Wellega, TshebaronaKU880803KU880906KU880856C. pendulum Ordal & Thulin (1)ETHTesfaye & Nordal et al. 2294Ethiopia, Wellega, Tshebaro, Ku880854KU880805KU880805KU880805C. pseudocaule Tesfaye & NordalETHTesfaye 1731Ethiopia, Bale: Region, 36 km SKU880806KU880805KU880857C. precultum Mordal & ThulinONordal et al. 2284Zambia N: E of Mununga BridgeKU880806KU880805KU880857C. precultum BakerONordal et al. 2284Zambia N: E of Mununga BridgeKU880806KU880857C. precultum Mordal & ThulinONordal et al. 2284Zambia N: E of Mununga BridgeKU880806KU880855 <td></td> <td>2111</td> <td>10014900141111100</td> <td>· · ·</td> <td>1200007777</td> <td>120000070</td> <td>120000010</td>		2111	10014900141111100	· · ·	1200007777	120000070	120000010
C. humfjusum Cufod. C. lancrofiburum Welve, se Baker O. Nordal 4576ETH, O. Nordal 2571Ethiopia, Sidamo, near Neghelle Zambia N: Kundabwika FildsKU880801 EU128973n/an/aC. lancrofiburum Schweinf.O. Nordal 4576Zambia N: Kundabwika FildsEU128973EU128973C. macrophyllum Asch. (1)ETHHerrmann 102Bithopia, Sikamo, near Great ZimbabweKU880802KU880828KU880852C. macrophyllum Asch. (1)ETHHerrmann 102Nordal 1033Ethiopia, Sikamo, near Great ZimbabweKU880801KU880801KU880852C. macrophyllum Asch. (1)ETHNordal 1033Ethiopia, Sikamo, near Great ZimbabweKU880801KU880806KU880862C. mamillatum sp. nov.ETHC Herth, Tesfaye & Nordal 9Ethiopia, Sidamo, MegaKU880803KU880890KU880852C. pendulum (2)ONordal et al. 2294Ethiopia, Sidamo, MegaKU880803KU880890KU880855C. pelystachys BakerOHoell & Nordal 7Zambia S: S of Zimba, Monachongwe farmEU000006EU000039KU880857C. preoducaule Tesfaye & NordalETHTesfaye 1731Ethiopia, Bale: Sof Omar AsosaKU880805KU880905KU880857C. preoraprum Nordal & Thulin C. sparsiflorum BakerONordal et al. 2288 OSidamo, DiagaKU880806KU880805KU880805C. procarpum Nordal & Thulin C. sparsiflorum BakerONordal et al. 2281Cambia S: S of Zimba AsosaKU880805KU880805KU880805C. sparsiflorum BakerO </td <td>C. herrmannii (2)</td> <td>ETH</td> <td>Tesfaye 1276</td> <td>Ethiopia, Benishangul Gumuz</td> <td>KU880800</td> <td>KU880896</td> <td>KU880849</td>	C. herrmannii (2)	ETH	Tesfaye 1276	Ethiopia, Benishangul Gumuz	KU880800	KU880896	KU880849
C. Lancifolium Welw, ex BakerONordal 4576Zambia N: Kundabwika FallsEU128957EU128945EU128973C. longifolium Schweinf.ONordal 1507Zimbabwe S: Maswingo, nearEU000001EU000034KU880851C. macrophyllum Asch. (1)ETHHerrmann 102Ethiopia; Jt km E of NekemteEU000002EU000035EU128974C. macrophyllum Q:ONordal 1033Strike Strike Stri	C humifusum Cufod	ETU O	Nordal 2251		KT1880801	n/o	n/0
C. longifolium Schweinf.ONordal 1507Zimbabwe S: Maswingo, near Great ZimbabweEU000001EU000034KU880851C. macrophyllum Asch. (1)ETHHerrmann 102Ethiopia, Wellega, Tsheborona Ethiopia: 51 km E of NekemiteKU880802KU880898KU880852C. macrophyllum (2)ONordal 1033Ethiopia, Wellega, Tsheborona SRGHKU880801KU880802KU880803KU880853C. mamillatum sp. nov.ETH, OElden, Tesfaye & Nordal 9Ethiopia, Sidamo: Mega Ethiopia: Bale Region, 36 km S of GimirKU880804KU880804KU880804KU880890KU880854C. polystachys BakerOHoell & Nordal et al. 2260 OEthiopia, Sidamo: Mega Ethiopia, Wellega, 15 km E of AsosaKU880804KU880804KU880857C. peduduan (2)ONordal et al. 2260 OBjorá 657 OStamba N: E of Mununga Bridge Zambia N: E of Mununga Bridge C. pubiflorum BakerCNordal et al. 2284 OKU880805KU880805KU880905KU880857C. sparsiflorum BakerONordal et al. 2281 OBjorá 657 C zambia N: E of Mununga Bridge C. sparsiflorum Baker (1)ONordal et al. 2281 Cameroon, Litoral Province, Bekob campKU880805KU880904KU880864C. subpetiolatum (Baker) Kativu (1) C. subpetiolatum (2)OHoell & Nordal 2 Hoell & Nordal 2Zambia S: S of Zimba, Cameroon, Litoral Province, Bekob campEU000001EU000042KU880864C. subpetiolatum (2)OHoell & Nordal 2 Hoell & Nordal 2Zambia S: S of Zimba, B: Road to Monyo <td></td> <td></td> <td></td> <td></td> <td></td> <td></td> <td></td>							
C. macrophyllum Asch. (1) C. macrophyllum (2)ETH OHerrmann 102 OGreat Zimbabwe Ethiopia, Wellega, Isheborona Ethiopia, Silame, Isheborona Ethiopia, Silame, SoconKU880802 KU880852 EU000003 EU128974 EU000003 FW1880853C. mamillatum sp. nov. C. mamillatum sp. nov.ETH, OElden, Tesfaye & Nordal et al. 2260Ethiopia, Sidamo: Mega Ethiopia, S							
C. macrophyllum Asch. (1)ETHHerrmann 102Ethiopia, Wellega, TsheboronaKU880802KU8808952C. macrophyllum (2)ONordal 1033Ethiopia, S1 km E of NekemuEU000002EU000035EU128974C. macrophyllum sp. nov.SRGHKU880810KU880802KU880802KU880802KU880802C. mamillatum sp. nov.ETHOKotal et al. 2294Ethiopia, Sidamo: MegaKU880803KU880899KU880854C. pendulum (2)ONordal et al. 2294Ethiopia, Sidamo: MegaKU880803KU880899KU880855C. polystachys BakerOHoell & Nordal 7Zambia S: S of Zimba, AsosaEU000006EU000039KU880857C. pseudocaule Tesfaye & NordalETHTesfaye 1731Ethiopia, Wellega, 15 km E of KU880855KU880805KU880901KU880857C. picytachys BakerOHoell & Nordal 7Zambia S: S of Zimba, AsosaEU000006EU000039KU880857C. preocarpum Nordal & Thulin C. pubribracteatum (De Wild) Kativu C. sparsiflorum 12)ONordal 4561Zambia N: E of Mununga Bridge Zambia N: E of Mununga Bridge Zambia N: E of Mununga Bridge Zambia N: E of Mununga Bridge KU880806KU880806KU880806KU880866C. sparsiflorum (2)WAGWieringa et al. 5921Cameroon, Littoral Province, Bekob campKU880813n/aKU880865C. subpetiolatum (Baker) Kativu (1) C. subpetiolatum (2)OHoell & Nordal 12Zambia S: S of Zimba, Zambia S: S of Zimba, Bekob campEU000001EU000044KU880867<	e. tongijottum Senwenn.	0	101001 1507	e	LCCCCCC	E0000004	Recourse
C. macropfyllum(2)ONordal 1033Ethiopia: 51 km E of NekemteEU000002EU000035EU128974C. macrosporum BakerO,Kativu 255Zimbabwe C: ChegutuEU000004EU000037KU880853C. mamillatum sp. nov.Ethiopia. Stadmo: MegaKU880810KU880906KU880862C. mamillatum sp. nov.ETHETHNordal et al. 2260Ethiopia: Salaro: MegaKU880803KU880899KU880854C. pendulum Nordal & Thulin (1)ONordal et al. 2294Ethiopia: Bale Region, 36 km SEU000006EU000039KU880854C. pendulum (2)ONordal et al. 2294Ethiopia: Bale Region, 36 km SEU000006EU000039KU880856C. pseudocaule Tesfaye & NordalETHTesfaye 1731Ethiopia, Bale: Sof Omar AsosaEU880806KU880807KU880857C. pterocarpum Nordal & Thulin C. subflorum BakerONordal et al. 2288Ethiopia, Bale: Sof Omar Zambia S: C of Munuga Bridge C. sparsiflorum BakerKU880807KU880859KU880859KU8808057C. sparsiflorum Baker (1)WAGWieringa et al. 5921Cameroon, Littoral Province, AkieniEthiopia, Sidamo, Dollo area AkieniKU880813n/aKU880866C. sparsiflorum (2)WAGWieringa et al. 4521Zambia S: S of Zimba, Monachongwe farmEU000009EU000042KU880864C. sparsiflorum (2)WAGWieringa et al. 4521Zambia S: S of Zimba, Monachongwe farmEU000009EU000044KU880866C. suppetiolatum (Baker) Kativu (1)OHoel	C macrophyllum Asch (1)	ETH	Herrmann 102		KU880802	KU880898	KU880852
C. macrosporum BakerO.Kativu 255Zimbabwe C: ChegutuEU000004EU000037KU880853C. mamillatum sp. nov.ETH, O Elden, Tesfaye & Nordal 9Ethiopia, Welmel River, Fenkel KebaleKU880810KU880906KU880862C. mamillatum sp. nov.ETHETHETHEthiopia, Sidamo: Mega of GinirKU880803KU880899KU880854C. pendulum (2)ONordal et al. 2260Ethiopia, Sidamo: Mega of GinirKU880804KU880809KU880857C. polystachys BakerOHoell & Nordal et al. 2280Ethiopia, Bale Region, 36 km S of GinirEU000006EU000039KU880857C. pseudocaule Tesfaye & NordalETHTesfaye 1731Ethiopia, Bale: Sof Omar AsosaKU880807KU880807KU880805C. protrocarpum Nordal & Thulin C. pubribracteatum (De Wild) Kativu C. somaliense BakerONordal et al. 2288Ethiopia, Bale: Sof Omar Zambia N: E of Mununga Bridge C. Sidamo, Dollo areaKU880807KU880903KU880859C. sparsiflorum (2)WAGWieringa et al. 6422 ETHGameroon, Littoral Province, Bekob campKU880813n/aKU880864C. subpetiolatum (Baker) Kativu (1) C. subpetiolatum (2)OHoell & Nordal 15 ETHZambia S: So f Zimba, Momachongwe farmEU000004EU000043KU880867C. subpetiolatum (2)ETHHerrman 206 ETHAsigaSof Zimba, AktiviEU000004EU000044KU880867C. subpetiolatum (2)OHoell & Nordal 15 ETHZambia S: So f Zimba, Momachongwe farm							
SRGH ETH, O Elden, Tesfaye & Nordal 9Ethiopia, Welmel River, Fenkel KebaleKU880810KU880906KU88082C. mamillatum sp. nov. C. pendulum Nordal & Thulin (1)ETH ETHNordal et al. 2260Ethiopia, Sidamo: Mega Ethiopia: Bale Region, 36 km S of GinirKU880804KU880899 KU880854C. polystachys BakerOHoell & Nordal 7Zambia S: of Zimba, Monachongwe farmEU000006EU000039KU880857C. pseudocaule Tesfaye & NordalETHTesfaye 1731Ethiopia, Bale: Sof Omar AsosaKU880805KU880901KU880857C. pterocarpum Nordal & Thulin C. pubiflorum BakerONordal et al. 2288Ethiopia, Bale: Sof Omar Zambia S: C fupitaKU880806KU880902KU880859C. sparsiflorum Baker (1)ONordal et al. 2284Ethiopia, Sidamo, Dollo area Ethiopia, Sidamo, Dollo area Bekob ecampKU880806KU880805KU880861C. sparsiflorum (2)WAGWieringa et al. 6522Gabon, Haut-Ogooué, close to AkieniKU880813n/aKU880861C. subpetiolatum (Baker) Kativu (1) C. subpetiolatum (Baker) Kativu (1) C. subpetiolatum (2)OHoell & Nordal 2 THZambia S: of Zimba, C. subpetiolatum (2)EU000044KU880867C. subpetiolatum (2)ETHEnsermu & Lemessa 3503A. Bjørnstad 2804Ku980814KU880861C. subpetiolatum (2)C. tetraphyllum Baker (1)FTHEnsermu & Lemessa 3503AbebaEU000011EU000044C. subpetiolatum (2)ETHNordal 1030Ethiopia, Shewa: 3 km W of AddisKU88081							
C. manillatum sp. nov. C. pendulum Nordal & Thulin (1)ETH ETH ETHNordal et al. 2260 Nordal et al. 2294KebaleC. pendulum (2)ONordal et al. 2294Ethiopia, Sidamo: Mega Ethiopia: Bale Region, 36 km S of GinirKU880803KU880899KU880854C. polystachys BakerOHoell & Nordal 7Zambia S: S of Zimba, Ethiopia, Wellega, 15 km E of AsosaEU000006EU000039KU880857C. pseudocaule Tesfaye & NordalETHTesfaye 1731Ethiopia, Bale: Sof Omar Biorá 657KU880806KU880902KU880857C. pterocarpum Nordal & Thulin C. nubiforum BakerONordal et al. 2288 Nordal 4561Zambia N: E of Mununga Bridge Zambia N: E of Mununga Bridge Zambia N: E of Mununga Bridge C. somaliense BakerKU880904KU880905KU880905KU880905C. sparsiflorum Baker (1)WAGWieringa et al. 6452Gabon, Haut-Ogooué, close to AkiéniKU880808KU880905KU880866C. supertiolatum (Baker) Kativu C. supertiolatum (Baker)OHoell & Nordal 2Zambia S: S of Zimba, Gabon, Haut-Ogooué, close to AkiéniEU000004KU880967KU880967C. supertiolatum (2)ETHETHEnsermu & Lemessa 3503Rordal 2Zambia B: Road to MouyoEU000011EU000044KU880867C. supertiolatum (2)ETHETHEnsermu & Lemessa 3503Ethiopia, Shewa: 3 km W of AddisKU880910KU880908 NU880868C. supertiolatum (2)ETHETHEnsermu & Lemessa 3503Ethiopia, Shewa: 3 km W of AddisKU880910KU880861 <td>1</td> <td></td> <td></td> <td>e</td> <td></td> <td></td> <td></td>	1			e			
C. mamillatum sp. nov. C. pendulum Nordal & Thulin (1)ETH ETH Nordal et al. 2260Ethiopia, Sidamo: Mega Ethiopia, Sidamo: MegaKU880803KU880899KU880854C. pendulum (2)ONordal et al. 2260Ethiopia, Sidamo: Mega Ethiopia, Bale Region, 36 km S of GinirKU880804KU880809KU880855C. polystachys BakerOHoell & Nordal 7Zambia S: S of Zimba, Monachongwe farmEU00006EU000039KU880857C. pseudocaule Tesfaye & NordalETHTesfaye 1731Ethiopia, Bale: Sof Omar AsosaKU880805KU880902KU880857C. pterocarpum Nordal & Thulin C. publibracteatum (De Wild) Kativu C. somaliense BakerONordal et al. 2288Ethiopia, Bale: Sof Omar Zambia N: E of Mununga Bridge Zambia N: E of Mununga Bridge Ethiopia, Sidamo, Dollo areaKU880805KU880902KU880805C. sparsiflorum Baker (1)WAGWieringa et al. 5921Cameroon, Liutoral Province, AkiéniKU880812n/aKU880864C. subpetiolatum (Baker) Kativu (1) C. subpetiolatum (2)OHoell & Nordal 15 Herrman 206Zambia S: S of Zimba, A. Bjørnstad 2804EU000004EU000044KU880867C. sutffruticosum Baker (1)ETHEnsermu & Lemessa 3503C. tetraphyllum Baker (1)ETHEnsermu & Lemessa 3503Zambia S: S of Zimba, Gojam: AssosaEU000004KU8808067C. sutffruticosum Baker (1)ETHEnsermu & Lemessa 3503Entiopia, Shewa: 3 km W of AddisKU880916KU880990 KU880867C. tetraphyllum Baker (1)ETHEnsermu & Lemessa 3503 <td>C. mamillatum sp. nov.</td> <td>ETH, O</td> <td></td> <td>1 · · · · · · · · · · · · · · · · · · ·</td> <td>KU880810</td> <td>KU880906</td> <td>KU880862</td>	C. mamillatum sp. nov.	ETH, O		1 · · · · · · · · · · · · · · · · · · ·	KU880810	KU880906	KU880862
C. pendulum Nordal & Thulin (1)ETHNordal et al. 2260Ethiopia, Sidamo: MegaKU880803KU880899KU880854C. pendulum (2)ONordal et al. 2294Ethiopia, Bale Region, 36 km SGinrKU880804KU880900KU880855C. polystachys BakerOHoell & Nordal 7Zambia S: S of Zimba, Monachongwe farmEU000006EU000039KU880857C. pseudocaule Tesfaye & NordalETHTesfaye 1731Ethiopia, Bale: Sof Omar AsosaKU880805KU880901KU880857C. pterocarpum Nordal & Thulin C. pubiflorum BakerONordal et al. 2288Ethiopia, Bale: Sof Omar Zambia N: E of Mununga Bridge KU880806KU880903KU880805KU880903KU880868C. somaliense Baker C. sparsiflorum (2)WAGWieringa et al. 5921Cameroon, Littoral Province, AkieniKU880812n/aKU880864C. subpetiolatum (Baker) Kativu C. subpetiolatum (2)OHoell & Nordal 15 Hermann 206Zambia S: S of Zimba, AkieniEU000009EU000042KU880867C. subpetiolatum (2)ETH C. subpetiolatum (2)Hoell & Nordal 15 Hermann 206Zambia S: S of Zimba, A. Bjørnstad 2804EU000010EU000044KU880867C. tetraphyllum Baker (1)ETH C. tetraphyllum Baker (1)ETH Ensermu & Lemessa 3503Ensermu & Lemessa 3503Ethiopia, Shewa: 3 km W of AddisKU880815KU880908 n/a KU880807C. viridescens Engl.ONordal 1030Ethiopia, Shewa: 51 km AW FinchaEU000012EU000045EU280876	C mamillatum sp. nov	FTH	Norual 9	Kebale			
C. pendulum (2)ONordal et al. 2294Ethiopia: Bale Region, 36 km S of GinirKU880804KU880900KU880855C. polystachys BakerOHoell & Nordal 7Zambia S: S of Zimba, Monachongwe farmEU000003KU880856C. pseudocaule Tesfaye & NordalETHTesfaye 1731Ethiopia, Bale: Sof Omar AssoaKU880805KU880901KU880857C. pterocarpum Nordal & Thulin C. pubiflorum BakerONordal et al. 2288Ethiopia, Bale: Sof Omar Zambia N: E of Mununga BridgeKU880806KU880902KU880859C. somalinese Baker C. sparsiflorum Baker (1)ONordal et al. 5921Zambia N: E of Mununga Bridge Ethiopia, Sidamo, Dollo area (C. sparsiflorum (2)WAGWieringa et al. 6452KU880806KU880806KU8808064C. sparsiflorum (2)WAGWieringa et al. 6452Gabon, Haut-Ogooué, close to AkiéniKU880813n/aKU880864C. subpetiolatum (Baker) Kativu (1) C. subpetiolatum (2)OHoell & Nordal 15 Herrman 206Zambia S: S of Zimba, Herrman 206EU000044KU880867C. tetraphyllum Baker (1)ETHEnsermu & Lemessa 3503Zambia S: S of Zimba, Herrman 206EU000014KU880909KU880868C. tetraphyllum (2)ETHNordal 1030Ethiopia, Shewa: 3 km W of AddisKU880816KU880910KU880870C. viridescens Engl.ONordal 1030Ethiopia, Shewa: 3 km W of AddisKU880910KU880870C. viridescens Engl.ONordal 1030Ethiopia, Shewa: 3 km W of AddisKU880910KU880870			Nordal et al. 2260	Ethiopia Sidamo [.] Mega	KU880803	KU880899	KU880854
of Ginir C. polystachys BakerOHoell & Nordal 7Jambia S: S of Zimba, Monachongwe farmEU00006EU000039KU880856C. pseudocaule Tesfaye & NordalETHTesfaye 1731Tesfaye 1731Ethiopia, Wellega, 15 km E of AsosaKU880805KU880901KU880857C. pterocarpum Nordal & Thulin C. pubiflorum BakerONordal et al. 2288Ethiopia, Bale: Sof Omar Zambia N: E of Mununga Bridge Zambia C: ChipataKU880806KU880902KU880805C. rubribracteatum (De Wild) Kativu C. somaliense BakerONordal et al. 5921Zambia C: Chipata Ethiopia, Sidamo, Dollo area Gabon, Haut-Ogooué, close to AkiéniKU880809KU880903KU880860C. sparsiflorum (2)WAGWieringa et al. 6452Gabon, Haut-Ogooué, close to AkiéniKU880813n/aKU880866C. subpetiolatum (Baker) Kativu (1) C. subpetiolatum (2)OHoell & Nordal 15 Herrmann 206FTHEnsermu & Lemessa 3503Zambia B: Road to Mouyo Ethiopia, Sidamo, BakerEU000009EU000042KU880867C. tetraphyllum (2)ETHEnsermu & Lemessa 3503Ethiopia, Shewa: 3 km W of Addis Ku880815KU880910KU880869C. viridescens Engl.ONordal 1030Ethiopia, Shewa: 12: Moshi-Arusha Rd.EU000012EU000045EU200045							
C. polystachys BakerOHoell & Nordal 7Zambia S: S of Zimba, Monachongwe farmEU000006EU000039KU880856C. pseudocaule Tesfaye & NordalETHTesfaye 1731Ethiopia, Wellega, 15 km E of AsosaKU880805KU880901KU880857C. pterocarpum Nordal & Thulin C. pubiflorum BakerONordal et al. 2288Ethiopia, Bale: Sof Omar Zambia N: E of Mununga Bridge Zambia C: ChipataKU880806KU880902KU880903KU880859C. rubribracteatum (De Wild) Kativu C. somaliense BakerOBjorå 657Zambia C: ChipataKU880808KU880090KU880094C. sparsiflorum (2)WAGWieringa et al. 6452Gabon, Haut-Ogooué, close to AkiéniKU880813n/aKU880867C. subpetiolatum (Baker) Kativu C. subpetiolatum (2)OHoell & Nordal 15 ETHTentman 206 A. Bjornstad 2804Zambia S: S of Zimba, C. subpetiolatum (2)EU000044KU880867 KU880861C. tetraphyllum Baker (1)ETHEnsermu & Lemessa 3503Ethiopia, Shewa: 3 km W of AddisKU880815KU880908 n/aC. tetraphyllum (2)ETHNordal 1030Ethiopia, Shewa: 3 km W of AddisKU880815KU880910KU880869C. viridescens Engl.ONordal ABjorå 5012Tanzania T2: Moshi-Arusha Rd.EU000012EU000045EU128981	c. penumum (2)	0			110000000	120000900	120000000
C. pseudocaule Tesfaye & NordalETHTesfaye 1731Monachongwe farmC. pterocarpum Nordal & ThulinONordal et al. 2288Ethiopia, Bale: Sof OmarKU880805KU880901KU880857C. pubiflorum BakerONordal 4561Zambia N: E of Mununga BridgeKU880806KU880902KU880805KU880904KU880805C. rubribracteatum (De Wild) KativuOBjorå 657Zambia N: E of Mununga BridgeKU880807KU880904KU880806KU880904KU880805C. sparsiflorum Baker (1)WAGWieringa et al. 5921Ethiopia, Sidamo, Dollo areaKU880807KU880905KU880965KU880905KU880965KU880965KU880965KU880965KU880965KU880865KU880965KU880865KU880965KU880865KU880865KU880865KU880865KU880866KU880866KU880866KU880866KU880866KU880866KU880866KU880866KU880866KU880866KU880866KU880965KU88086	C. polvstachvs Baker	0	Hoell & Nordal 7		EU000006	EU000039	KU880856
C. pseudocaule Tesfaye & NordalETHTesfaye 1731Ethiopia, Wellega, 15 km E of AsosaKU880805KU880901KU880857C. pterocarpum Nordal & Thulin C. pubiflorum BakerONordal et al. 2288Ethiopia, Bale: Sof Omar Zambia N: E of Mununga BridgeKU880806KU880903KU880903KU880859C. rubribracteatum (De Wild) Kativu C. somaliense BakerOBjorå 657Zambia N: E of Mununga BridgeKU880808KU880904KU880805C. sparsiflorum Baker (1)WAGWieringa et al. 5921Ethiopia, Sidamo, Dollo area Gabon, Haut-Ogooué, close to AkiéniKU880813n/aKU880865C. subpetiolatum (Baker) Kativu (2)OHoell & Nordal 15 ETHFTH Herrmann 206 Sio3Zambia S: S of Zimba, Ethiopia, Giam: AssosaEU000009EU000042KU880867C. subpetiolatum (2)ETHHoell & Nordal 15 ETHEthiopia, Gojam: Assosa Sio3EU000011EU000043KU880867C. tetraphyllum Baker (1)ETHEnsermu & Lemessa 3503Sio3 AbebaEthiopia, Shewa: 3 km W of AddisKU880815KU880909KU880908 n/aC. viridescens Engl.ONordal 1030FinchaEthiopia, Shewa: betw. Gedo and FinchaKU880816KU880910KU880870							
C. pterocarpum Nordal & Thulin C. pubiflorum Baker C. sparsiflorum (2)ONordal et al. 2288 Nordal 4561Asosa Ethiopia, Bale: Sof Omar Zambia C: Chipata Ethiopia, Sidamo, Dollo area Ethiopia, Sidamo, Dollo area Cameroon, Littoral Province, Bekob camp Gabon, Haut-Ogooué, close to AkiéniKU880807KU880903KU880903 KU880859 KU880903 KU880859C. sparsiflorum (2)WAGWieringa et al. 6452Sof Omar Ambia C: Chipata Ethiopia, Sidamo, Dollo area Gabon, Haut-Ogooué, close to AkiéniKU880807KU880905 KU880864C. sparsiflorum (2)WAGWieringa et al. 6452Gabon, Haut-Ogooué, close to AkiéniKU880813n/aKU880865C. subpetiolatum (Baker) Kativu (1) C. subpetiolatum (2)OHoell & Nordal 15 ETH Herrmann 206 A. Bjørnstad 2804Teita Dist, 51 km NWEU000011EU000044KU880867 KU880908 n/aC. tetraphyllum Baker (1)ETHEnsermu & Lemessa 3503Sio3 AbebaSime area Ethiopia, Shewa: 3 km W of AddisKU880815KU880910KU880809C. viridescens Engl.ONordal & Bjorå 5012Tanzania T2: Moshi-Arusha Rd.EU000012EU000045EU128981	C. pseudocaule Tesfaye & Nordal	ETH	Tesfaye 1731		KU880805	KU880901	KU880857
C. pubiforum BakerONordal 4561Zambia N: E of Mununga BridgeKU880807KU880903KU880903KU880859C. rubribracteatum (De Wild) KativuOBjorå 657Zambia C: ChipataKU880808KU880904KU880904KU880904KU880904KU880904KU880905KU880905KU880905KU880904KU880905KU880966C. sparsiflorum (2)WAGWieringa et al. 6452Gabon, Haut-Ogooué, close to AkiéniKU880910KU880867EU000011EU000014KU880867KU880867KU880908n/aKU880867KU880908n/aKU880908n/aKU880867C. subpetiolatum (2)ETHHoell & Nordal 15 Herrmann 206A. Bjørnstad 2804Kenya K7: Teita Dist, 51 km NWEU000010EU000010EU000014KU880869of VoiC. tetraphyllum (2)ETHNordal 1030Ethiopia, Shewa: 3 km W of AddisKU880816KU880910KU880870C. viridescens Engl.ONordal & Bjorå 5012Tanzania T2: Moshi-Arusha Rd. <td>1 5</td> <td></td> <td>2</td> <td></td> <td></td> <td></td> <td></td>	1 5		2				
C. rubribracteatum (De Wild) Kativu C. somaliense Baker C. sparsiflorum Baker (1)O ETH WAGBjorå 657 Haugen 1763 Wieringa et al. 5921Zambia C: Chipata Lethopia, Sidamo, Dollo area Cameroon, Littoral Province, Bekob camp Gabon, Haut-Ogooué, close to AkiéniKU880808 KU880905 KU880905 KU880905 KU880866 KU880866C. sparsiflorum (2)WAGWieringa et al. 6452 Hoell & Nordal 2Gabon, Haut-Ogooué, close to AkiéniKU880813 Akiénin/aKU880866 KU880866C. subpetiolatum (Baker) Kativu C. subpetiolatum (2)OHoell & Nordal 15 ETH Herrmann 206 A. Bjørnstad 2804Tambia S: S of Zimba, Herrmann 206 A. Bjørnstad 2804EU000009EU000042 EU000042 KU880867 Ku880867 Ku880868C. tetraphyllum Baker (1)ETH Ensermu & Lemessa 3503ETH Ensermu & Lemessa 3503Ethiopia, Shewa: 3 km W of Addis Ethiopia, Shewa: 3 km W of Addis KU880815KU880910 KU880868C. viridescens Engl.ONordal 1030Ethiopia, Shewa: 3 tetw. Gedo and FinchaKU880816 EU000012EU000045 EU128981	C. pterocarpum Nordal & Thulin	0	Nordal et al. 2288	Ethiopia, Bale: Sof Omar	KU880806	KU880902	KU880858
C. somaliense BakerETHHaugen 1763Ethiopia, Sidamo, Dollo areaKU880809KU880905KU880964C. sparsiflorum (2)WAGWieringa et al. 5921Ethiopia, Sidamo, Dollo areaKU880812n/aKU880864C. sparsiflorum (2)WAGWieringa et al. 6452Gabon, Haut-Ogooué, close to AkiéniKU880813n/aKU880865C. sphachelatum (Baker) Kativu (1)OHoell & Nordal 2Zambia S: S of Zimba, Herrmann 206EU000009EU000044KU880867C. subpetiolatum (2)OHoell & Nordal 15 Herrmann 206Hoell & Nordal 15 Herrmann 206Zambia B: Road to Mouyo Ethiopia, Gojam: AssosaEU000011EU000044KU880867C. tetraphyllum Baker (1)ETHEnsermu & Lemessa 3503Ethiopia, Shewa: 3 km W of AddisKU880815KU880909KU880869C. viridescens Engl.ONordal 1030Ethiopia, Shewa: betw. Gedo and FinchaKU880910KU880870 FinchaKU880816KU880910KU880870				Zambia N: E of Mununga Bridge			
C. sparsiflorum Baker (1)WAGWieringa et al. 5921Cameroon, Littoral Province, Bekob campKU880812n/aKU880864C. sparsiflorum (2)WAGWieringa et al. 6452Gabon, Haut-Ogooué, close to AkiéniKU880813n/aKU880865C. sphachelatum (Baker) KativuOHoell & Nordal 2Zambia S: S of Zimba, Monachongwe farmEU000009EU000042KU880866C. subpetiolatum (Baker) Kativu (1) C. subpetiolatum (2)OHoell & Nordal 15 Herrmann 206Zambia B: Road to Mouyo Ethiopia, Gojam: AssosaEU000011EU000044KU880867 KU88098 n/aC. tetraphyllum Baker (1)ETHEnsermu & Lemessa 3503Ethiopia, Shewa: 3 km W of AddisKU880815KU880909KU880869 AbebaC. viridescens Engl.ONordal & Bjorå 5012Tanzania T2: Moshi-Arusha Rd.EU000012EU000045EU128981							
C. sparsiflorum (2)WAGWieringa et al. 6452Bekob camp Gabon, Haut-Ogooué, close to AkiéniKU880813n/aKU880865C. sphachelatum (Baker) KativuOHoell & Nordal 2Zambia S: S of Zimba, Monachongwe farmEU000009EU000042KU880866C. subpetiolatum (Baker) Kativu (1) C. subpetiolatum (2)OHoell & Nordal 15 Herrmann 206 A. Bjørnstad 2804Zambia B: Road to Mouyo Ethiopia, Gojam: Assosa Kenya K7: Teita Dist, 51 km NWEU000011EU000044KU880867 KU880908 n/aC. tetraphyllum Baker (1)ETHEnsermu & Lemessa 3503Stop AbebaStop Ethiopia, Shewa: 3 km W of AddisKU880815KU880909KU880869 KU880909C. viridescens Engl.ONordal & Bjorå 5012Tanzania T2: Moshi-Arusha Rd.EU000012EU000045EU128981							
C. sparsiflorum (2)WAGWieringa et al. 6452Gabon, Haut-Ogooué, close to AkiéniKU880813n/aKU880865C. sphachelatum (Baker) Kativu (1)OHoell & Nordal 2Zambia S: S of Zimba, Monachongwe farmEU000009EU000042KU880866C. subpetiolatum (Baker) Kativu (1)OHoell & Nordal 15Zambia B: Road to MouyoEU000011EU000044KU880867C. subpetiolatum (2)OA. Bjørnstad 2804Kenya K7: Teita Dist, 51 km NWEU000010EU000043KU880868C. suffruticosum BakerOA. Bjørnstad 2804KoriaStuber 2000010EU000010EU000043KU880868C. tetraphyllum Baker (1)ETHEnsermu & Lemessa 3503StoalAbebaKU880815KU880909KU880869C. tetraphyllum (2)ETHNordal 1030Ethiopia, Shewa: betw. Gedo and FinchaKU880816KU880910KU880870C. viridescens Engl.ONordal & Bjorå 5012Tanzania T2: Moshi-Arusha Rd.EU000012EU000045EU128981	C. sparsiflorum Baker (1)	WAG	Wieringa et al. 5921		KU880812	n/a	KU880864
AkiéniC. sphachelatum (Baker) KativuOHoell & Nordal 2AkiéniC. subpetiolatum (Baker) Kativu (1)OHoell & Nordal 15Zambia S: S of Zimba, Monachongwe farmEU000011EU000044 KU880866C. subpetiolatum (2)OHoell & Nordal 15Herrmann 206Ethiopia, Gojam: AssosaEU000010EU000044 KU880867C. suffruticosum BakerOA. Bjørnstad 2804KoiSoiEU000010EU000043 KU880868C. tetraphyllum Baker (1)ETHEnsermu & LemessaStoiSoiEthiopia, Shewa: 3 km W of AddisKU880815KU880909 KU880869C. tetraphyllum (2)ETHNordal 1030Ethiopia, Shewa: betw. Gedo and FinchaKU880816KU880910 KU880870C. viridescens Engl.ONordal & Bjorå 5012Tanzania T2: Moshi-Arusha Rd.EU000012EU000045EU128981	\hat{C} (2)	WAG	Winnings of al (452		VI 1000012		VI 1000075
C. sphachelatum (Baker) KativuOHoell & Nordal 2Zambia S: S of Zimba, Monachongwe farmEU000009EU000042KU880866C. subpetiolatum (Baker) Kativu (1) C. subpetiolatum (2)OHoell & Nordal 15 Herrmann 206 A. Bjørnstad 2804Zambia B: Road to Mouyo Ethiopia, Gojam: Assosa Kenya K7: Teita Dist, 51 km NWEU000011EU000044KU880867 KU880814C. suffruticosum BakerOA. Bjørnstad 2804Kenya K7: Teita Dist, 51 km NWEU000010EU000043KU880868 KU880868C. tetraphyllum Baker (1)ETHEnsermu & Lemessa 3503Ethiopia, Shewa: 3 km W of AddisKU880815KU880909KU880869C. tetraphyllum (2)ETHNordal 1030Ethiopia, Shewa: betw. Gedo and FinchaKU880816KU880910KU880870C. viridescens Engl.ONordal & Bjørå 5012Tanzania T2: Moshi-Arusha Rd.EU000012EU000045EU128981	C. sparsiflorum (2)	WAG	Wieringa <i>et al.</i> 6452		KU880813	n/a	KU880865
C. subpetiolatum (Baker) Kativu (1) C. subpetiolatum (2) C. suffruticosum BakerOHoell & Nordal 15 Herrmann 206 A. Bjørnstad 2804Monachongwe farm Zambia B: Road to Mouyo Ethiopia, Gojam: Assosa Ku880814EU000011 EU000010EU000044 KU880867 KU880908 n/a EU000010C. tetraphyllum Baker (1)ETHEnsermu & Lemessa 3503Ensermu & Lemessa AbebaStora Ethiopia, Shewa: 3 km W of AddisKU880815KU880909 KU880869 AbebaC. tetraphyllum (2)ETHNordal 1030Ethiopia, Shewa: betw. Gedo and FinchaKU880816KU880910 KU880870 FinchaC. viridescens Engl.ONordal & Bjorå 5012Tanzania T2: Moshi-Arusha Rd.EU000012EU000045EU128981	C and a shalation (Dolvor) Vation	0	Healt & Nordal 2		E11000000	EL1000042	VI1000066
C. subpetiolatum (Baker) Kativu (1) C. subpetiolatum (2)O ETHHoell & Nordal 15 Herrmann 206 A. Bjørnstad 2804Zambia B: Road to Mouyo Ethiopia, Gojam: Assosa Ku880814EU000011 KU880908 n/a EU000010EU000044 KU880867 KU880908 n/aC. suffruticosum Baker (1)ETHEnsermu & Lemessa 3503Ensermu & Lemessa AbebaStimpia, Shewa: 3 km W of AddisKU880815KU880909 KU880869 KU880909 KU880869C. tetraphyllum (2)ETHNordal 1030Ethiopia, Shewa: betw. Gedo and FinchaKU880816KU880910 KU880870 FinchaC. viridescens Engl.ONordal & Bjorå 5012Tanzania T2: Moshi-Arusha Rd.EU000012EU000045EU128981	C. sphachelalum (Baker) Kalivu	0	Hoell & Nordal 2		EU000009	EU000042	KU880800
C. subpetiolatum (2)ETHHerrmann 206Ethiopia, Gojam: AssosaKU880814KU880908 n/aC. suffruticosum BakerOA. Bjørnstad 2804Ethiopia, Gojam: AssosaKU880814KU880908 n/aC. tetraphyllum Baker (1)ETHEnsermu & LemessaEthiopia, Shewa: 3 km W of AddisKU880815KU880909 KU880869C. tetraphyllum (2)ETHNordal 1030Ethiopia, Shewa: betw. Gedo and FinchaKU880816KU880910 KU880870C. viridescens Engl.ONordal & Bjorå 5012Tanzania T2: Moshi-Arusha Rd.EU000012EU000045EU128981	C submotiolatum (Palear) Katiym (1)	0	Hoall & Nordal 15		EU000011	EU000044	VI 1000067
C. suffruticosum BakerOA. Bjørnstad 2804Kenya K7: Teita Dist, 51 km NWEU000010EU000043 KU880868C. tetraphyllum Baker (1)ETHEnsermu & Lemessa 3503Ethiopia, Shewa: 3 km W of AddisKU880909 KU880869C. tetraphyllum (2)ETHNordal 1030Ethiopia, Shewa: betw. Gedo and FinchaKU880910 KU880870C. viridescens Engl.ONordal & Bjorå 5012Tanzania T2: Moshi-Arusha Rd.EU000012EU000045							
C. tetraphyllum Baker (1)ETHEnsermu & Lemessa 3503of Voi Ethiopia, Shewa: 3 km W of Addis KU880815KU880909 KU880869 AbebaC. tetraphyllum (2)ETHNordal 1030Ethiopia, Shewa: betw. Gedo and FinchaKU880910 KU880870 FinchaC. viridescens Engl.ONordal & Bjorå 5012Tanzania T2: Moshi-Arusha Rd.EU000012EU000045 EU128981							
C. tetraphyllum Baker (1)ETHEnsermu & LemessaEthiopia, Shewa: 3 km W of AddisKU880815KU880909 KU8808069C. tetraphyllum (2)ETHNordal 1030Ethiopia, Shewa: betw. Gedo and FinchaKU880816KU880910 KU880870C. viridescens Engl.ONordal & Bjorå 5012Tanzania T2: Moshi-Arusha Rd.EU000012EU000045EU128981	c. suffrancosam Duker	0	11. Djornouu 2004	5	2000010	2000045	
3503AbebaC. tetraphyllum (2)ETHNordal 1030Ethiopia, Shewa: betw. Gedo and FinchaC. viridescens Engl.ONordal & Bjorå 5012Tanzania T2: Moshi-Arusha Rd.EU000012EU000045EU128981	<i>C. tetraphyllum</i> Baker (1)	ETH	Ensermu & Lemessa		KU880815	KU880909	KU880869
C. tetraphyllum (2)ETHNordal 1030Ethiopia, Shewa: betw. Gedo and FinchaKU880816KU880910KU880870C. viridescens Engl.ONordal & Bjorå 5012Tanzania T2: Moshi-Arusha Rd.EU000012EU000045EU128981	c. w. aphynam Barel (1)	2111		1			
<i>C. viridescens</i> Engl. O Nordal & Bjorå 5012 Tanzania T2: Moshi-Arusha Rd. EU000012 EU000045 EU128981	C. tetraphyllum (2)	ETH			KU880816	KU880910	KU880870
C. viridescens Engl. O Nordal & Bjorå 5012 Tanzania T2: Moshi-Arusha Rd. EU000012 EU000045 EU128981				1			
e s	C. viridescens Engl.	0	Nordal & Bjorå 5012		EU000012	EU000045	EU128981
	e	ETH			KU880817	KU880911	KU880871

Alignment and phylogeny reconstructions

Sequences from 69 accessions were manually aligned using BioEdit 7.0.9.0 (Hall 1999) and insertions/deletions (indels) were coded as present/absent and added to the matrices as additional, unordered characters using the program SeqState (Müller 2005) following the simple indel coding of Simmons & Ochoterena (2000). The data were analysed using maximum parsimony and Bayesian inference phylogenetic methods. Maximum parsimony analyses were performed using NONA (Goloboff 1999) in combination with WinClada v. 1.0 (Nixon 1999-2002) applying the heuristic search option with 2000 replicates and maxtrees set to 10 000, and otherwise default settings. Parsimony jack-knifing was undertaken with 1000 replicates and otherwise default setting. To check for gene tree incongruence, we compared by eye the strict- and jack-knife consensus phylogenetic trees of the three genetic regions separately. For the Bayesian phylogenetic analyses, MrBayes 3.1.2 (Huelsenbeck & Ronquist 2001; Ronquist & Huelsenbeck 2003) was used with prior models of nucleotide substitution set according to the output of MrModeltest (Nylander 2004). Posterior probabilities were determined by running one cold and three heated chains for 4 million generations in parallel mode, saving trees every 1000th generation. The analyses were performed twice to check their convergence for the same topology. For the Markov Chain to have converged, the average standard deviation of split frequencies (ASDSF) should fall below 0.01 when comparing two independent runs. We discarded as burn-in 25 % of the sampled trees,

or the generations prior to the point where the ASDSF fell below 0.01 if passing the 25 % limit. We summarized the remaining trees as a 50 % majority rule consensus topology with Bayesian posterior probabilities (PP) of at least 0.9 and parsimony jack-knife (JK) support of at least 50 %. The preliminary parsimony consensus trees, from separate analyses of the three genetic regions, showed that only the plastid regions were congruent, although resolved to different extents and in different parts of the trees. Therefore, we established two datasets for the final analyses: (1) ITS1 with 69 accessions; and, (2) plastid DNA (pDNA) with 64 accessions. The Lifeportal server, University of Oslo, Norway (http://www.lifeportal.uio.no/root) was used for the model testing and Bayesian analyses.

Morphometry and scanning electron microscopy

We scored relevant morphological characters on 47 specimens of *Chlorophytum* sp. (= "shade form" of *C. gallabatense*), *C. gallabatense*, and *C. comosum* s.l., all deposited in ETH, K and/or O. Seed surfaces (testa ornamentation) of 17 specimens were investigated and photographed by use of a scanning electron microscope (SEM; Hitachi High Technologies and FE-PC-SEM software) after sputter coating with gold palladium.

Results

Alignments and phylogenetic analyses

The lengths in base pairs of the aligned genetic regions were: ITS1 317; *rps*16 855; and, *trn*L-F 268. The following numbers of indels were coded: ITS1 72; *rps*16 61; and, *trn*L-F 28. The estimated best fit models of nucleotide substitution were: GTR+G for ITS1 and *rps*16; and, HKY+G for *trn*L-F. Jackknife consensus trees with and without simple indel-coding were congruent. As the former had an overall higher resolution and branch support, all results presented herein are based on the indel-coded analyses.

TABLE 2. Morphological traits score for 47 specimens of *Chlorophytum mamillatum* (= "shade form" of *C. gallabatense*), *C. gallabatense* and *C. comosum* s.l. (see Table 1). The quantitative measures are given by range/mean.

				1		U	5 0		
N=	No of	Peduncle	Rhachis	Pedicel	Ratio above/	Pedicel	Flower	Capsule	Root tubers on
	branches	erect/lax	scabrid	length (mm)	below joint	papillose	colour	papillose	lateral branches
4	4-7/5	lax	+	5-7/5.7	0.4-0.6/0.5	+	white	+	-
10	2-12/5.1	erect	+	3-6/4.4	0.2-0.4/0.3	+	green	slight	+
20	1-4/1.6	lax	- (+)	4-14/8.9	0.2-0.5/0.4	- (+)	white	-	-
13	1-2/1.1	lax	+ (-)	4-12/7.2	0.2-0.5/0.4	- (+)	white	-	-
	4 10 20	4 4-7/5 10 2-12/5.1	branches erect/lax 4 4–7/5 lax 10 2–12/5.1 erect 20 1–4/1.6 lax	branches erect/lax scabrid 4 4–7/5 lax + 10 2–12/5.1 erect + 20 1–4/1.6 lax – (+)	brancheserect/laxscabridlength (mm)4 $4-7/5$ lax+ $5-7/5.7$ 10 $2-12/5.1$ erect+ $3-6/4.4$ 20 $1-4/1.6$ lax- (+) $4-14/8.9$	branches erect/lax scabrid length (mm) below joint 4 4-7/5 lax + 5-7/5.7 0.4-0.6/0.5 10 2-12/5.1 erect + 3-6/4.4 0.2-0.4/0.3 20 1-4/1.6 lax - (+) 4-14/8.9 0.2-0.5/0.4	brancheserect/laxscabridlength (mm)below jointpapillose4 $4-7/5$ lax+ $5-7/5.7$ $0.4-0.6/0.5$ +10 $2-12/5.1$ erect+ $3-6/4.4$ $0.2-0.4/0.3$ +20 $1-4/1.6$ lax- (+) $4-14/8.9$ $0.2-0.5/0.4$ - (+)	brancheserect/laxscabridlength (mm)below jointpapillosecolour4 $4-7/5$ lax+ $5-7/5.7$ $0.4-0.6/0.5$ +white10 $2-12/5.1$ erect+ $3-6/4.4$ $0.2-0.4/0.3$ +green20 $1-4/1.6$ lax- (+) $4-14/8.9$ $0.2-0.5/0.4$ - (+)white	brancheserect/laxscabridlength (mm)below jointpapillosecolourpapillose4 $4-7/5$ lax+ $5-7/5.7$ $0.4-0.6/0.5$ +white+10 $2-12/5.1$ erect+ $3-6/4.4$ $0.2-0.4/0.3$ +greenslight20 $1-4/1.6$ lax- (+) $4-14/8.9$ $0.2-0.5/0.4$ - (+)white-

Tree statistics from the maximum parsimony analyses of the two datasets were: (1) ITS1 - 32 most parsimonious trees (MPTs) of length 814 and with rescaled consistency index (RC) = 0.37 and homoplasy index (HI) = 0.50; and, (2) pDNA - 444 MPTs of length 2268 and with RC = 0.6 and HI = 0.28. In the Bayesian analysis of the ITS1 and pDNA datasets, the standard deviation of split frequencies (ASDSF) had fallen to 0.005877 and 0.009714 respectively, at termination, and the first 1000 generations (25 %) were discarded as burn-in.

The plastid regions separately rendered congruent topologies (not shown). Also the parsimony vs. the Bayesian analyses of all datasets were congruent, but resolved to different extents (not shown). The ITS1 vs. pDNA topologies were not congruent (Fig. 3a, b; clades discussed in the following are indicated with corresponding capital letters). One accession, *C. zavattarii* (Cufodontis 1939: 308) Nordal (1993: 65), included a high number of autapomorphic characters in the ITS1 alignment and attained incongruent positions in the ITS1 (clade E) vs. pDNA trees (clade F). Also two accessions of *C. geophilum* Peter *ex* PoelInitz (1943: 127) (Fig. 1G) attained incongruent positions (clade J vs. clade H). Apart from these incongruent patterns, the ITS1 and pDNA topologies supported by JK of at least 50 % or PP of at least 0.9 were congruent, but resolved to different extents and in different parts of the trees (Fig. 3a, b). The genus *Chlorophytum* is monophyletic with low support in the plastid tree (Fig. 3b) and unresolved with respect to *Chlorophytum* in the ITS tree (Fig. 3a). *Anthericum* is paraphyletic in the plastid tree (Fig. 3b) and unresolved with respect to *Chlorophytum* in the ITS tree (Fig. 3a). Monophyly was supported for most species with multiple accessions included, except for a few, where rather a geographic pattern among accessions was evident (e.g. *C. affine* and *C. comosum*). The two accessions of *C. affine* var. *curviscapum* constitute a highly supported subclade (ITS; Posterior probabilities (PP) 1/Jackknife branch support (JK) 100, pDNA; PP 1/ JK 99) with *C. humifusum* Cufodontis (1939: 311) as its closest sister. *Chlorophytum affine* var. *affine* together with *C. publiflorum* and *C. polystachys* forms a sister clade (PP 0.9) to the


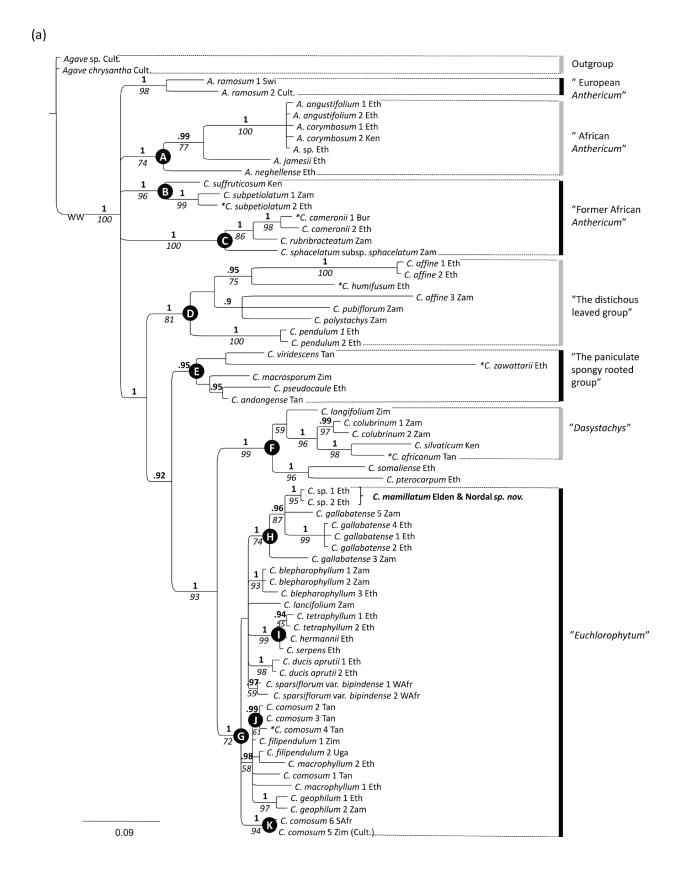


FIGURE 2. Photographs of studied Anthericum and Chlorophytum taxa. A. Anthericum ramosum, B. Anthericum neghellense, C. Chlorophytum subpetiolatum, D. Chlorophytum affine var. affine, E. Chlorophytum pseudocaule, F. Chlorophytum somaliense, G. Chlorophytum geophilum, H. Chlorophytum gallabatense, I. Chlorophytum ducis-aprutii. Photographs: Charlotte S. Bjorå (A), Inger Nordal (B, H, I), Gry S. Hoell (C, D, G), Tesfaye Awas (E), Mike Gilbert (F), Sebsebe Demissew (H).

C. affine var. *curviscapum* clade. *Chlorophytum comosum* is not monophyletic. The two accessions from southern Africa constitute clade K, with support 1 (PP) and 94 (JK) in the ITS analysis and support 0.97 (PP) and 71 (JK) in the pDNA analysis. Within clade J, the Tanzanian accessions of *C. comosum* are found. In the pDNA tree, they form a clade (PP 0.97/JK 88), while in the ITS tree, three accessions form a clade (PP 0.99) and one accession is unresolved.



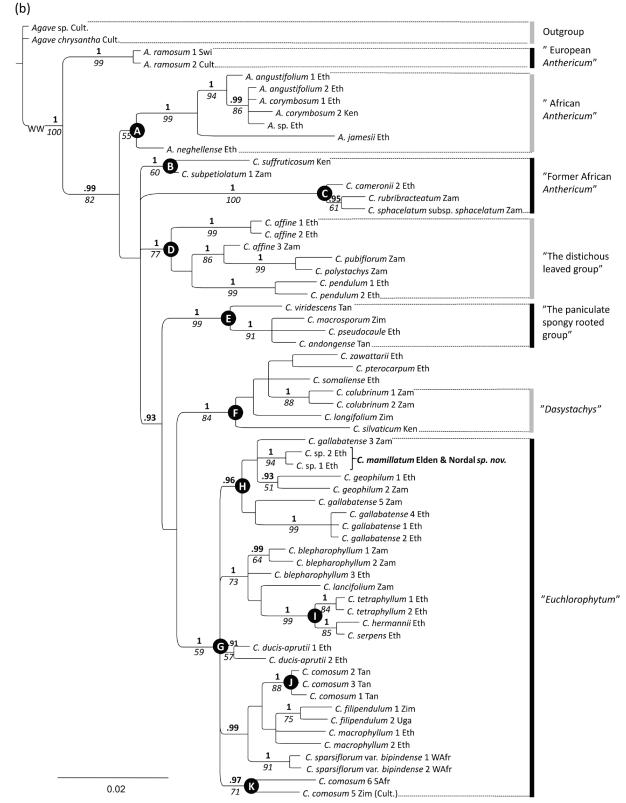


FIGURE. 3. The 50 % majority rule consensus phylograms for members of *Anthericum* and *Chlorophytum* from Bayesian analyses of (a) the ITS1 matrix with 69 accessions and 389 characters (incl. 72 coded indels), and (b) the concatenated matrix of two plastid (*rps*16 and *trnL*-F) DNA regions, 64 accessions and 1230 characters (incl. 89 coded indels). The Bayesian posterior probability values (PP) of at least 0.9 are reported in bold above branches, whereas maximum parsimony jack-knife support (JK) of at least 50 % are reported in italics below branches. Multiple accessions of the same species are numbered according to Table 1. "Morphological" groups (following Bjorå 2008) are indicated with bars to the right. Abbreviations: *A. = Anthericum*, Bur = Burundi, *C. = Chlorophytum*, Cam = Cameroon, Cult. = Cultivated, Eth = Ethiopia, Gab = Gabon, Ken = Kenya, SAfr = South Africa, Swi = Switzerland, Tan = Tanzania, WAfr = West Africa, Uga = Uganda, Zam = Zambia, Zim = Zimbabwe. The clades discussed in the text are marked with capital letters. The zigzag branch in each tree represents a manual shortening of long branches to reduce the size of a broad figure. Accessions only present in the ITS1 tree are indicated with an asterisk.

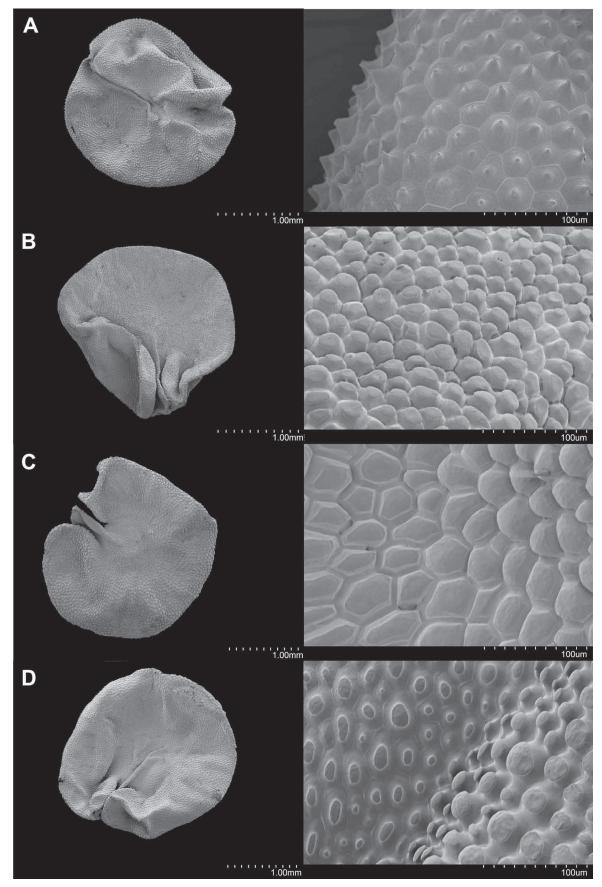


FIGURE. 4. Scanning electron micrographs of testa surface ornamentation in members of *Chlorophytum*. A. *Chlorophytum mamillatum* (= "shade form" of *C. gallabatense*), from Ethiopia, *Elden et al. 9* (O), B. *Chlorophytum comosum* from Malawi, *Brummitt & Banda 9846* (K), C. *Chlorophytum comosum* sensu FTEA from Uganda, *Lye 5536* (O). D. *Chlorophytum gallabatense* from Ethiopia, *Nordal et al. 2225* (O).

Morphometry and scanning electron microscopy

The putative undescribed taxon, *Chlorophytum* sp. (="shade form" of *C. gallabatense*), shares morphological traits both with *C. gallabatense* and *C. comosum* s.l. (Table 2). It differs from *C. gallabatense* by its lax, prostrate inflorescence (the latter having stout, erect peduncles and ballistic seed dispersal), by the pedicel joint being in a more or less middle position (not above the middle), the white (not green) flowers, and by having the root tubers along the main axes of the roots (not on lateral branches). *Chlorophytum* sp. differs from *C. comosum* by having branched inflorescences, slightly papillose capsules and lacking pseudovivipary.

Seeds of *Chlorophytum* sp., *C. comosum* and *C. gallabatense* are relatively flat (Fig. 4A–D), although with some irregular folding mainly around the area of the micropyle/hilum. The seeds of *Chlorophytum* sp. appear to display slightly more folding than the others. The outline in surface view of the testa cells are rounded to slightly angular for all studied specimens. The periclinal epidermal cell walls are somewhat raised and rounded for all but *Chlorophytum* sp., which has periclinal walls that are conical and outdrawn to a distinct papilla.

Discussion

Phylogeny and speciation

Reciprocal monophyly of the two genera *Anthericum* and *Chlorophytum* is not supported by our molecular data (Fig. 3a, b), corroborating previous findings with less data (Hoell 2005; Bjorå 2008; Elden 2010). Thus, even after the transfer of *C. neghellense* (Fig. 1B) to *Anthericum*, the generic delimitation is not satisfactory and will have to be studied further in a broader geographic and taxonomic context.

Clade A (Fig. 3a, b) comprises the African species of the genus *Anthericum* that are near-endemic to the Horn of Africa. Only *A. corymbosum* Baker (1877: 71) extends south to northernmost Tanzania. *Anthericum angustifolium* Hochstetter (1850: 332), *A. corymbosum* and *Anthericum* sp. constitute a clade with high support (ITS PP 1/JK 100; pDNA PP 1/JK 94). The two former are morphologically distinct: *A. angustifolium* has a completely reduced peduncle and rachis and long-pedicellate flowers in a pseudo-umbel and *A. corymbosum* has a well-developed peduncle and flowers in a racemose inflorescence. The former appears to be better adapted to heavy grazing by keeping flowers and fruits close to the ground. The two species show a vicariant distribution pattern in Ethiopia: *A. angustifolium* widely distributed in the central, northern and south-western Ethiopian highlands (Tigray, Gonder, Welo, Shewa and Gamo Gofa floristic regions; Fig. 2B) and in Eritrea; *A. corymbosum* distributed in the southern and eastern parts at somewhat lower elevations (Harerge, Bale and Sidamo floristic regions; Fig. 1B). *Anthericum* sp. from the Bale floristic region has only one flower per plant on a long pedicel, and might represent a depauperate *A. angustifolium*. However, more material is needed to conclude on this.

The strongly supported sister to the *A. angustifolium/A. corymbosum* clade (ITS PP 0.99/JK 77; pDNA PP 1/JK 99) is *A. jamesii* Baker (1898: 490), distributed in the arid triangle between SE Ethiopia, NE Kenya and SW Somalia. *Anthericum neghellense,* a narrow endemic in southern Ethiopia, is in turn sister to all the other African *Anthericum* species. Given the distribution of the taxa in clade A, speciation within the African *Anthericum* has probably taken place in the Horn of Africa. Taxa in clades B and C (Fig. 3a, b) were earlier referred to the genus *Anthericum* sensu Obermeyer (1969), defined by capsules with horizontal ridges and irregularly folded seeds. These taxa were, however, transferred to the genus *Chlorophytum* by Kativu & Nordal (1993). In our gene trees, these taxa do not constitute a monophyletic group, but as the two clades are part of a larger unsupported polytomy, monophyly cannot be ruled out. A sister relation between clades B and C does not gain much support from morphology, but both clades differs significantly from Clade A. Taxa of clade A have simple inflorescence nodes and no pedicel joint, whereas taxa of clade C have complex inflorescence nodes and pedicel joints (as the remaining clades D–G).

The E. African endemic *C. suffruticosum* Baker (1878: 326) (one of the very few woody species in the genus) and the widespread polymorphic *C. subpetiolatum* (Baker 1876: 302) Kativu (1993: 64) (Fig. 1C) are supported as sister species by both molecular datasets (Fig. 3a, b: clade B). Support for monophyly of different accessions of *C. subpetiolatum* across geographic distance (Ethiopia to Zambia; Fig. 3a) suggest this is a good species (ITS PP 1/JK 99).

The species of clade C, which receives strong support in both trees (Fig. 3a, b; PP 1/JK 100) are characterized by flowers with a zygomorphic androecium and pinkish coloration. In this clade, *C. cameronii* (Baker 1876: 314) Kativu (1993: 62) is the only Ethiopian representative, the clade otherwise comprising several species, distributed to the south and west of the Horn of Africa (Bjorå 2008). *Chlorophytum cameronii* is rare in Ethiopia, only found in lowlands close

to the Sudanian border (Wellega and Illubabor floristic regions), suggesting it might have entered the Ethiopian flora from the south or west.

Several highly supported clades correspond well with the morphological groups introduced by Bjorå (2008) (Fig. 3a, b: clades D–G). The species comprising the strongly supported clade D (Fig. 3a, b) are characterised by a distichous leaf arrangement, a trait otherwise only found in clade C. Clade D divides into three subclades. Monophyly of *C. affine* is not supported by our molecular analyses; as the two varieties, var. *affine* and var. *curviscapum*, occur in different subclades. The two accessions of Ethiopian var. *curviscapum* represent a sister group to *C. humifusum* (ITS only; Fig. 3a), whereas *C. affine* var. *affine* (Fig. 1D) comes out in another subclade as sister to *C. pubiflorum* Baker (1876: 329) and *C. polystachys* Baker (1878: 326), all from Zambia. *Chlorophytum affine* var. *affine* is delimited from *C. affine* var. *curviscapum* by broader leaves (11–22 mm vs. up to 9 mm) and by an erect, not basically curved peduncle. Material of *C. affine* from the Horn of Africa was earlier referred to *C. tordense*, which was sunk into *C. affine* var. *curviscapum* in FTEA by Nordal *et al.* (1997). Our results show that *C. affine* var. *curviscapum* is not conspecific with *C. affine*, and the name *C. tordense* should accordingly be re-instated (since when recognised at species level, *C. tordense* has priority to *Anthericum curviscapum*, the basionym of var. *curviscapum*). The third subclade consists of two Ethiopian accessions of the morphologically distinct *C. pendulum* Nordal & Thulin (1993: 273).

Chlorophytum tordense and *C. humifusum* grow in disturbed, open and grazed areas and have developed prostrate inflorescences, a putative strategy to avoid grazing on flowers and fruits. *Chlorophytum pendulum*, on the other hand, with erect scapes and large hanging, pyramidal-shaped capsules, grows in more densely vegetated areas, without very heavy grazing. *Chlorophytum humifusum* and *C. pendulum* are near-endemics extending their distribution to southern Ethiopia and northern Kenya. The distribution of *C. tordense* outside Ethiopia is difficult to assess as its relation to *C. affine* var. *curviscapum* is not clear.

Clade E is strongly supported by all our molecular data (Fig. 3a, b), but only when *C. zavattarii* is excluded from the ITS analysis (not shown). This clade is also morphologically well-defined; all members have paniculate inflorescences and spongy roots without tubers. They are all relatively tall plants. Morphologically, *C. zavattarii* clearly belongs to clade E, and in the nuclear tree (Fig. 3a), it is sister to *C. viridescens* in the same clade. However, in the plastid tree (Fig. 3b), *C. zavattarii* is sister to *C. pterocarpum* Nordal & Thulin (1993: 274) (in clade F), which does not belong to the paniculate spongy-rooted group. *Chlorophytum zavattarii* and *C. pterocarpum* occur in the same area and habitat, while *C. viridescens* Engler (1895: 140) grows further south in tropical East Africa. Thus, the molecular similarity of *C. zavattarii* to *C. pterocarpum* in the plastid tree might be a result of hybridization and chloroplast capture. The recently described *C. pseudocaule* (Fig. 1D, Tesfaye & Nordal 2007) was, based on morphology, hypothesized to belong to "the paniculate spongy-rooted group". This is corroborated by our molecular data (Fig. 3a, b). This species is a narrow endemic from a seasonally wet meadow in the Wellega floristic region, close to the Sudanian border. The other species in clade E occur further south and particularly in the Zambesian vegetation region (sensu White 1983). The presence of two endemic species in clade E, namely *C. zavattarii* and *C. pseudocaule*, suggests that speciation may have taken place in the Horn of Africa.

Clade F is strongly supported by all molecular data (Fig. 3a, b), but only when C. zavattarii is excluded from the plastid tree (not shown). Morphologically, species within clade F share the traits of having one-flowered nodes (except C. longifolium Schweinfurth (1867: 294), which has multi-flowered nodes), triquetrous capsules, and completely flat seeds, densely stacked in the flat compartments of the fruit. Those species formerly referred to a separate genus, Dasystachys Baker (1898: 490) (see indication in Fig. 3a, b), form a poorly supported subclade within clade F in the nuclear tree (Fig. 3a) but receive no support from the plastid data (Fig. 3b). Dasystachys, which was sunk into Chlorophytum by Marais & Reilly (1978), is characterized by having bell-shaped, closed flowers in a spicate inflorescence. Only two of the previous Dasystachys taxa, C. longifolium and C. africanum (Baker 1875: 160) Engler (1893a: 470) var. silvaticum (Dammer 1912: 365) Meerts (2012: 385) (treated as C. silvaticum in FEE and FTEA, see Meerts & Bjorå 2012), occur in Ethiopia, although none of them are very common. Chlorophytum longifolium is found in northwest Ethiopia, close to the Sudanian border (Tigray and Gonder floristic regions), from where the species originally was described. It is otherwise widely distributed in the Sudano-Zambezian region (sensu White 1983) south to Botswana and Namibia. Chlorophytum africanum var. silvaticum is only recorded from the southernmost part of Ethiopia (the Sidamo floristic region), but is otherwise widely distributed south to Zimbabwe and Mozambique. Given their current distributions, we suspect that these two species have originated further south and reached Ethiopia from the west or south. Unfortunately, no Ethiopian material could be obtained for the present study

The "non-*Dasystachys*" members of clade F (*C. somaliense* Baker, in Baker & Engler 1893: 469 and *C. pterocarpum*) do not display bell-shaped, closed flowers. *Chlorophytum somaliense* (Fig. 1F), widespread on the Horn of Africa (including Kenya), is a large plant, with a general appearance resembling the *Dasystachys* taxa. It has,

however, conspicuous flowers with reflexed tepals and an exerted, zygomorphic androecium and clear herkogamy. We hypothesize that, in the course of evolution, this difference might have been pollinator driven. *Chlorophytum pterocarpum*, a narrow endemic in Ethiopia (the Sof Omar area in the Bale floristic region), is a small plant with small, inconspicuous, open flowers. It appears to be a dwarfed sister to *C. somaliense*, adapted to arid conditions. *Chlorophytum pterocarpum* is possibly autogamous as insect attractants appear to be lacking. It seems likely that species divergence among the "non-*Dasystachys*" members of clade F have taken place in Ethiopia.

Clade G is supported by all molecular data (ITS PP 1/JK 72; pDNA PP 1/JK 59) and corresponds to what has been referred to as "*Euchlorophytum*" (Bjorå 2008). This group is defined by having a basic chromosome number of x = 7, contrasting the other *Chlorophytum* species with x = 8. Representatives of the genus *Chlorophytum* outside the *Euchlorophytum* clade are, with few exceptions, found in savanna grassland, bushland and woodland. The members of the *Euchlorophytum* clade seem to have adapted to more shady forest environments, including riverine forests.

Clade H, which might be denoted the C. gallabatense complex, is supported by the ITS data (Fig. 3a, PP 1/JK 74) but receives less support by pDNA (Fig. 3b, PP 0.96). In the pDNA tree (Fig. 3b), clade H also includes C. geophilum (in clade J of the ITS tree; Fig. 3a). Also without C. geophilum, the C. gallabatense clade, distributed from Ethiopia west to Senegal and south to Zimbabwe, is rather heterogeneous molecularly, and two subclades are evident: (1) two Ethiopian accessions of Chlorophytum sp., and (2) three Ethiopian accessions of C. gallabatense. The two Zambian accessions of C. gallabatense do not group with the Ethiopian accessions (Fig. 3a, b). Representatives of the C. gallabatense clade created, as mentioned, problems when writing up the FEE (Nordal 1997). It was questioned in the flora whether specimens, here referred to Chlorophytum sp., represents shade forms of C. gallabatense, or whether they represented forms of the southern African C. comosum complex. Our molecular data suggest that Chlorophytum sp. belongs in the C. gallabatense complex. Yet, the two accessions of Chlorophytum sp. group with high molecular support (ITS PP 1/JK 95; pDNA PP 1/JK 94), suggesting it represents a distinct evolutionary lineage that also gains support from the morphological investigations; Chlorophytum sp. is distinct from C. gallabatense in several independent morphological traits (Table 2). The morphology of the inflorescence indicates that mechanism of seed dispersal differs between the two: Chlorophytum sp. releases the seeds on the ground at some distance from the mother plant due to the fairly long and lax inflorescence, whereas C. gallabatense, with its stiff erect peduncle, displays all traits of a typical ballist. In addition, the two species differ in the morphology of the seed testa. Chlorophytum sp. should be recognised at the level of species and is described below as C. mamillatum Elden & Nordal (due to the small nipple-like projections of the testa cells; Fig 4A). This action renders the species C. gallabatense paraphyletic in the molecular trees (Fig. 3a, b: clade H). Moreover, the molecular results indicate that the species C. gallabatense is heterogeneous and that Zambian specimens represent one or more distinct evolutionary lineages that may deserve the rank of species. The C. gallabatense complex should be investigated further with a broader geographic sampling.

As mentioned above, the plastid versus nuclear trees are ambiguous when it comes to the phylogenetic placement of *C. geophilum* (Fig. 3a, b: clades J and H, respectively). *Chlorophytum geophilum* is only found within the Illubabor and Gonder floristic regions in the extreme west of Ethiopia, but is otherwise widely distributed in savanna areas in Africa, west to Burkina Faso, and south to Malawi and Zambia. The grouping of Zambian and Ethiopian accessions indicates monophyly of the species, but further investigations are needed to confirm this and also its relations within the "*Euchlorophytum*" clade.

Monophyly is supported also for the heterogeneous *C. blepharophyllum* complex (cf. Bjorå 2008), but only in the ITS tree (Fig. 3a, PP 1/JK 93). In Ethiopia, *C. blepharophyllum* (Fig. 2B) is found in the western parts of Tigray, Gojam, Wellega and Illubabor floristic regions. Otherwise, *C. blepharophyllum* is widespread in tropical Africa, from Ethiopia west to Senegal, through Central and East Africa, south to Angola, Zimbabwe, and Mozambique. Taxon delimitation in the *C. blepharophyllum* complex should be investigated further with a broader taxonomic and geographic sampling.

Clade I, a well-supported subclade of clade G (PP 1/JK 99), comprises three Ethiopian species, the near-endemic *C. tetraphyllum* Baker (1876: 328) and the narrow endemics, *C. herrmannii* and *C. serpens* (Fig. 3a, b). This clade is characterized by plants with more or less prostrate leaves and inflorescences, which might have evolved as a strategy to avoid grazing. *Chlorophytum tetraphyllum* was originally described from Yemen by the younger Linnaeus, but has its main distribution in the Ethiopian highlands. Sebsebe & Nordal (2010) proposed that *C. tetraphyllum* should be transferred to *Anthericum*. The morphological basis for the proposed transfer was that *C. tetraphyllum* apparently lacks pedicel articulation (Nordal 1997). However, the peduncle and rachis are otherwise so reduced that the diagnostic character of complex nodes or not is difficult to evaluate. The new combination, *Anthericum tetraphyllum* (Linnaeus fil. 1782: 200) Nordal & Sebsebe (2010: 133), was proposed. The name was, however, not validly published, as an exact reference to the basionym *Scilla tetraphylla* Linnaeus fil. (1782: 200) was not included. Our results clearly show that the taxon belongs in *Chlorophytum*.

Chlorophytum herrmannii and *C. serpens* are only known from a few populations in the far west of Ethiopia close to the Sudanian border (Wellega and Gojam floristic region). In this clade, speciation appears to have taken place locally in W Ethiopia.

The two accessions of the Ethiopian endemic *C. ducis-aprutii* Chiovenda (1929: 370) (Fig. 1I) constitute a well-supported subclade within clade G (Fig. 3a, b; ITS PP 1/JK 98; pDNA PP 0.91/JK 57). Agegnehu *et al.* (2012) documented that the chromosome number of this species is 2n = 30, and as such represents x = 15 within the otherwise homogenously x = 7 "*Euchlorophytum*" clade. The most probable interpretation is that the species is an allopolyploid between an x = 7 and an x = 8 taxon. Based on morphology, we suspect that *C. macrophyllum* Ascherson (1867: 294), widespread in Ethiopia, might be the putative x = 7 parent. When it comes to the putative x = 8 parent, the size of the plant (60–200 cm high), the spongy roots without tubers, the bracteate peduncle and the branched inflorescence might indicate a member of "the paniculate spongy rooted group" (cf. Fig. 3a, b: clade E). Nordal *et al.* (1990) published the chromosome number 2n = 32 for *C. ducis-aprutii*. However, the preparation was not optimal and the result could, in hindsight, be interpreted both as n = 15 or n = 16. The hypothesized allopolyploid origin of *C. ducis-aprutii* might be further illuminated by various molecular approaches. In FEE, a somewhat deviating form of *C. ducis-aprutii* was recorded from Eritrea. The taxonomic belonging of this form needs further investigation.

Our molecular results clearly show that *C. comosum*, as circumscribed in FTEA (Nordal *et al.*1997), is highly heterogeneous (Fig. 3a, b; subclade J and K). The species was described from South Africa by Thunberg already in 1794, and the name is accordingly attached to the plants of clade K. This means that the East African *C. comosum* in clade J, and probably also the Ethiopian plants (unfortunately, material not available for molecular analyses), should be referred to a different species. Genetic diversity in relation to geographic distance should be further analysed in *C. comosum*.

The two species *C. macrophyllum* and *C. filipendulum* Baker (1878b: 260) have often been confused in herbaria and literature (e.g., Nordal *et al.* 1997). *Chlorophytum macrophyllum* is described from the Tigray floristic region in Ethiopia and is otherwise widely distributed in tropical Africa from Ethiopia west to Sierra Leone and south to Mozambique, growing in dense woodland and transitional vegetation woodland/forest within Sudano-Zambezian vegetation (White 1983). *Chlorophytum filipendulum* is a typical Guineo-Congolean (sensu White 1983) rain forest species; in Ethiopia only found in the south-west (Kefa floristic region). Morphologically the two species differ in flower traits. *Chlorophytum macrophyllum* has large showy flowers (tepals 9–15 mm long) and anthers longer than the filaments. Due to low resolution, our molecular results do not clarify the relation. The delimitation within this complex needs further attention.

Biogeographical aspects

The near-endemic species of *Anthericum* and *Chlorophytum* in Ethiopia fall mainly within two areas (Fig. 2B). The first of these evolutionary hotspots is found in the lowland south and east of Bale Mountains, i.e. the Sidamo and Bale floristic regions, (some also extending into adjacent parts of Kenya and Somalia) and includes the following six species: *A. neghellense, C. bifolium, C. humifusum, C. pendulum, C. pterocarpum*, and *C. zavattarii*. This putative centre of endemism was already recognized by Nordal *et al.* (2001). The following three species occur within the same area, but extend further east to the Harerge floristic region: *A. jamesii, C. ducis-aprutii* and *Chlorophytum* sp. (i.e. *C. mamillatum*; described below). Speciation in this southern to eastern group of endemics has taken place in several clades, indicating that the relative high number of endemics in the area is not due to radiation in one particular clade, but is spread across the two genera. The areas, where the above mentioned endemic species are distributed, are characterised ecologically by bimodal rainfall with the first peak between September and November and the second between March and May. The vegetation is dominated by *Acacia-Commiphora* woodland and bushland. The *Acacia-Commiphora* woodland is divided into two subtypes. The areas where the endemic *Anthericum* and *Chlorophytum* species occur belong to the subtype *Acacia-Commiphora* woodland and bushland proper ("ACB" of Friis *et al.* 2010), characterized by drought-resistant trees and shrubs.

The second evolutionary hotspot is found in the lowland of Gojam and Wellega, close to the Sudanian border, and includes the following endemic species: *C. herrmannii, C. pseudocaule* and *C. serpens.* This centre of endemism was also recognized by Sebsebe *et al.* (2005). Speciation seems to have taken place in both clades E and I (Fig. 3a, b). The region is characterised by unimodal rainfall between May and September. The vegetation is dominated by *Combretum-Terminalia* woodland and wooded grassland (Friis *et al.* 2010). This vegetation type is characterized by small to moderate- sized trees with fairly large deciduous leaves and a well developed tall grass stratum. The grass stratum burns during the dry season and the vegetation in general is adapted to fire.

The two remaining near-endemics, *A. angustifolium* (clade A) and *C. tetraphyllum* (clade I), have a fairly wide distribution in the Ethiopian highland and often grow in heavily grazed, even over-grazed, areas. The area with the highest density of endemics is, as mentioned, the lowland surrounding the Bale Mountains. During the Quaternary climatic fluctuations, plants might have found rather stable niches by moving up and down the mountain according to changes in particular rainfall.

When it comes to the western center of endemicity, Sebsebe *et al.* (2005) suggested that the complex topography and the relatively reliable orographic rain on the western Ethiopian escarpment, together with the hinterland of deep river valleys, provided small refugia during the periods of adverse climatic conditions. This may have secured niches where species could survive unfavourable periods. The best conditions for such niches are likely to have been in the most topographically and geologically complex areas in the lower reaches and at the mouth of the biggest river system in western Ethiopia, the gorges of the Blue Nile River and its tributaries.

Taxonomic conclusion

In addition to understand the phylogenetic sister group relations of the Ethiopian endemic species of *Chlorophytum*, as discussed above, an aim of the paper was to sort out the variation pattern in the *C. gallabatense* complex, and particularly to establish the taxonomic status of the so-called "shade form". Based on both molecular and morphological evidence, this form, herein mostly referred to as *Chlorophytum* sp., deserves taxonomic recognition at the level of species and is formally described below.

Chlorophytum mamillatum Elden & Nordal, sp. nov. (Fig. 5)

Species nova C. gallabatensi affinis, sed eo differt tuberibus secus axem radicis non in ramis lateralibus dispositis; inflorescentiis laxis prostratis; floribus albis non viridibus; testis periclinalibus cellularum mamillatis.

A species related to *C. gallabatense*, differing by having root tubers along the root axis, rather than on lateral branches; lax, prostrate inflorescences, not stiffly erect; white flowers, not greenish; and nipple-like projections on the periclinal seed cell walls.

Type:—ETHIOPIA. Bale floristic region: 10 km N of Dolo Menna (Masslo) on the road to Goba, 6°25' N 39°44'E, 1500 m of elevation, 25 October 1984, *I. Friis, M.G. Gilbert & K. Vollesen 3459* (holotype ETH!; isotype K!).

Perennial with short rhizome, roots ca. 2 mm in diameter, with distal tubers, $20-40 \times 5-10$ mm. Leaves rosulate, strapshaped, $150-600 \times 15-30$ mm, glabrous with narrow hyaline margin. Inflorescence paniculiform, length (including peduncle) 250-500 mm with 2–7 branches. Bract supporting branches up to 12 mm long, usually shorter; bracts supporting flower nodes up to 3 mm long, with dark brown margin. Number of flowers per node 1-3(4). Pedicel length 3-5(-7) mm, with a joint disposed from the middle to upper part, slightly papillose below the joint (at least in fresh material). Flowers star-shaped, white with greenish apex; tepals free, lanceolate, $4-5 \times 1.5-2$ mm; filaments filiform, 2-3 mm long, slightly papillose, white; anthers 1-2 mm long, yellow; style 4-5 mm long, bent with a minute stigma. Capsule triangular in cross section, papillose, ca. 4×6 mm; seeds 3 or 4 per locule, diameter 2 mm, flat and irregularly folded, periclinal walls of epidermal cells conical and outdrawn to a distinct papilla (Fig. 4).

Distribution: —The Bale and Harerge floristic regions, Ethiopia (Fig. 2B).

Additional specimen examined: —ETHIOPIA. Bale floristic region: 10 km N of Dolo Menna (Masslo) on the road to Goba, 06°25' N, 39°44' E, 1500 m elevation, 25 October 1984, *I. Friis, M.G. Gilbert & K. Vollesen 3459* (ETH, K); Harenna Forest, 14 km on Dello Mena–Goba road, 06°27' N, 39°44' E, 1560 m elevation, 11 June 1986, *M. Tadesse 4671* (ETH); Dello Awraja in Harenna forest, ca. 2.2 km from turn-off from Shisha River, ca. 20 km on Dello Mena–Goba road, 06°29' N, 39°452' E, 1530 m elevation, 13 August 1986, *M. Tadesse 5291* (ETH); Harenna Forest near Yadot River, 1625 m elevation, 2 May 1990, *L. Nogatu* and *M. Tadesse 9076* (ETH); Welmel River, Fenkel Kebale, 06°26.576' N, 39°39.153' E, ca. 1500 m elevation, 15 December 2007, *M. Elden, I. Nordal, T. Awas & S. Demissew 9* (ETH, O). Harerge floristic region: near Graua 9°08' N 41°55' E, 1750–1900 m elevation, 9 August 1975, *M.G. Gilbert 4019* (K); Harar–Jijiga road, 13 km, 1550 m elevation, 17 August 1975, *M.G. Gilbert & M. Thulin 41* (K); Uadendeo Plateau, 36 km ESE of Harar on the road to Jijiga, 9°04' N, 42°23' E, 1520 m elevation, 17 August 1972, *W. Burger 2074* (K); East of Gara Gora, 9°00' N, 42°18' E, 1220–1340 m elevation, 28 July 1963, *W. Burger 3050* (K).

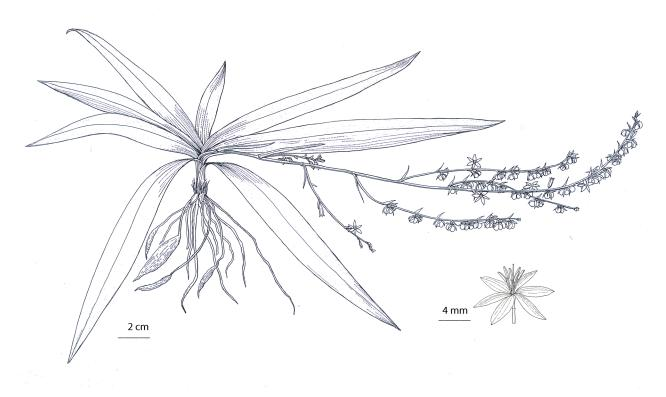


FIGURE 5. Chlorophytum mamillatum based on Gilbert & Tulin 41 (K). A. Habit. B. Detail of flower. Artist: Svetlana Voronkova.

Acknowledgements

We thank the curators in BRLU, ETH, K and WAG for the loan of material, in particular Prof. P. Meerts and Dr. J. Wieringa for providing samples collected in silica gel. We also thank Lisbeth Birgitte Thorbek and Cecilie Mathiesen for assistance with molecular analyses, Melinka Butenko for assistance with scanning electron microscopy and Svetlana Voronkova for the line drawing. We thank the editor and two anonymous reviewers who improved the quality of this paper.

References

- Agegnehu Waasse, Kifle, D. & Sebsebe, D. (2012) *Some Ethiopian species of* Chlorophytum *and* Anthericum, *karyotype analysis*. Lap Flambert Academic Publishing, Saarbrücken, pp. 1–79.
- Angiosperm Phylogeny Group [APG III] (2009) An update of the Angiosperm Phylogeny Group classification for the orders and families of the flowering plants: APG III. *Botanical Journal of the Linnean Society* 161: 105–121. http://dx.doi.org/10.1111/j.1095-8339.2009.00996.x

Ascherson, P.F.A. (1867) Chlorophytum macrophyllum. In: Schweinfurth, G. (Ed.) Beitrag zür Flora Etiopiens. G. Reimer. Berlin, 307 pp.

Baker, J.G. (1875) The botany of the Speke and Grant expedition. Monocotylidones petaloideae. *Transactions of the Linnean Society of London* 29: 151–163.

http://dx.doi.org/10.1111/j.1096-3642.1875.tb00234.x

Baker, J.G. (1876) Revision of the genera and species Anthericeae and Eriospermeae. *Journal of the Linnean Society, Botany* 15: 253–363.

http://dx.doi.org/10.1111/j.1095-8339.1876.tb00247.x

Baker, J.G. (1877) Descriptive notes on a few of Hildebrandt's East African Plants. *Journal of Botany, British and Foreign* 15: 65–77. Baker, J.G. (1878a) Decriptions of new and little known Liliaceae. *Journal of Botany, British and Foreign* 16: 321–326.

Baker, 5.C. (1676a) Deciptions of new and intre known Emacede. Journal of Bolany, Bruss and Foreign 10. 521–520.

Transactions of the Linnean Society of London, Botany 1: 245–273. http://dx.doi.org/10.1111/j.1095-8339.1878.tb00040.x

Baker, J.G. & Engler, A. (1893) Liliaceae africanae In: Engler, A. Botanische Jahrbücher für Systematik, Pflanzengeschichte und Pflanzengeographie 15: 467–479.

Baker, J.G. (1898) Anthericum. Flora of Tropical Africa 7(3): 477–493.

- Bjorå, C.S. (2008) Phylogeny, speciation and biogeography—a study of *Crinum* and *Chlorophytum*. PhD thesis, Faculty of Mathematics and Natural Sciences, University of Oslo, 229 pp.
- Chiovenda, E. (1916) *Resultati scientifici della missione Stefanini-Paoli nella Somalia Italiana*. Appendice: Le raccolte di Mangano, Scassellati, Mazzocchi e Provenzale in Somalia. 241, Firenze: Tipografia Galletti e Cocci.
- Chiovenda, E. (1929) *Le collezioni botaniche di S.A.R. il Duca degli Abruzzi alla sorgente dell'Uebi Scebeli*. Nuovo Giornale Botanico Italiano; e Bollettino della Societa Botanica Italiano, Firenze, 371 pp.
- Cufodontis, G. (1939). Liliaceae. Missione Biologica nel paese dei Borana. 4: 306-324.
- Dammer, C.L.U. (1905) Beiträge zur Flora von Afrika. *Botanische Jahrbücher für Systematik, Pflanzengeschichte und Pflanzengeographie* 38: 62–66.
- Dammer, C.L.U. (1912) Liliaceae africanae. Botanische Jahrbücher für Systematik, Pflanzengeschichte und Pflanzengeographie 48: 360–366.
- Elden, M. (2010) Studies in the genera *Anthericum* and *Chlorophytum* with emphasis on Ethiopian taxa. Master's thesis, Faculty of Mathematics and Natural Sciences, University of Oslo, 60 pp.
- Engler, H.G.A. (1893a) Chlorophytum africanum. in Baker & Engler. Liliaceae africanae. Botanische Jahrbücher für Systematik, Pflanzengeschichte und Pflanzengeographie 15: 467–479.
- Engler, H.G.A. (1893b) Chlorophytum somaliense. in Baker & Engler. Liliaceae africanae. Botanische Jahrbücher für Systematik, Pflanzengeschichte und Pflanzengeographie 15: 467–479.
- Engler, H.G.A. (1895) Fam. Liliaceae, Die Pflanzenwelt Ost-Afrikas und der Nachbargebiete. Teil C. Verlag G. Reimer, Berlin, 141 pp.

Friis, I., Sebsebe Demissew & van Breugel, P. (2010). A new potential vegetation map of Ethiopia. Biologiske Skrifter 58: 1-307.

- Goloboff, P. (1999) NONA (ver. 1.9). Software published by the author, San Miguel de Tucumán, Argentina. Available from: http://www. cladistics.com (accessed 1 February 2017)
- Hall, T.A. (1999) BioEdit: a user-friendly biological sequence alignment editor and analysis program for Windows 95/98/NT. *Nucleic Acids Symposium Series* 41: 95–98.
- Hanid, M.A. (1974) The identity of *Chlorophytum affine* (Liliaceae) and its range of variation in Africa. *Kew Bulletin* 29: 585–591. http://dx.doi.org/10.2307/4108001
- Hochstetter, C.F.F. (1850) Anthericum angustifolium. In: Richard, A. (Ed.) Tentamen florae abyssinicae. Vol 2. A. Bertrand, Paris. 518 pp.
- Hoell, G. (2005) *The genera Anthericum and Chlorophytum (Anthericaceae), evolution and delimitation.* Cand. Scient. thesis, Faculty of Mathematics and Natural Sciences, University of Oslo, 73 pp.
- Huelsenbeck, J.P. & Ronquist, F. (2001) MRBAYES: Bayesian inference of phylogenetic trees. *Bioinformatics* 17: 754–755. http://dx.doi.org/10.1093/bioinformatics/17.8.754
- Jacques, H.A. (1862) Notes sur des plantes nouvelles, rares ou peu connues. *Journal de la Société Imperiale et Centrale d'Horticulture* 8: 343–345.
- Kativu, S. (1993) New combinations of African species in the genus *Chlorophytum* (Anthericaceae). *Nordic Journal of Botany* 13: 59– 65.

http://dx.doi.org/10.1111/j.1756-1051.1993.tb00016.x

Kativu, S. & Nordal, I. (1993) New combinations of African species in the genus Chlorophytum (Anthericaceae). Nordic Journal of Botany 13: 59–65.

http://dx.doi.org/10.1111/j.1756-1051.1993.tb00016.x

Kativu, S., Hoell, G., Bjorå, C.S. & Nordal, I. (2008) Anthericaceae. *In:* Timberlake, J.R. & Martins, E.S. (Eds.) *Flora Zambesiaca* 13: 34–89.

Ker Gawler, J.B. (1807) Chlorophytum inornatum. Curtis's Botanical Magazine 27: t. 1071. http://dx.doi.org/10.5962/bhl.title.669

Linnaeus, C. (1753) Species Plantarum, vol 1. Laurentius Salvius, Stockholm, 560 pp.

- Linnaeus fil., C. (1782) Supplementum Plantarum Systematis Vegetabilium Editionis Decimae Tertiae, Generum Plantarum Editiones Sextae, et Specierum Plantarum Editionis Secundae. Editum a Carolo a Linné. Brunsvigae. 468 pp. http://dx.doi.org/10.5962/bhl.title.555
- Marais, W. & Reilly, J. (1978) *Chlorophytum* and its related genera (Liliaceae). *Kew Bulletin* 32: 653–663. http://dx.doi.org/10.2307/4109671

- Meerts, P. & Bjorå, C.S. (2012) Synopsis of the genus *Chlorophytum* (Asparagaceae) in Central Africa (Democratic Republic of the Congo, Rwanda, Burundi). *Plant Ecology and Evolution* 145: 373–409. http://dx.doi.org/10.5091/plecevo.2012.668
- Meerts, P. & Bjorå, C.S. (2012) Synopsis of the genus *Chlorophytum* (Asparagaceae) in Central Africa (Democratic Republic of the Congo, Rwanda, Burundi). *Plant Ecology and Evolution* 145: 373–409. http://dx.doi.org/10.5091/plecevo.2012.668
- Müller, K. (2005) SeqState-primer design and sequence statistics for phylogenetic DNA data sets. *Applied Bioinformatics* 4: 65–69. http://dx.doi.org/10.2165/00822942-200504010-00008
- Nixon, K.C. (1999–2002) WINCLADA (Beta), v. 0.9.9 Software published by the author, Ithaca, NY. Available from: http://www. cladistics.com (accessed 1 February 2017)
- Nordal, I. & Kativu, S. (1993) New combinations of African species in the genus *Chlorophytum* (Anthericaceae). *Nordic Journal of Botany* 13: 59–65

http://dx.doi.org/10.1111/j.1756-1051.1993.tb00016.x

- Nordal, I. (1997) Anthericaceae. *In:* Edwards, S., Sebsebe Demissew & Hedberg, I. (Eds.) *Flora of Ethiopia and Eritrea* 7: 90–105. Addis Ababa and Uppsala.
- Nordal, I., Eriksen, T.E. & Fosby, M. (1990) Studies on the generic delimitation of Anthericaceae. *Mitteilungen aus dem Institut für Allgemeine Botanik Hamburg* 23b: 535–559.
- Nordal, I. & Thulin, M. (1993) Synopsis of *Anthericum* and *Chlorophytum* in the Horn of Africa, including the description of nine new species. *Nordic Journal of Botany* 13: 257–280.

http://dx.doi.org/10.1111/j.1756-1051.1993.tb00047.x

- Nordal, I., Kativu, S. & Poulsen, A.D. (1997) Anthericaceae. In: Polhill, R.M. (Ed.) Flora of Tropical East Africa. A.A. Balkema, Rotterdam.
- Nordal, I., Sebsebe, D. & Stabbetorp, O.E. (2001) Endemism in groups of Ethiopian geophytes ("Liliiflorae"). *Biologiske Skrifter* 54: 247–258.
- Nordal, I. & Sebsebe, D. (2005) Diversity and endemism of the western Ethiopian escarpment: a preliminary comparison with other areas of Africa. *In:* Friis, I. & Balslev, H. (Eds.) Plant diversity and complexity patterns: local, regional and global dimensions. *Biologiske Skrifter* 55: 315–330.
- Nordal, I. & Sebsebe, D. (2010) Aloes and other Lilies of Ethiopia and Eritrea (2nd ed.). Shama Books, Addis Ababa, Ethiopia, 351 pp.
- Nylander, J.A.A. (2004) *MrModeltest v2*. Program distributed by the author, 2nd ed. Uppsala: Evolutionary Biology Centre, Uppsala University.
- Obermeyer, A.A. (1969) A revision of the South African species of *Anthericum, Chlorophytum* and *Trachyandra. Bothalia* 7: 669–767. http://dx.doi.org/10.4102/abc.v7i4.1679
- Oxelman, B., Lidén, M. & Berglund, D. (1997) Chloroplast *rps*-16 intron phylogeny of the tribe Sileneae (Caryophyllaceae). *Plant Systematic and Evolution* 206: 393–410.

http://dx.doi.org/10.1007/BF00987959

- Poellnitz, K.v. (1943) Zur Kenntnis der Gatung Chlorophytum Ker. Berichte der Deutschen Botanischen Gesellschaft 61: 126–131
- Poellnitz, K.v. (1942) Die Anthericum-Arten Deutch-Ost-Afrika. Repertorium Specierum Novarum Regni Vegetabilis. Centralblatt für Sammlung und Veroffentlichung von Einzeldiagnosen neuer Pflanzen 51: 113–139.
- Richard, A. (1850) Tentamen florae abyssinicae. Vol 2. A. Bertrand, Paris, 518 pp
- Ronquist, F. & Huelsenbeck, J.P. (2003) MrBayes 3: Bayesian phylogenetic inference under mixed models. *Bioinformatics* 19: 1572– 1574.

http://dx.doi.org/10.1093/bioinformatics/btg180

Schweinfurth, G. (1867) Beitrag zür Flora Aethiopiens. G. Reimer. Berlin, 311 pp.

Schweinfurth, G. (1876) Revision of the genera and species Anthericeae and Eriospermeae. *Journal of the Linnean Society, Botany* 15: 253–363.

http://dx.doi.org/10.1111/j.1095-8339.1876.tb00247.x

Sebsebe, D., Nordal, I., Herrmann, C., Friis, I., Tesfaye, A. & Stabbetorp, O.E. (2005) Diversity and endemism of the western Ethiopian escarpment: a preliminary comparison with other areas of Africa. *In:* Friis, I. & Balslev, H. (Eds.) Plant diversity and complexity patterns: local, regional and global dimensions. *Biologiske Skrifter* 55: 315–330.

Sebsebe, D. & Nordal, I. (2010) Aloes and other Lilies of Etiopia and Eritrea (2nd ed.). Shama Books, Addis Ababa, 351 pp.

- Simmons, M.P. & Ochoterena, H. (2000) Gaps as characters in sequence-based phylogenetic analyses. *Systematic Biology* 49: 369–381. http://dx.doi.org/10.1093/sysbio/49.2.369
- Taberlet, P., Gielly, L. & Bouvet, J. (1991) Universal primers for amplification of three non-coding regions of chloroplast DNA. *Plant Molecular Biology* 17: 1105–1109.

http://dx.doi.org/10.1007/BF00037152

- Tesfaye Awas & Nordal, I. (2007) Beninshangul Gumuz region in Ethiopia: A center of endemicity for *Chlorophytum*—with the description of *C. pseudocaule* sp. nov. (Anthericaceae). *Kew Bulletin* 62: 129–132.
- Thulin, M. (1995) *Flora of Somalia*, vol. 4. Royal Botanic Gardens, Kew, 298 pp.
- Thunberg, C.P. (1794) *Prodromus Plantarum Capensis*. Edman, Uppsala, 87 pp. http://dx.doi.org/10.5962/bhl.title.84
- White, F. (1983) The vegetation of Africa. A descriptive memoir to accompany the UNESCO/AETFAT/UNSO vegetation map of Africa. *Natural Resources Research* 20: 1–356. [UNESCO, Paris]
- White, T.J., Bruns, T., Lee, S. & Taylor, J. (1990) Amplification and direct sequencing of fungal ribosomal RNA genes for phylogenetics. *In:* Innis M.A., Gelfand, D.H., Shinsky, J.J. & White, T.J. (Eds.) *PCR Protocols: A Guide to Methods and Applifications*. Academic Press, San Diego, pp 315–322.